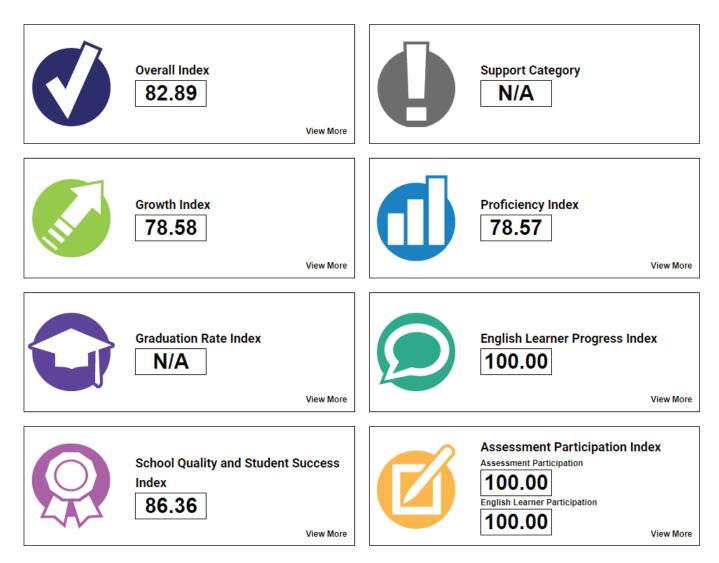
CONTRACT PERFORMANCE REPORT 2018-2019



MICHIGAN SCHOOL INDEX

In 2016-2017 Michigan introduced the Michigan School Index System as a new accountability system under the Every Student Succeeds Act (ESSA) of 2015. Schools receive an overall index value ranging from 0-100, based on six key areas: student assessment data, graduation rates, attendance rates, completing advanced coursework, postsecondary enrollment, and staffing ratios.

Below are the Academy's actual index scores for 2019, along with the overall school index:



For more information on Michigan's school accountability system and the School Index System, please visit: https://www.mischooldata.org/SchoolIndex2/Location.aspx



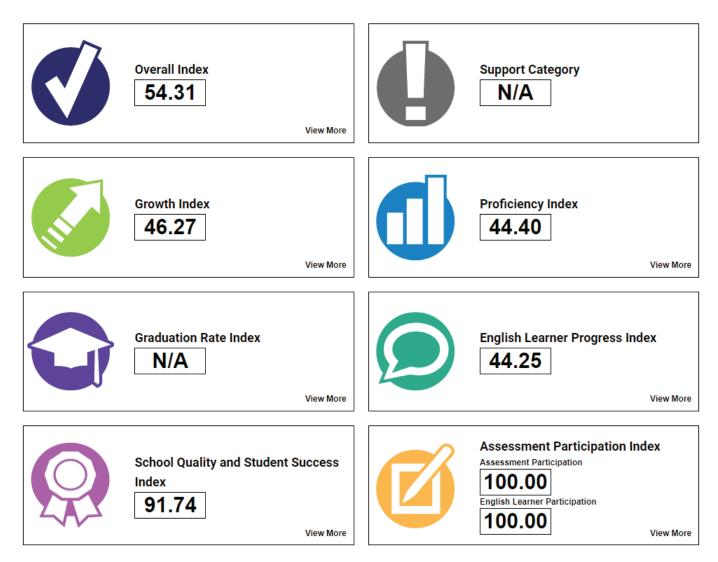
CONTRACT PERFORMANCE REPORT 2018-2019



MICHIGAN SCHOOL INDEX

In 2016-2017 Michigan introduced the Michigan School Index System as a new accountability system under the Every Student Succeeds Act (ESSA) of 2015. Schools receive an overall index value ranging from 0-100, based on six key areas: student assessment data, graduation rates, attendance rates, completing advanced coursework, postsecondary enrollment, and staffing ratios.

Below are the Academy's actual index scores for 2019, along with the overall school index:



For more information on Michigan's school accountability system and the School Index System, please visit: https://www.mischooldata.org/SchoolIndex2/Location.aspx

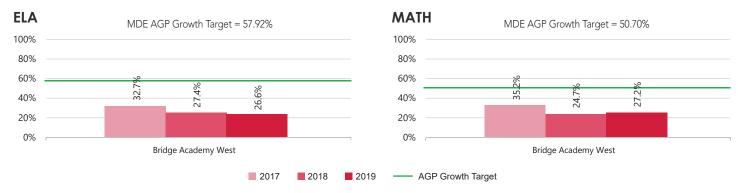


Bridge Academy

2018-2019 Contract Performance Report UPDATE

MDE School Growth Index 2019

Percent of all students in grades 4-8 & 11 who met their Adequate Growth Percentile (AGP)



The Academy's School Growth Index in ELA and math has been updated for 2019 (above). Please refer to these scores, in addition to the other assessment data presented in the 2018-2019 Contract Performance Report, for a holistic view of the Academy's performance.

School	Value	MDE Index Value 2019 Overall Index of all Ferris charter schools
Muskegon Montessori Academy for Environmental Change Huron Academy - Elementary Bridge Academy East Hope of Detroit Academy - Elementary Creative Technologies Academy Huron Academy - Elementary/Middle School New Bedford Academy Michigan Connections Academy	95.32 92.19 82.89 76.28 75.44 70.16 67.17 65.46	The Academy's overall Index Value has also been updated for 2019. Presented to the left is the Academy's Overall Index Value, in comparison to all Ferris authorized academies.
Marshall Academy Battle Creek Montessori Academy Bridge Academy West Northridge Academy Hope Academy of West Michigan	63.07 57.53 54.31 49.72 44.00	
Voyageur College Prep Hope of Detroit Academy - Middle/High Conner Creek Academy East - Elementary Voyageur Academy	44.00 40.42 36.36 34.72 33.29	
Conner Creek Academy East - Collegiate Joy Preparatory Academy Benton Harbor Charter School Lighthouse Academy - Eagle Village Lighthouse Academy - North Campus	32.43 31.19 29.01 23.11 22.67	
Clara B. Ford Academy Lighthouse Academy Blended Learning Academies Credit Recovery High School Lighthouse Academy - St. Johns Lighthouse Academy - The Pier	22.48 21.03 10.41 0.00 0.00	
Lighthouse Academy - Waalkes	No Data Available	

* Family Education Rights and Privacy Act (FERPA) – Federal law that prohibits student identifiable education data from being publicly disseminated. A group of 10 or less students is considered to contain student identifiable data.