

# HE UNIVERSITIY FERRIS FORWARD













# Fact Book

2023-2024



January 2024

### Dear Colleague:

The Ferris State University Fact Book is an annual project conducted as a service to the University community by the Office of Institutional Research and Testing, in the Division of Student Affairs. This 33rd edition is a document designed to answer the most frequently asked questions about Ferris State University.

New additions to the Fact Book this year are the Center for Virtual Learning, Veterans Resource Center, Card/Riley Conservation & Wildlife Education Center, FSU Fine Art Gallery and the Center for Athletic Performance & Bulldog Arena which are found in the Enrollment Section.

To access the current Fact Book, as well as previous editions on the Ferris State University website, go to <a href="www.ferris.edu">www.ferris.edu</a> and click on "Resources", "Institutional Research & Testing." Under the Institutional Research heading, select "Fact Book Downloads." As an alternative, you can simply type the words "Fact Book" in the search box located on the Ferris homepage.

There are also Excel files from the Fact Book that can be accessed under the heading "Fact Book Excel Files". This includes Enrollment by Program by College, Degrees Conferred by Program by College, Enrollment Summary, and Enrollment Summary by College.

We would like to thank the many offices that assist us with the development of the information for the Fact Book. Please do not hesitate to contact us if you have any questions or have ideas for future editions of the Fact Book.

Robin Carter Research & Testing Analyst

Angela Ososki Research & Testing Analyst

Mitzi Day Director of Institutional Research

Ferris State University
Division of Student Affairs
Office of Institutional Research and Testing
CSS 313
(231) 591-3628

Throughout the Fact Book:

Enrollment counts are based on the Campus of Student's Academic Program Enrollment. (Type of Student - On, Off, On-Line, Kendall)

SCH counts are based on Campus/College of Course Credit Production. (Type of Courses - On, Off, Internet, Kendall)

Link to Fact Book Downloads: <a href="https://ferris.edu/admissions/testing/factbook/homepage.htm">https://ferris.edu/admissions/testing/factbook/homepage.htm</a>
Link to Fact Book Excel Files: <a href="https://ferris.edu/admissions/testing/factbook/excelpage.htm">https://ferris.edu/admissions/testing/factbook/excelpage.htm</a>

GENERAL INFORMATION	
Mission Statement/Vision Statement/Core Values	
History/Location/Campus Size/Academic Colleges/Academic Services	
Admissions/Educational Programs/Financial Aid	
Accreditation	
Student Costs/Tuition	5
Kendall Student Costs/Tuition	7
Athletics/Center for Latin@ Studies/Diversity, Inclusion and Strategic Initiatives Office	
Career and Professional Success (CAPS)/Center for Student Involvement (CSI)	
Entertainment Unlimited (EU)/ Center for Certification Training & Testing (CCTT)	
Educational Counseling and Disabilities Services Office (ECDS)	11
Extended & International Operations (EIO)	12
Library (FLITE)	14
Library (FLITE) Statistics	15
Gifts to the University	16
Housing & Residence Life	17
Information Technology Services (IT)	18
Intramural and Recreational Sports	19
Kendall College of Art and Design (KCAD)	20
Multicultural Student Services/Retention and Student Success	
Student Affairs/Student Employment/Veterans Resource Center	24
Ferris Buildings and Points of Interest	
Ferris State University Calendar	
Telephone Numbers (frequently used)	34
Educational Grants and Scholarships	
ENROLLMENT	
Total Headcount Enrollment	45
Enrollment by County (map)	46
Enrollment by State (map)	47
Enrollment by County	48
Enrollment by State & Country	49
5-Year Enrollment by College	50
Percent of Students by College	51
FYES Enrollment per FTE Faculty	52
Enrollment Summary	53
Enrollment Summary by College (On/Off/Online/KEN & Gender)	54
Enrollment Summary by College (AE & BU)	55
Enrollment Summary by College (TE & HP)	
Enrollment Summary by College (KE)	57
Enrollment Summary by College (OP & PH)	58
Enrollment Summary by College (CP & UN)	
Comparative Enrollment Report by College (Gender by Degree Level)	
Enrollment by College and Class Level	
Degree and Non-Degree Seeking Student Enrollment	
Headcount Enrollment by Student Level Full-Time and Part-Time (On/Off/Online/KEN & Gender)	
FTE Enrollment by Student Level Full-Time and Part-Time (On/Off/Online/KEN & Gender)	
Comparative Fall Enrollment and SCH Production by Site	
comparative ran Emoninent and Serri roduction by Site	

Student Credit Hours by College	67
SCH/FTE/FYES	68
Student Credit Hours by Campus and Degree Level	69
Total Headcount Enrollment Compared to FTE	70
Enrollment by Race/Ethnicity	71
Ethnic Distribution by College	72
Enrollment by Program (Arts & Sciences)	73
Enrollment by Program (Arts, Sciences and Education)	76
Enrollment by Program (Business)	79
Enrollment by Program (Engineering Technology)	82
Enrollment by Program (Health Professions)	84
Enrollment by Program (Kendall College of Art and Design)	86
Enrollment by Program (Michigan College of Optometry at FSU)	87
Enrollment by Program (Pharmacy)	87
Enrollment by Program (College of Professional & Technological Studies)	87
Enrollment by Program (University College)	88
FTIAC Profile Fall Enrollment (Gender/Ethnicity/FT & PT/Campus/HS GPA, ACT, SAT)	89
FTIAC Profile Fall Enrollment by Michigan County	90
FTIAC Profile Fall Enrollment by Top 20 High Schools and Top 20 Majors	92
FTIAC Profile Fall Enrollment by States and Countries	93
Transfer Enrollment by (Gender/Ethnicity/FT & PT/Campus/HS GPA, ACT, SAT)	94
Transfer Enrollment by Michigan County	95
Transfer Enrollment by Top 20 Majors	97
Transfer Profile Fall Enrollment by States and Countries	98
Graduate/Graduate Professional Admits by (Gender/Ethnicity/FT & PT/Campus)	99
Graduate/Graduate Professional Admits by Michigan County	100
Graduate/Graduate Professional Admits by Top 20 Majors	102
Graduate/Graduate Professional Admits by States and Countries	
FTIAC Fall-to-Fall Retention Rates	104
FTIAC 2 to 6 Year Graduation Rates	105
FTIAC Fall-to-Fall Retention/College Fall-to-Spring-to-Fall Retention	
FTIAC Percent Earning 30 FSU Credits 1st to 2nd Yr.	107
Average Number Credits Taken	107
Full-Time Transfer Students Persistence Rate	107
Transfer In Students	108
Transfer Out Students	109
Enrollment Summary of Students by Age	110
NCAA Graduation Rates	111
DEGREES  Degree of Conformed by Degree (Anto & Colones)	4.10
Degrees Conferred by Program (Arts & Sciences)	
Degrees Conferred by Program (Arts, Sciences and Education)	
Degrees Conferred by Program (Education & Human Services)	
Degrees Conferred by Program (Education & Human Services)	
Degrees Conferred by Program (Health Professions)	
Degrees Conferred by Program (Health Professions)  Degrees Conferred by Program (Kendall College of Art and Design)	
Degrees Conferred by Program (Michigan College of Ontometry at ESLI)	

Degrees Conferred by Program (Pharmacy)	125
Degrees Conferred by Program (College of Professional & Technological Studies)	125
Degrees Conferred by Program (University College)	125
Degrees Conferred at Ferris State University	126
Approved Programs	127
Total Number of Degree Programs Offered	133
FACULTY/STAFF	
University Staff by Job Category & Gender (Full-Time)	135
University Staff by Job Category & Gender (Part-Time)	136
University Staff by Job Category & Gender (Total)	137
Faculty and Staff by Race/Ethnicity and Gender	138
Student Employee by Race/Ethnicity and Gender	139
Distinguished Teacher Awards	140
ORGANIZATIONAL CHARTS (Effective as of December)	
Board of Trustees	141
Executive Division	142
President's Council	143
Academic Affairs Division	144
Office of Academic Affairs	145
Academic Affairs Division/College of Arts, Sciences and Education	146
Academic Affairs Division/College of Business	147
Academic Affairs Division/College of Engineering Technology	148
Academic Affairs Division/College of Health Professions	149
Academic Affairs Division/College of Pharmacy	150
Academic Affairs Division/Michigan College of Optometry at FSU	151
Kendall College of Art and Design	152
Kendall College of Art and Design Academic Affairs	153
Academic Affairs Division/Extended & International Operations	154
Academic Affairs Division/Library	155
Academic Affairs Division/Retention & Student Success	156
Administration and Finance Division	157
Office of the Vice President & General Counsel	158
Student Affairs Division	159
Student Affairs Division/Enrollment Services	160
Student Affairs Division/Student Life	161
University Advancement & Marketing	162
ALUMNI	
Alumni by State	163
Alumni by Country	164
Alumni by College	165
Placement Rates	166
Associate Degree Graduates that continue their Education	166
Recipients of Alumni Awards	167

FINANCIAL AID	
Financial Aid Applicants & Aid Awarded	169
Financial Aid Disbursements/Student Loan Debt/Three-Year Official Cohort Default Rate	170
BUDGET	
General Fund Operating Budget	171
Revenue Summary	172
Expenditure Summary	173
FACILITIES	
Statement of Facilities at the Big Rapids Campus (General Fund)	175
Statement of Facilities at the Big Rapids Campus (Non-General Fund)	176
Ferris State University Campus Map	177
Directions to Ferris State University Big Rapids Campus	178
MICHIGAN PUBLIC UNIVERSITY COMPARISONS	
Enrollment Michigan Public Universities	179
Summary of Tuition & Fees and Room & Board	180
Annual Room and Board Costs	181
Annual Tuition and Required Fees	182
Financial Aid as a Percent of Total General Fund Spending	183
Full-Year Equated Students	184
Instruction as a Percent of Total General Fund Spending	185
Instructional Cost (Spending) per Student	186
Plant Spending as a Percent of Total General Fund Spending	187
State Appropriations per FYES	188
Student-to-Faculty Ratio	189
Ferris State University Non-Discrimination Statement	

# GENERAL INFORMATION

### MISSION STATEMENT

Ferris State University prepares students for successful careers, responsible citizenship and lifelong learning. Through its many partnerships and its career-oriented, broad-based education, Ferris serves our rapidly changing global economy and society.

### **VISION STATEMENT**

Building on the vision of our founders, Ferris State University will be an agile and transformational university. By integrating theory and practice, we will foster opportunity, discovery and professional preparation for a dynamic global society.

### **CORE VALUES**

- Collaboration: Ferris builds partnerships within the university and the global community that promote shared goals and success.
- Diversity: Ferris commits to be an inclusive university community that respects the dignity of the individual and promotes the acceptance of others.
- Ethical Community: Ferris implements policies, procedures, actions to promote transparency, advance our mission and foster integrity, civility and respect within and beyond the university.
- Excellence: Ferris dedicates itself to innovation and quality execution that sustains and promotes relevance in a changing world through best practices and benchmarking.
- Learning: Ferris promotes hands-on, transformative learning; balancing theory and practice; encouraging teamwork and innovation and emphasizing critical thinking—all are fundamental elements of career success.
- Opportunity: Ferris honors the legacy of our founders by encouraging and supporting all who
  wish to acquire the knowledge, leadership and communication skills that are the foundations of
  personal success.

### **HISTORY**

Established in 1884 by Woodbridge N. and Helen Gillespie Ferris, the University today continues its founders' vision of providing a career-oriented education that meets the challenges of a changing economy. Woodbridge, a distinguished Michigan educator and politician who served two terms as the State's governor and was an elected United States Senator, and Helen, co-founder and teacher, built their school on the concept of not only providing students with marketable skills, but giving students opportunities regardless of race, age or status. Ferris was a private institute until 1950, when it joined the state higher education system. The college obtained university status in 1987.

### **LOCATION**

Ferris State University's main campus is in Big Rapids, a west central Michigan town of approximately 8,976 in the vacation-recreation region. In addition to being home of Ferris State University, Big Rapids is the county seat of Mecosta County. The 930-acre campus is readily accessible by the US-131 expressway and state highway M-20. Big Rapids is 55 miles north of Grand Rapids and within 200 miles of Chicago and Detroit.

CAMPUS SIZE Main Big Rapids campus - 789.06 acres

West M-20 property - 80.0 acres Axtmann property - 61.18 acres

Total Main campus property - 930.24 acres

ACADEMIC COLLEGES College of Arts, Sciences and Education\*

College of Business

College of Engineering Technology College of Health Professions

College of Pharmacy

Kendall College of Art and Design Michigan College of Optometry at FSU

**ACADEMIC SERVICES** Extended and International Operations

Ferris Library for Information, Technology and Education (FLITE)

**Retention and Student Success** 

<sup>\*</sup>Fall 2021, the College of Arts, Sciences and Education reflects a new name (previously, College of Arts and Sciences).

### **ADMISSIONS**

Current admission criteria for new students require all incoming freshmen students to submit official high school transcripts or official GED scores. While Ferris State University is test optional, ACT or SAT test scores will be accepted. Transfer students are required to submit official transcripts from all colleges attended as well as official high school transcripts and test scores to achieve a complete academic profile. Students fulfilling university entrance requirements will be granted admission to the University.

### **EDUCATIONAL PROGRAMS**

Ferris offers more than 196 educational programs through the Kendall College of Art and Design; Michigan College of Optometry; College of Arts, Sciences and Education; Business; Engineering Technology; Health Professions; Pharmacy and the offices of Extended and International Operations as well as Retention and Student Success. These programs lead to doctorate, master, bachelor's and associate degrees and certificates. Master's degrees are offered in areas such as: Business Administration, Career and Technical Education, Criminal Justice, Curriculum and Instruction, Educational Leadership, Fine Arts, Information Security and Intelligence, Nursing, Public Health and Social Work. Doctoral degrees offered at Ferris are in Community College Leadership, Nursing Practice, Optometry and Pharmacy.

Each college offers a cluster of related programs that are targeted to prepare students for specific careers, responsible citizenship and lifelong learning.

### **FINANCIAL AID**

More than 86% of the students presently enrolled in a degree-granting program at Ferris State University receive some type of financial aid through federal, state, institutional, private and other sources including scholarships, grants, loans and student employment. Ferris State University awards more than \$133 million in student aid annually.

Financial aid is primarily based on financial need and is intended to assist students whose families lack the total resources needed to pay for college. Information on financial aid programs available at Ferris may be obtained by contacting the Office of Scholarships and Financial Aid at (231) 598-8210 or via the internet at <a href="http://www.ferris.edu/">http://www.ferris.edu/</a> and clicking on the Admissions & Aid link. See Financial Aid details on pages 169-170.

### FERRIS STATE UNIVERSITY ACCREDITATION

## FSU and Kendall College of Art and Design are accredited by The Higher Learning Commission Kendall College of Art and Design is an accredited institutional member of The National Association of Schools of Art and Design

**Accrediting Agencies** 

Commission on Collegiate Nursing Education (CCNE)
Computing Accreditation Commission of ABET (ABET – CAC)

Accreditation Council for Business Schools and Programs (ACBSP)

Accreditation Council for Collegiate Graphic Communications, Inc. (ACCGC)

Accreditation Council for Pharmacy Education (ACPE)
Accreditation Council on Optometric Education (ACOE)
Accreditation Council on Optometric Education (ACOE)
Accreditation Council on Optometric Education (ACOE)

Accreditation Council on Optometric Education (ACOE)

Accreditation Council on Optometric Education (ACOE) Accreditation Council on Optometric Education (ACOE)

Accreditation Council on Optometric Education (ACOE)

Accreditation Council on Optometric Education (ACOE)

Accreditation Council on Optometric Education (ACOE)

Accreditation Council on Optometric Education (ACOE)

American Council for Construction Education (ACCE)

American Pharmacists Association (APhA)/American Society of Health Systems

Pharmacists (ASHP)

Associated Equipment Distributors Foundation (AEDF)

National Institute for Automotive Commission of ABET (ASE Foundation)

 $Commission\ on\ Accreditation\ for\ Health\ Informatics\ and\ Information\ Management$ 

Education (CAHIIM)

Commission on Accreditation for Health Informatics and Information Management

Education (CAHIIM)

Commission on Accreditation for Healthcare Management Education (CAHIME)

Commission on Dental Accreditation (CODA)

Commission on Accreditation of Allied Health Education Program (CAAHEP)

Council for the Accreditation of Educator Preparation (CAEP)

Council for Interior Design Accreditation (CIDA)
Council on Social Work Education (CSWE)

Engineering Technology Accreditation Commission of ABET (ETAC-ABET) Engineering Technology Accreditation Commission of ABET (ETAC-ABET)

Engineering Accreditation Commission of ABET (EAC-ABET)

Engineering Technology Accreditation Commission of ABET (ETAC-ABET)

Applied and Natural Science Accreditation Commission of ABET

Joint Review Committee on Education in Radiologic Technology (JRCERT)

Joint Review Committee on Educational Programs in Nuclear Medicine Technology

(JRCNMT)

MI Commission of Law Enforcement Standards (MCOLES)

National Accrediting Agency for Clinical Lab. Sciences (NAACLS)

National Architectural Accrediting Board

Professional Golfers' Association of America (PGA)
Public Relations Society of America (PRSA)

United States Tennis Association (USTA)

**Academic Program** 

Nursing –BSN, MSN, and DNP Programs Information Security and Intelligence BS Ferris State University College of Business

Graphic Communications, AAS and Graphic Media Management, BS

College of Pharmacy-Doctor of Pharmacy

College of Optometry-Doctor of Optometry \*Accredited with conditions

Residency in Ocular Disease at Specialty Eye Institute Residency in Ocular Disease, Battle Creek VA Med. Ctr.

Residency in Ocular Disease, VA

Northern Indiana Health Care Systems, Ft. Wayne

Residency in Ocular Disease, Wyoming Health Care Center VA Residency in Primary Care, Henry Ford OptimEyes, West Bloomfield

Residency in Ocular Disease and Primary Care, John D. Dingell VA Medical Center,

Detroit

Residency in Cornea and Contact Lenses, Michigan College of Optometry at Ferris

State University

 $\label{thm:condition} \textbf{Residency in Pediatric and Binocular Vision, Michigan College of Optometry at} \\$ 

Ferris State University

Residency in Community Health & Primary Care, Cherry Health, Heart of the City

Health Center

Construction Management, BS

SpartanNash, Ferris State University and Community Pharmacy Practice Residency Meijer/Pfizer, Ferris State University and Community Pharmacy Practice Residency

Heavy Equipment Service Engineering Technology, BS

Heavy Equipment Technology, AAS

Health Information Management, BS

Health Information Technology, AAS

Healthcare Administration (MHA)

Dental Hygiene, BS

Diagnostic Medical Sonography, AAS

School of Education

Interior Design, Kendall College of Art and Design

Social Work, BSW and MSW programs Automotive Engineering Technology, BS Mechanical Engineering Technology, BS

Surveying Engineering, BS

Welding Engineering Technology, BS

Facility Management, BS Radiography, AAS

Nuclear Medicine Technology, BS

Criminal Justice-Law Enforcement Track, BS

Medical Laboratory Science, BS

Master of Architecture, Kendall College of Art and Design, MArch

PGA Golf Management, BS Public Relations, BS

Professional Tennis Management, BS

Source: Academic Affairs

### **STUDENT COSTS**

The average annual cost for a Michigan resident to attend Ferris (based upon 2023-24 rates) including tuition for 15 credits per term, room and board, fees and estimated academic and personal expenses is \$32,148 for Freshmen/Sophomores and \$33,338 for Juniors/Seniors.

2023-24 Costs	Semester	Year
Undergraduate US, US Territories & Canada		
Freshmen/Sophomore Tuition (15 credits)	\$7,245	\$14,490
Junior/Senior Tuition (15 credits)	\$7,890	\$15,780
Room & Board (Bronze or Silver)	\$5,254	\$10,508
Sub-Total Freshmen/Sophomore	\$12,499	\$24,998
Sub-Total Junior/Senior	\$13,144	\$26,288
Books & Supplies (estimate)	\$431	\$862
Personal Expenses (estimate)	\$3,046	\$6,092
Non-Refundable Fees	\$53	\$106
Refundable Fees *	\$45	\$90
Total Expenses (estimate) Freshmen/Sophomore		\$32,148
Total Expenses (estimate) Junior/Senior	\$16,719	\$33,438
Tuition Summary		
Full-Time Student (15 credits)		
Undergraduate (International)	¢12.000	¢24.000
Freshmen/Sophomore Junior/Senior	\$12,000 \$12,750	\$24,000 \$25,500
Julior/Seriior	\$12,750	\$25,500
Undergraduate Student	Freshmen/Sophomore	Junior/Senior
US, US Territories & Canada **	\$483/credit	\$526/credit
International	\$800/credit	\$850/credit
Graduate Student		
US, US Territories & Canada	\$740/credit	
International	\$1,115/credit	
Doctoral Student	\$836/credit	
Professional Student	<u>Pharmacy</u>	<b>Optometry</b>
US, US Territories & Canada		
New Student	\$970/credit	\$940/credit
Non-Resident		
New Student	\$970/credit	\$940/credit

<sup>\*</sup>Students have the first five days of the semester to request a refund. The Student Financial Services center will not refund any cash back to a student until after the drop and add period which is after the 4th day of the semester. If a student owes money, Student Financial Services will reduce what they owe. If a student is getting a financial aid refund, it will be included in the refund. If a student does not owe anything, said student will need to come back to the Timme Center to get the cash refund of those funds after the fifth day of the semester.

### **STUDENT COSTS continued**

	Semester	Year
Suites and Apartments		
East Campus Suites w/Central Air (2 bedroom/person)	\$4,209	\$8,418
East Campus Suites w/Central Air (4 bedroom/person)	\$3,134	\$6,267
West Campus Apts. Single Per Room w/o Central Air (Single student)	\$2,991	\$5,982
West Campus Apts. Single Per Room w/Central Air (Single student)	\$3,131	\$6,261
West Campus Apts. Single Per Room w/Central Air 4-bedroom unit (single student)	\$3,447	\$6,894
West Campus Apts. Family 2 Bedroom West Campus Apts. Family 3 Bedroom	\$4,762 \$5,204	\$9,523 \$10,408

Source: Budgetary Planning and Analysis Office and Housing & Residence Life

### KENDALL COLLEGE OF ART AND DESIGN OF FERRIS STATE UNIVERSITY

### 2023/2024 Tuition & Fees

Tuition per Credit Hour			
Resident Undergraduate Gen Ed - US, US Territories & Canada Freshmen/Sophomore			
Resident Undergraduate Gen Ed - US, US Territories & Canada Junior/Senior			
Resident Undergraduate Studio - US, US	Territories 8	& Canada	\$1,125
International General Education Freshme	n/Sophomo	ore	\$800
International General Education Junior/Se	enior		\$850
International Studio			\$1,800
Graduate - MFA/MAE/M.Arch/MADE/MA	NVCS		\$1,257
Graduate – Advanced Studies Certificate	in Design &	Innovative Management	\$1,257
Dual Enrollment General Ed (\$927 per 3 d	redit class)		\$309
Dual Enrollment Studio (\$990 per 3 credi	t class)		\$330
Tuition Summary 2023-24 (15 credits/se	mester)	Semester	Year
Resident UG General Ed			
Freshmen/Sophomore		\$7,245	\$14,490
Junior/Senior		\$7,890	\$15,780
Resident UG Studio - US,		\$16,875	\$33,750
US Territories & Canada			
International General Education			
Freshmen/Sophomore		\$12,000	\$24,000
Junior/Senior	\$12,750	\$25,500	
International UG Studio	\$54,000		
MFA/MAE Graduate/M.Arch/MADE/MAVCS \$18,855			\$37,710
Resident MBA Graduate, Design & \$18,855			\$37,710
Innovation Mgmt.			
Related Fees	4		4
Deferred Payment Plan	\$30	Parking Card Deposit	\$20
Digital Resource Course Fee	\$108	Print Management Course Fee	\$108
Enrollment Deposit/Matriculation Fee	\$150	3D Studio Course Fee	\$74
Fashion Studies Studio Course Fee	\$175	Student Life Fee	\$20
Locker Rental	\$45	Studio Card	\$10
Metals/Jewelry Course Fee	\$76	Studio Deposit	\$103
Model/Life Drawing Course Fee	\$67	Studio Space Rental grad (per semester)	\$0
Orientation Fee \$55 Technology Fee			\$200
Photography Course Fee \$43 Transcript Fee			\$5
Printmaking Course Fee	\$130	WAVE Bus Pass	\$3

Late Payment Penalty – 2% Of Unpaid Balance

Source: Kendall College of Art and Design

### **ATHLETICS**

The Ferris State University Bulldogs are members of the National Collegiate Athletic Association (NCAA). Varsity teams compete in the Central Collegiate Hockey Association (NCAA Division I) in ice hockey and the Great Lakes Intercollegiate Athletic Conference (NCAA Division II) in all other sports. Ferris student athletes participate in 17 varsity sports. Individual men and women teams are golf, tennis, basketball, cross country and indoor and outdoor track. Women may additionally participate in varsity: softball, soccer and volleyball. Men may participate in varsity: hockey and football.

### **CENTER FOR LATIN@ STUDIES (CLS)**

The Center for Latin@ Studies helps students get to and through college by building on and exploration of celebrating their cultural identity. CLS is the home of the Promesa Pathways, which are composed of Promesa Summer Success, an early summer college bridge program for rising high school juniors and seniors; Promesa Scholars, an academic leadership program focused on Latin@ student success using a culturally responsive pedagogy and Amigos de Promesa Scholars, an internship readiness program partnered with CAPS and the West Michigan Hispanic Chamber of Commerce. The Center for Latin@ Studies hosts a variety of events throughout the year that promote cultural awareness that creates an inclusive environment by creating a sense of belonging.

### **DIVERSITY, INCLUSION AND STRATEGIC INITIATIVES OFFICE**

The Diversity, Inclusion and Strategic Initiatives Office (DISIO) works with the entire Ferris State University community to support the core values, mission and vision of the University. DISIO also work to ensure that diversity and inclusion, in their many forms, are understood, respected and valued. The office guides efforts to conceptualize, assess and cultivate diversity and inclusion as institutional and educational resources.

### More specifically, DISIO will:

- Be a strong advocate for diversity, equity and inclusion (DEI)
- Introduce DEI into the systems, structures and culture of the University
- Provide expertise and leadership on DEI-related matters, for example, faculty recruitment and retention issues and the educational impact of diversity
- Lead University-wide DEI planning and implementation efforts, resulting in a collaborative vision
- Help develop policies to make the campus more welcoming and inclusive
- Identify strategies to enhance the compositional diversity profile of students, faculty and staff
- Provide resources and direction for infusing DEI into the curriculum
- Offer an annual assessment of the University's progress toward implementing the DEI Plan

### **CAREER AND PROFESSIONAL SUCCESS (CAPS)**

Core to the University's mission, vision and values is preparing students for a successful career through offering a variety of opportunities. The CAPS office offers professional and leadership development workshops, career exploration, volunteer service opportunities, high-impact learning experiences, individual coaching and employer networking to assist students in becoming career-ready. CAPS coordinates a large, all major career and internship fair each semester and offers on-campus interviewing opportunities. A career networking platform called Handshake is offered for all students and alumni and is available in Ferris360. CAPS services are available for all students, for life, for free. For more information, contact the University Center room 120 (231) 591-2685 – FerrisCAPS@ferris.edu.

### **CENTER FOR STUDENT INVOLVEMENT (CSI)**

This Center helps students in creating a sense of belonging by engaging them in events and student organizations to provide a dynamic social experience and connection to the University. CSI offers students opportunities to be involved in planning events, joining and leading registered student organizations, annual traditions and attending a variety of conferences and workshops. CSI utilizes Bulldog Connect and is available in Ferris360 as the event and student organization hub. For more information, contact the University Center room 121 (231) 591-2606 - CSI@ferris.edu.

### The Center for Student Involvement offers three distinct resource areas:

<u>Events</u> - Provides a place to go when looking for things to do on campus. Multiple events and activities take place every day and the CSI staff will help you find something you enjoy doing. Event planning assistance is available to all students. The center also advises Entertainment Unlimited, our campus programming board. Homecoming, Bulldog Beginnings, Fridays at Ferris and Bulldog Weekends are among the traditional programs coordinated through CSI.

<u>Student Organizations</u> - Helps to keep students involved and connected to the University. There are more than 180 Registered Student Organizations (RSOs), including club sports, Greek-letter organizations, spiritual groups, honor societies, student government, professional associations and more. Students can find a suitable or fitting organization themselves or they can learn how to start a new organization. Students can find out more about RSOs on Bulldog Connect, the student organization management platform.

<u>Fraternity & Sorority Life</u> - Embracing the long-held history and values of fraternities and sororities, this office works to empower Greek-letter organization members to continue the legacy to advance their missions. The office offers recruitment information, support with activities and plans Greek Week and Hazing Prevention Week. At the core, fraternal membership offers an opportunity for leadership, scholarships, service and building community.

### **ENTERTAINMENT UNLIMITED (EU)**

Entertainment Unlimited, the campus programming board, is made up of motivated students that have a general interest in entertainment and enjoy planning and implementing campus events. Events include guest speakers, comedy shows, films, novelties and live music performances along with the annual Spring Concert and Spring Fling. EU is open to all students with some general membership requirements.

### **CENTER FOR CERTIFICATION TRAINING & TESTING (CCTT)**

The Center for Certification Training and Testing was founded in the early 1990s to administer the EPA-mandated Section 608 certification and testing program to Heating, Ventilation, Air Conditioning and Refrigeration (HVACR) technicians throughout the country. A technician's certification card with the Ferris State University logo, which they display each time they present their certificate card and is recognized and valued throughout the industry. The Electrical Generating Systems Association (EGSA) certification program has become the industry standard for power generator technicians and has provided visibility to both EGSA and Ferris State University.

The CCTT, through its state-of-the-art database, can administer testing programs for a wide variety of businesses. The CCTT offers:

- EPA Section 608 & 609 Certification Program
- R410-A Certification Program
- HVAC Excellence Employment Ready Certification Program
- Green Awareness Certification Program (covers HVAC, Plumbing & Electrical)
- Geothermal Energy for the Home Certification Program
- Electrical Generating Systems Association (EGSA) Certification Program
- Hydrocarbon Refrigerants Certification Program

For further information about CCTT, please email <a href="mailto:cfc@ferris.edu">cfc@ferris.edu</a>, <a href="mailto:egsa@ferris.edu">egsa@ferris.edu</a> or call toll free (866) 880-7674 you can also visit us on the web at: <a href="https://www.ferris.edu/CET/cctt/index.htm">https://www.ferris.edu/CET/cctt/index.htm</a>.

### **EDUCATIONAL COUNSELING AND DISABILITIES SERVICES OFFICE (ECDS)**

ECDS provides collaborative services empowering students to become independent, active learners who thrive and achieve their academic goals.

The office is staffed with licensed, professional counselors and social workers. Check <a href="http://www.ferris.edu/ecds/">http://www.ferris.edu/ecds/</a> for the wide range of services offered.

### **Educational Counseling**

ECDS's Educational Counseling can assist with academic matters including stress and time management, test anxiety, study habits and more.

### **Career Counseling**

Career Counseling can assist students to:

- Clarify academic and career interests
- Identify connections between a student's major and career options
- Identify resources to research employers
- Identify skills and strengths
- Determine a course of action to meet career objectives

### **Disabilities Services**

Disabilities Services serves and advocates for students with disabilities while promoting equal access to educational opportunities and programs.

### **EXTENDED AND INTERNATIONAL OPERATIONS (EIO)**

Ferris State University's Extended and International Operations (EIO) is a transformative force that extends the university's influence far beyond the Big Rapids campus and conventional classrooms. EIO achieves this by fostering strategic partnerships, nurturing innovation in higher education, providing corporate training and offering support for instructional design.

### Ferris Statewide & Online

EIO has established a comprehensive network of locations throughout Michigan, making it possible for students to pursue their degrees in their local communities, realizing the vision of a Ferris education available to anyone, anywhere and at any time. These Statewide and Online undergraduate and graduate programs are marked by their agility, dynamism and responsiveness to the specific needs of local industries.

### **eLearning**

The eLearning office is the epicenter of Ferris' online learning initiatives, collaborating in developing, implementing and supporting continuous enhancement. This encompasses strategy development, technical assistance, faculty training, instructional design and innovation in educational technology. The eLearning office plays a pivotal role in elevating the university's digital education landscape, ensuring academic excellence and championing innovative pedagogical approaches.

The educational technology team is focused on strategically utilizing instructional technology and providing comprehensive learning support. They lead forward-thinking planning initiatives that span traditional classroom settings and online learning. This team of instructional design experts, technologists and trainers empowers faculty to enhance student success through technology and exceptional course design, offering their expertise in instructional design, best practices and unwavering support to faculty and students.

Online development includes formulating and implementing strategies to expand and strengthen the university's portfolio of top-tier online programs and courses, catering to both traditional and adult learners. Their mission includes forging strong relationships with Ferris academic and administrative units to meet strategic planning goals, foster the creation and delivery of high-quality programming and ensure a positive student learning experience.

### **Office of Graduate Studies**

As part of EIO, the Office of Graduate Studies is committed to supporting graduate students and programs across the University, drawing on expertise in serving adult learners and those who study at a distance. This support includes planning and central office support, maintaining admission processes, coordinating growth in current programs, developing new degree options, market research and environmental scanning, marketing and recruitment and supporting the online learning environment.

### Office of Transfer and Secondary School Partnerships

The Office of Transfer and Secondary School Partnerships (OTSSP) is a nexus for collaboration between high schools, career and technical education centers and early/middle college programs. Their strategic endeavors revolve around increasing access to higher education and degree attainment through course equivalency reviews, reverse transfers and coordination of academic transfer processes. OTSSP also manages initiatives for high school students to earn college credits through programs like dual enrollment, concurrent enrollment, early/middle college efforts and secondary school articulation agreements. Under the auspices of OTSSP, the Ready for Life Academy program (RFLA@FSU) provides invaluable opportunities for students aged 18 to 26 with cognitive disabilities, allowing them to experience college while acquiring essential job, life and career skills.

### **Community College Leadership Doctoral Program (DCCL)**

The Doctorate in Community College Leadership (DCCL) has been methodically designed for visionary leaders of mission-driven, modern community colleges. This program offers a curriculum crafted and delivered by seasoned college administrators, including current and former community college presidents, vice presidents and deans. It is tailored to equip leaders with the competencies to guide community colleges toward excellence and heightened community responsiveness and prepare leaders to navigate the evolving education landscape. It adopts an inquiry-based, problem-solving and action-oriented pedagogical approach, cultivating the essential skills required for success, regardless of the leadership level graduates aspire to achieve.

### **Corporate and Professional Development (CPD)**

CPD acts as a bridge connecting corporations, government agencies, non-profits and other organizations to customized training solutions that advance their respective industries and service areas. The office brings together faculty members from multiple colleges to craft tailored training programs utilizing Ferris facilities, workplace settings or other innovative venues to propel today's workforce forward at an accelerated pace. Additionally, CPD oversees the logistics of Ferris academic summer camps, which annually serve 2,000 children, exposing them to camp content and the prospect of a future at Ferris.

More information about EIO can be found online at ferris.edu/EIO.

### FERRIS LIBRARY FOR INFORMATION, TECHNOLOGY AND EDUCATION (FLITE)

FLITE opened on March 12, 2001, as a premier research facility integrating modern technology with traditional information resources. Designed for flexibility and versatility, FLITE continues to adapt to the advancing digital age, and is committed to offering equitable access to all users. The library provides diverse technologies including public computers, laptop computers, scanners, printers, specialized software supporting University curriculums, wireless connectivity and an assistive technologies laboratory that facilitates the learning and research of students requiring special accommodations. FLITE is dynamic and innovative in its utilization of spaces to foster collaborative and individual learning, allowing seating for over 1,000 visitors and making it a popular study location on campus. A distinguishing feature of FLITE is its offering of almost fifty reservable individual and group study rooms, and it provides a number of drop-in study spaces, a family study room for visitors accompanied by children and an extended-study area during midterm and final exam periods.

FLITE serves as a gateway to a variety of information resources available both on-site and off-campus, in print and digital formats. FLITE houses a collection of more than 200,000 print volumes and provides access to 180+ online databases, almost 300,000 electronic journals/newspapers/magazines, 14,000+ streaming videos and over 700,000 eBooks. FLITE's SmartSearch service allows users to search for information from most of these collections through a single, Google-like search box. FLITE is also a Federal Depository Library for U.S. government documents and a Patent and Trademark Depository Library. The Library's online catalogs and digital resources are available through the FLITE website at <a href="http://www.ferris.edu/library/">http://www.ferris.edu/library/</a>. Interlibrary loan and document delivery services are offered to all faculty, staff and students, including distance-education students, allowing users access to innumerable resources. General research assistance is offered by phone, email, real-time chat or SMS text. Individual research assistance and instruction is available as requested from subject-specialist librarians.

FLITE takes full advantage of advanced technologies and different modalities to expand opportunities for teaching and learning. The library contains four "smart classroom" instructional studios featuring docucams and 25-30 computer stations, with additional equipment such as laptop computers and wireless microphones available upon request. The instructional studios allow librarians and other faculty to teach information-seeking and critical-thinking skills necessary to evaluate information resources. FLITE's information literacy program starts with the basics in the form of an adventurous, active-learning activity in the Ferris State University Seminar (FSUS) courses. The online tutorial PILOT (developed at FLITE) provides instruction in library use and research to classes upon request of instructors. Additionally, FLITE has seven seminar rooms of varying sizes to accommodate library instruction classes, meetings and professional development activities, and a Music & Media Room is available for creation of audio/visual media and to use FLITE's vinyl record collection.

### FERRIS LIBRARY FOR INFORMATION, TECHNOLOGY AND EDUCATION (FLITE continued)

FLITE is also home to the Faculty Center for Teaching and Learning, Media Production, the Jim Crow Museum of Racist Memorabilia, the Office of Multicultural Student Services, the Office of Research and Sponsored Programs and the Academic Literacies Center comprised of the University Writing Center and the Academic Support Center.

### **2022-2023 Statistics**

### Services - July 2022 to June 2023

Hours open	75/week
Gate count	151,130
Circulation of library materials (including print reserves)	4,670
Full text journal downloads	155,302
Instruction sessions (including some FSUS sessions)	167
Information Service to Individuals	1,580
Items borrowed from other libraries	2,140
Items loaned to other libraries	8,544

### Access/Holdings - July 2023

Total print volumes (books and bound journals)	212,067
Periodical titles (print, electronic, microform)	284,088
E-books (purchased and on-demand)	771,753
Catalogued streaming videos (purchased and on-demand)	52,905
Public computers	65
Computers in instruction studios	115
Study rooms available for reservation	49
Laptop computers available for checkout – (19 PC's, 6 MacBooks)	25

Source: FLITE

### **GIFTS TO THE UNIVERSITY**

Private giving to the University in fiscal year 2023 totaled \$7,492,378, which includes cash contributions of \$4,463,058, in-kind gifts of \$774,749, new pledges of \$1,914,570 and new expectancies of \$340,000.

### Contributions may be made in many ways:

- Gifts from alumni, parents, employees and friends
- Gifts from businesses and industry, including cash, equipment and materials
- Gifts and grants from foundations
- Matching gifts (companies or corporate foundations match their employees' gifts to Ferris from one-to-one to a four-to-one ratio)
- Gifts in memory or honor of individuals
- Gifts through naming Ferris State University as a beneficiary in estate plans

### Societies of Distinction recognize extraordinary generosity:

• Abigail Smith Timme Society: All planned gifts

### Athletic booster clubs help student-athletes:

- Bulldog Athletic Association: The fundraising arm of Ferris State Athletics, gifts support our student-athletes in 17 intercollegiate programs
- **Blueline Club**: Gifts are designated to support the varsity hockey program. Hobey Baker \$1,000+, All American \$500-\$999, Captain \$100-\$499, Basic \$50-\$99
- **Gridiron Club**: Gifts are designated to support the football program. National Championship \$5,000, All American \$2,500, Locker Room \$1,100, Coaches \$500, All GLIAC \$250, Bulldog \$150, Letterman \$75
- **Rebounders Club**: Gifts are designated to support the men's basketball program. Elite Committee \$2,000+, All-American \$500-\$1,999, All-Conference \$250-\$499, Captain \$150-\$249, Basic \$100-\$149
- **Sixth Dawg Club**: Gifts are designated to support the women's basketball program. Hall of Fame \$1000+, MVP \$400-\$999, Captain \$200-\$399, Bulldog \$100-\$199
- **Duffer's Club men's and women's golf**: Gold Partner \$500+, Silver Partner \$250-\$499, Bronze Partner \$100-\$249

For further information, go to <a href="http://www.ferrisstatebulldogs.com">http://www.ferrisstatebulldogs.com</a> or email <a href="mailto:baa@ferris.edu.">baa@ferris.edu.</a>

### **HOUSING & RESIDENCE LIFE**

Living on campus has proven to foster student engagement and improve overall student success. Ferris State University on-campus housing provides an environment that is clean, comfortable, safe and conducive to supporting the academic mission of the University. More specifically, living on-campus enhances and completes the learning that occurs at the University.

Student growth is enhanced through exposure to other points of view, experiencing diverse populations and learning to live interdependently in a community of peers. Living with others can help residents develop coping skills and experiment with responsible decision-making in a safe environment.

A variety of housing options give students the opportunity to create the environment in which they feel most comfortable. Amenities include wired and wireless internet connections in each residence, a choice of double or single rooms and themed housing options. Washers and dryers are in each building and are included in pricing.

Living on-campus is an educational endeavor. Our staff provides social and educational programming aimed at building cohesive communities on each floor. While our student staff is in place to assist in maintaining community standards, residents are reminded that maintaining community standards is a shared responsibility.

The apartment community at the University consists of the West Campus Apartments. The West Campus complex has 150 two-bedroom, 50 three-bedroom and 15 four-bedroom unfurnished townhouses that include a laundry facility in each apartment. They are designed to provide a neighborhood-like atmosphere for families and single students alike.

The East Campus Suites are neither residence halls nor apartments; rather, this style of on-campus housing combines the best of both worlds. Each of the three 3-story buildings is home to 100 students. Exterior doors are locked 24/7 utilizing the same card swipe access and blue light/call box phone security system as our residence halls. Each building houses 24 four-bedroom suites and 2 two-bedroom suites. Every student has their own furnished bedroom and shares a full bathroom with one other student. A furnished living room and full kitchen complement the feeling of home each suite provides. With amenities such as air conditioning, garbage disposal, wireless connectivity and more, the suites are sure to be a campus favorite for generations to come.

Accessible residence halls, townhouses and suites are available for students with special needs.

Learn more of what the Office of Housing & Residence Life has to offer online at http://www.ferris.edu/housing.

### **INFORMATION TECHNOLOGY (IT SERVICES)**

Information Technology Services (ITS) is responsible for planning, managing and directing technology initiatives supporting academic and administrative operations at Ferris.

The ITS department collaborates with campus community members to provide technology services that align with the University's mission to prepare students for successful careers, responsible citizenship and lifelong learning. ITS provides diverse technology services, including developing, monitoring and maintaining the campus data network, wireless network, internet connections, security appliances, telephone system, servers, applications, computer labs, smart classrooms and end-user desktop computers.

The ITS department comprises four major units that provide various services to the students, faculty, staff and Ferris affiliates. The IT Solution Center, Enterprise Application, Architecture Services, Network Services and Information Security. The IT Central office comprises the budget office, administrative support and CIO in support of the ITS goals and mission.

The IT Solution Center is the first point of contact for all technology-related assistance and support to students, faculty, staff and University affiliates. Customers can contact the IT Solution Center via phone, walk-up service desk, chat or the self-service portal hosted on the Ferris IT site <a href="www.ferris.edu/it">www.ferris.edu/it</a> along with information regarding university hardware, software and services provided.

The IT Solution Center installs and manages the desktops and software packages across the university classrooms, computer labs, meeting areas and faculty/staff offices. The IT Solution Center supports classrooms across the campus with specialized audio/visual equipment to aid instruction, issues cell phones to faculty and staff upon departmental approval and supports cable television across Ferris. The IT Solution Center can be accessed via the IT walk-up area on the first level of the David L. Eisler Center UCB-108. Here, personally owned computers can be repaired at a nominal charge for students and employees. The IT Solution Center also participates in fall and spring class start-ups through the Tech Help program to support students to start their classes.

Enterprise Applications maintains and supports the university's enterprise systems and data integrations. The primary enterprise applications include Banner, the University's enterprise resource package, and Argos, the University's enterprise reporting tool. EAIS offers services focused on process automation to increase efficiencies in existing applications and ensure successful outcomes. Architecture Services maintains and supports the enterprise servers for the University. Architecture Services architects and configures approximately 200 servers, ensuring timely and reliable access to enterprise computing resources. They maintain and manage the University data centers hosting most enterprise applications, telecommunications and network servers. Architecture Services also supports many hosted/cloud solutions across the University and internally hosts the department applications. The Network Services team develops, installs and supports the high-speed communications infrastructure for the University's computers and multi-media devices across the Ferris Statewide network. They evaluate and invest in the appropriate hardware and software to provide wired and wireless networks to assist the campus community. Network Services administers and configures the Microsoft Telephony system and the campus firewalls.

The Information Security Team works with the Ferris community to ensure IT system security aligns with the goals of the University. The Information Security team is instrumental in developing, delivering and maintaining information security systems to safeguard the University's data, information assets and supporting infrastructure against unauthorized use, disclosure, modification, damage or loss. Our information security services include implementing IT security methods and remediation, monitoring IT security-related events, threat and vulnerability management and security incident response services. Information Security promotes a safe and secure operational environment through assessment and hardening of systems. The team coordinates and communicates security-related information to the University community and educates end users through various training opportunities.

The IT Central Office or the office of the CIO coordinates administrative operations for the IT department. The office facilitates IT procurement for the University, including hardware and software applications. The office also provides oversight for IT student employment.

### INTRAMURAL AND RECREATIONAL SPORTS

Annually, more than 3,000 students participate in organized recreational sports activities, including extensive intramural and club sport programs. Other students participate in informal recreation activities. Ferris provides ample facilities for athletics and recreation, including a newly remodeled Student Recreation Center with pool, weight room, basketball and volleyball courts and an indoor track. You can also find a golf course, a sports complex including full and half-size ice rinks, additional basketball and volleyball courts, racquetball courts and indoor and outdoor tennis courts on campus.

### **KENDALL COLLEGE OF ART AND DESIGN (KCAD)**

Kendall College of Art and Design of Ferris State University (KCAD) was founded in 1928 by Helen M. Kendall, the second wife of nationally known Grand Rapids furniture designer David Wolcott Kendall. After 72 years of operations as a private conservatory college, KCAD merged with Ferris State University in the early 2000s.

Today, in partnership with Ferris State University, KCAD offers students an outstanding education in a broad range of professional pursuits in design, art and art history with the benefit of attending a public university.

Our faculty members are regionally and nationally known designers, artists and scholars in their own right who share their experience freely in the studio and beyond. Professors know their students by name and are invested in their success. KCAD's facilities provide well-resourced studios, classrooms, labs, workshops and exhibition spaces. Our technology is directly aligned with the systems and software used in the professional world.

### **MISSION**

As a college within Ferris State University, Kendall College of Art and Design prepares students for leadership in design, the visual arts and art history; provides innovative, collaborative education that fosters intellectual growth and individual creativity and promotes the ethical and civic responsibilities of artists and designers, locally and globally.

### VISION

As an innovator in art and design education, KCAD will cultivate a student-centered learning community that fuels the economy and transforms culture with creative leaders and critical thinkers applying global perspectives.

### **VALUES**

### **Student-Centered Learning**

KCAD will focus on supporting the whole student through life-long learning, removing barriers to education and increasing professional preparedness.

### **Diversity and Inclusion**

KCAD values a diversity of people and beliefs, promoting an inclusive, welcoming, supportive and open campus for all. Learn more about Diversity, Equity and Inclusion at KCAD.

### **Academic Excellence**

Through the combination of intensive classroom learning, faculty and staff development, real-world experience and internal resources, KCAD strives to educate students who solve problems, think critically and achieve their aspirations.

### Collaboration

KCAD fosters strong connections both within the institution and in the external community to create a depth and breadth of opportunities for students.

### **Ethical and Sustainable Community**

KCAD understands the critical need for financial, social and environmental sustainability. We also uphold the values of integrity, civility and respect for the KCAD community.

### **ACCREDITATIONS**

As part of Ferris State University, Kendall College of Art and Design is accredited by:

The Higher Learning Commission 230 South LaSalle Street, Suite 7-500 Chicago, IL 60604-1413 (800) 621-7440

Kendall College of Art and Design of Ferris State University is an accredited institutional member of: The National Association of Schools of Art and Design

11250 Roger Bacon Drive, Suite 21 Reston, VA 22090 (703) 437-0700

The Kendall College of Art and Design of Ferris State University Interior Design program is accredited by:

The Council for Interior Design Accreditation

206 Grandville SW Grand Rapids, MI 49503-2822 (616) 458-0400

The Kendall College of Art and Design of Ferris State University Master of Architecture Program is accredited by:

The National Architectural Accrediting Board 1101 Connecticut Avenue NW, Suite 410 Washington, DC 20036 (202) 783-2007

### **PROGRAMS**

Kendall College of Art and Design of Ferris State University is authorized under the laws of the State of Michigan to grant:

Associate of Arts in: **Associate of Fine Arts in:** 

**Design Studies Art History** Studio Arts

**Bachelor of Arts in:** 

**Art History** 

**Bachelor of Fine Arts in: Master of Architecture** 

Collaborative Design Master of Arts in Design

Digital Art and Design

Drawing (Teach out in progress, 23/24 program plan)

**Fashion Studies** 

Furniture Design (Teach out in progress, 20/21 program plan) **Graphic Design** 

Illustration

Industrial Design (Teach out in progress, 20/21 program plan) Interior Design

Life Sciences Pre-Medical Illustration

Metals and Jewelry Design (Teach out in progress,

20/21 program plan)

Painting (Teach out in progress, 23/24 program

plan)

Photography

Sculpture and Functional Art (Teach out in

progress, 23/24 program plan)

Studio Arts

**Master of Fine Arts in Painting** 

### **OFFICE OF MULTICULTURAL STUDENT SERVICES**

The Office of Multicultural Student Services (OMSS) promotes the intellectual understanding and appreciation of diversity, equity, inclusion and belonging by creating opportunities for learning and leadership development for the University community. In addition, the office provides meaningful support to assist in the transition, retention and graduation of underrepresented student populations.

The OMSS staff is committed to supporting students through five pillars of service:

**Advocacy** - OMSS makes every attempt to ensure that our students' college experiences are fair and as rewarding as possible by providing meaningful support.

**Leadership Development** - Through the Black Male Empowerment Network, OMSS provides opportunities for students to learn and develop important transferable skills that will assist them in becoming leaders on campus and in their future careers.

**Mentorship** - OMSS staff provides one-on-one guidance to students and organizations to encourage growth and development.

**Cultural Awareness** - OMSS sponsors a variety of programs, guest speakers and discussions to engage the campus community and facilitate student learning as it relates to multiculturalism and inclusion.

**College Access** - OMSS spreads awareness and creates a college-going culture to prospective middle and high school students through the federal and state funded MI GEAR UP/KCP College Day Program.

OMSS coordinates many cultural awareness events throughout the year, including but not limited to these events: Black Student Welcome, Conversations on Race, Open House, Hispanic Heritage Month Celebration, Native American Heritage Month Celebration, Dr. Martin Luther King Jr. Celebration, Black History Month Celebrations, Women's History Month Celebration, Asian American/Pacific Islander History Month Celebration, Pignic and OMSS Multicultural Graduate Recognition Program.

### **RETENTION AND STUDENT SUCCESS**

Retention and Student Success (RSS) supports the academic experience providing programming through the Associate Degree in Community Leadership, the Associate Degree in General Studies and services and resources to aid teaching, learning and timely degree completion. RSS actively contributes to the institutional culture and programmatic efforts aiding students' transition to the University community. Organized through RSS are the following departments, offices, services and initiatives: Academic Advising, Academic Literacies Center (Structured Learning Assistance, Tutoring, Writing), Academic Performance Solutions (APS), Academic Service Learning, Deliberative Dialogues, Developmental Curriculum, Educational Counseling and Disability Services, First-Generation Student Services, Faculty Center for Teaching and Learning and Media Production, Ferris State University Seminars (FSUS), Honors Program, MyDegree, Navigate, Perkins and the Tuition Incentive Program (TIP).

### **STUDENT AFFAIRS**

The Division of Student Affairs is committed to creating a campus environment that promotes student learning and positive, healthy and safe living experiences. This is accomplished through a variety of programs, services and activities for students through the following areas: Admissions, Birkam Health Center, Career and Professional Success, Commencement, David L. Eisler Center, Enrollment Services, Financial Aid, Housing & Residential Life, Institutional Research and Testing, Personal Counseling Center, Racquet and Fitness Center, Registrar's Office, Student Activities, Student Conduct, Student Employment, Student Life, Title IX Office, University Recreation, Veterans' Resource Center and the Vice President's Office. These areas contribute to the institution's mission of preparing students for leadership and involvement in an increasingly diverse, technologically sophisticated and complex global society by offering a broad range of programs, activities, professional development and leadership opportunities.

### STUDENT EMPLOYMENT

The Student Employment Office is located at the Prakken Building in Human Resources. Its goal is to assist students in finding part-time employment that will provide income while attending Ferris, as well as help them learn transitional skills that will benefit them upon graduation. There are over 2,000 student employees on campus every year. In addition to helping students find jobs on campus, The Student Employment Office participates in the Federal Community Service Work Study Program that allows students to work in community-based positions in the area such as at the local food pantry, as a reading tutor for local students or at the local recycling center. More information on Student Employment can be found at

http://www.ferris.edu/HTMLS/admision/financialaid/employment/index.htm.

Having a part-time job while going to school is a great way for students to interact with others, learn valuable job skills and earn some spending money to keep student loans to a minimum.

### **VETERAN RESOURCE CENTER (VRC)**

The Veteran Resource Center (VRC) at Ferris State University plays a vital role in supporting the academic and personal needs of veterans. As a hub operated by veterans for veterans, it offers an inclusive and welcoming environment. This center is not just limited to those who have served, but extends its services to active-duty personnel, reserve guard and their dependents, encompassing a broad range of individuals connected to the military.

Located in the new David L. Eisler Center within the CLACS office, the VRC is strategically placed for easy access. This central location ensures that all veterans and their dependents can easily find and utilize the resources available. The VRC is designed to be a versatile space, catering to various needs. It provides a conducive environment for studying, complete with computer and printer access. This is crucial for veterans who may be returning to an academic setting and need a dedicated space for their educational pursuits.

Additionally, the center serves as a social hub where veterans can relax and interact. The availability of coffee and other beverages creates a comfortable atmosphere for veterans to unwind and socialize between classes. This aspect of the VRC is important for fostering a sense of community and belonging among veterans, who often benefit from sharing experiences and support with peers who understand their unique perspectives and challenges.

Overall, the Veteran Resource Center at Ferris State University is a comprehensive facility, thoughtfully designed to meet the multifaceted needs of veterans and their dependents in the university setting.

### FERRIS BUILDINGS AND POINTS OF INTEREST

Arts and Sciences Commons (1996) - This building houses The College of Arts, Sciences and Education faculty and administrative offices, Retention & Student Success faculty and administrative offices, the Educational/Career Counseling and Disabilities Services offices, the Transfer Services Center, the Shimadzu Core Laboratory for Academic and Research Excellence and the Card/Riley Wildlife Education Center. The building also features "The Visionary," a mural - one of the largest of its type in the world - depicting the history of FSU. The Arts and Sciences Commons structure connects the Science and Starr Buildings.

**Automotive Center** (1956) - The Automotive Center (formerly Trade and Industrial Center) comprises the instructional and lecture facilities for Automotive Services, Automotive Management and Automotive Engineering Technology.

**Birkam Health Center** (1959) - This building houses the Birkam Health Center as well as the Personal Counseling Center to provide a wide variety of health care and mental health services. It is also the home to the Ferris Youth Initiative, our Collegiate Recovery and Wellness Center (CREW) and the Anti-Violence Alliance (AVA).

**Business Building** (1970) - The College of Business houses regular and team-based classrooms and computer labs (Mac, PC, Networking, Security and Imaging, Media and Production) as well as administrative and faculty offices. The facility also includes an auditorium that accommodates more than 200.

Card/Riley Conservation & Wildlife Education Center (2000) - The Card/Riley Conservation and Wildlife Education Center is a 5,000 square foot facility located on the ground floor of the Arts, Sciences and Education Commons building Room 011 on the Ferris State University campus in Big Rapids, Michigan. The primary function of the Card/Riley Conservation and Wildlife Education Center is to serve as an educational resource for Ferris State University students, K-12 school children and members of the greater Michigan community.

Center for Athletic Performance/Bulldog Arena (2022) - The Ewigleben Sports Complex was originally constructed in 1974 with the current volleyball arena added on in 1982, which now has been transformed into the Center for Athletic Performance. The new Bulldog Arena addition sits to the east side of the main concourse near both the existing Ewigleben Ice Arena and Wink Arena. Approximately 7,200 square feet of renovation work and the development of nearly 16,000 square feet of new construction comprises the Center for Athletic Performance and Bulldog Arena. The \$15.3 ml upgrade to the Bulldogs' athletic facilities includes a new and expanded strength and conditioning space, a new multipurpose arena and competition space for the volleyball program and practice area for other sports, additional and renovated locker room facilities along with team meeting spaces. Further, the project features a new connector and entrance to athletic facilities and renovations to offices and the sports medicine area.

**CENTER For Virtual Learning (CVL)** (2023) - The Center for Virtual Learning is the physical hub of the Ferris State learning metaverse, bringing students, educators and technology together virtually and physically as a community pursuing innovation and excellence in their fields of study. The CVL brings together some of the most in-demand, high-impact academic programs at Ferris State. From content creator to data analyst, game designer to cybersecurity expert, innovative educator to metaverse entrepreneur, these programs are developing students that will revolutionize our new hybrid world.

**Creative Arts Center** (1965) - This building houses the studios, classrooms and faculty offices needed for the Studio Arts in the College of Arts, Sciences and Education.

**David L. Eisler Center** (2015) - The DEC provides a wide variety of services and activities to meet the needs of students, faculty, staff and guests of the university. The center offers an updated, any time dining service with a retail component, Starbucks Coffee Shop, Ferris Outfitters/MyBulldog Service Center, Fine Arts Gallery, First Lady's Attic, several multi-purpose meeting rooms, a ballroom, commuter lounge and study lounge with computers and printing capabilities. Also, there are several lounges that provide comfortable areas for studying, relaxing and social engagement. Offices for student organizations include the Student Government of FSU, Entertainment Unlimited (programming board) and Veteran's Association. On the administrative side, the offices include the Dean of Student Life, Office of Student Conduct, Center for Student Involvement, Career and Professional Success, Catering Services, University Center, Veteran's Support, LGBTQ+ and TAC IT Solution Center.

**Ewigleben Sports Complex/Ice Arena** (1974) - This building is comprised of two indoor ice rinks and a recreational wing with facilities for intercollegiate hockey, recreational hockey and skating, basketball and volleyball, all completed in 1975. An addition completed in 1981 includes fitness and sports medicine facilities and a volleyball arena. The Ice Arena underwent a \$3.3-million-dollar renovation project in the Summer of 2008. New piping and chiller system were installed, along with new concrete floors in both ice surfaces. Additionally, all new boards and tempered glass were added, along with upgrades to all the locker rooms. The new "Bulldog Media/Meeting Room" was added in 2014.

Ferris Library for Information, Technology and Education (FLITE) (2001) - Located in the heart of the main campus, FLITE features a variety of work and study spaces, including an information commons, four instructional studios, seven seminar rooms, 49 individual and group study rooms, a reading room, an extended-hours study area during midterm and final exam periods and the Faculty Center for Teaching and Learning (FCTL) Learn Lab, all with wireless access capability. The building has a total seating capacity of 1,300 with access to 150 computers as well as laptops that can be checked out and used throughout the building. FLITE librarians teach instruction sessions at FLITE and in Ferris classrooms. Additionally, FLITE librarians bring library instruction to Ferris students around the state through face-to-face instruction and online through videoconferencing. FLITE is a U.S. Government Documents Depository, a Patent and Trademark Depository Library for Western Lower Michigan and a depository for the U.S. Bureau of the Census. FLITE is the home to several other university departments including the Faculty Center for Teaching and Learning, Media Production, the Office of Multicultural Student Services, the Jim Crow Museum of Racist Memorabilia, the Office of Research and Sponsored Programs and the Academic Literacies Center comprised of the University Writing Center and the Academic Support Center.

**First Lady's Attic** (2009) - Ferris State University is committed to providing opportunities for its students, including the chance to get professional clothing for a class presentation, internship or job interview. This is accomplished through the First Lady's Attic, a facility where Ferris students can receive professional outfits free of charge—and the clothes are theirs to keep. The First Lady's Attic, located on the lower level of the David L. Eisler Center, ensures that all Ferris students are dressed appropriately for success. The First Lady's Attic accepts professional clothing donations from alumni, staff and community members. The Diversity, Inclusion and Strategic Initiatives Office manages the Attic. For more information, please visit http://www.ferris.edu/flattic/.

**FSU Fine Art Gallery (1999)** - The Ferris State University Fine Art Gallery is dedicated to being an educational space for people to explore art, ideas and the human connection, driving change through creative collaborations and art exhibitions. The gallery presents exhibitions, publications and educational programs that explore diversity of concepts, cultures, medium and themes. The gallery provides stewardship to over 50 thousand pieces of art that make up the university permanent collections.

**G. Mennen Williams Auditorium** (1961) - This facility houses FSU's theater production area and serves as a major multipurpose auditorium for the FSU campus. With seating for 1,644, Williams Auditorium hosts musical, dramatic, cultural and convocation events throughout the year. It also is available for public rental use when scheduling allows.

Granger Center for Construction and HVACR (2003) - The Granger Center for Construction and HVACR continues as a state-of-the-art facility - an interactive learning center where all structural steel, process piping, mechanical systems and electrical systems are exposed and, where appropriate, accessible to students. The Center focuses on both theory and application. Its laboratory facilities provide a practical, "hands-on" experience using an extensive array of sophisticated up-to-date equipment devoted to testing and solving problems students are likely to encounter in the field. New equipment is brought into the HVACR labs on an annual basis while the Construction Management Program Computer labs just updated their computers to easily accommodate 3-D, 4-D and 5-D modeling.

Hagerman Pharmacy Building (1972) - Designed to support all on-campus operations of the College of Pharmacy; this building includes 5000 sq. ft. of well-equipped laboratories devoted to drug discovery research, specialized instructional spaces, state-of-the-art Anderson Family Sterile Compounding Laboratory, 4-room simulation suite and the Rowe Pharmacy Care Clinic. Additionally, an 1800's historical pharmacy exhibit complements the building's instructional and research facilities.

**Heavy Equipment Center (HEC)** (1987) - This 53,000-square-foot building accommodates students in the 1-, 2- and 4-year Heavy Equipment Technology programs. The HEC building is the largest facility in the country dedicated to educating and training graduates for entry into the heavy equipment industry workforce. Additionally, it is home to the Heavy Equipment Service Engineering Technology B.S. Degree, the only one of its kind in the U.S.

Interdisciplinary Resource Center (IRC) (1969) - This building contains one large lecture hall seating 120, five classrooms with state-of-the-art teaching technology seating 30-50, television studios, the School of Criminal Justice, the Ferris ROTC Program, the Center for Latin@ Studies and the Office of International Education. The IRC is connected to the College of Business building and features an Erbert and Gerbert's Sandwich Shop in the heart of a comfortable area where students can gather, study and relax between classes.

Jim Crow Museum - The Jim Crow Museum is a national and international resource for individuals and groups interested in learning more about race, race relations and racism. Located in the lower level of FLITE, the museum is this nation's largest publicly accessible collection of racial- and segregation-based artifacts. The museum is FREE to the public and features six exhibit areas—Who and What is Jim Crow, Jim Crow Violence, Jim Crow and Anti-Black Imagery, Battling Jim Crow Imagery, Attacking Jim Crow Segregation and Beyond Jim Crow. The museum also offers a comprehensive timeline of the African American experience in the United States. The timeline is divided into sections: Africa before Slavery, Slavery in America, Reconstruction, Jim Crow, Civil Rights and Post Civil Rights.

Regular hours are Tuesday through Friday from 12-5 p.m. To schedule a group tour, call (231) 591-5873 or at <a href="mailto:jimcrowmuseum@ferris.edu">jimcrowmuseum@ferris.edu</a>. Please refer to the calendar of events for availability. Visitors to the Jim Crow Museum are prohibited from photographing or video recording any portions of the museum. Exceptions to this policy can be made at the sole discretion of museum staff and might include special events, scholars who have arranged in advance of their visits and credentialed members of the press. Note: Because many of the museum's artifacts and media pieces contain explicit images of violence, nudity, offensive language and other mature themes, the museum is recommended for those 12 years of age and older.

**Katke Golf Course** (1974) - This course offers 21 holes of championship golf. The original 18-hole course is a par 72 measuring 6,967 yards from the Black tees, 6,317 from the Crimson tees, 5,648 from the Silver tees and 4,752 from the Gold tees.

Katke's award-winning practice facility features three regulation holes (#19, #20 and #21), 100,000 square feet of natural grass teeing space, six target greens, a short game area for pitching, chipping and bunker play and multiple putting greens.

The Ken Janke Sr. Golf Learning Center provides a learning environment for students, members and guests, featuring four Trackman Simulators, three heated hitting bays for simulated golf and weekly league play. The center also houses "The Michigan Golf Hall of Fame".

The Katke Clubhouse sits atop the highest point in Mecosta County with excellent views of the county to the west and of the FSU Campus to the east. The clubhouse provides full-service amenities including a fully stocked Golf Pro Shop, men's and women's locker rooms, Founders Grille, which features a variety of food and beverage options and a Multi-Purpose Room with seating for up to 50 guests, perfect for business meetings or small parties.

PGA Professional Staff is available daily, providing all the needed services for golf-outing events, tournament needs, golf instruction and clinics and custom club fitting. The golf course is conveniently located adjacent to the Holiday Inn Hotel.

McKessy House (1989) - McKessy House, resembling an Old English cottage on Cedar Street, north of Williams Auditorium, was purchased by Ferris State University in 1989 as a result of a generous gift from Gerald McKessy, a 1929 graduate of Ferris's college-preparatory program who went on to graduate from the Detroit College of Law in 1933. Mr. McKessy was a charter member of the President's Club, a Board of Directors of the Alumni Association and a recipient of the Distinguished Alumnus Award in 1971 for the generous donation of his time and talents to Ferris State University. Mr. McKessy donated stock, the proceeds of which were used to buy the house, storage barn and two acres that are now utilized as parking and additional Arts and Sciences classroom space. Mr. McKessy's gift also made it possible to remodel the house, which is currently occupied by the Office of the Vice President and General Counsel. This division is responsible for legal affairs, equal opportunity and labor relations.

Michigan Art Walk (1996) - The Michigan Art Walk on the Ferris State University Campus is a collection of paintings and sculptures of original artwork created by Michigan artists. The works have been installed throughout campus in public areas. The inaugural sculpture of the Michigan Art Walk, by Ann Arbor-based artist Barron Naegel, was installed in the fall of 1996. Also installed in the fall of 1996 were a wall sculpture by Daniel Roache, under the auspices of the Presidential Art Collection, and the main panel of Robert Barnum's "The Visionary," which depicts the history of Ferris State University. The unveiling of "Escape," an outdoor sculpture by R. Farrington Sharp, on October 17, 1997, continued the project, along with the side panels of "The Visionary" which were unveiled on February 20, 1998, completing Barnum's triptych. "Totem Stack," a sculpture by Ferndale artist Albert Young, was unveiled on May 7, 1998. "Muse" by Irina A. Koukhanova, was dedicated on November 19, 1998, and sculptor Fritz Olsen's "Ripples" was unveiled November 19, 1999. Lois Teicher's functional piece, "Bench with Three Deep Seats," was dedicated on June 14, 2000. "Ferris Arch," a limestone sculpture by Kenneth Thompson, was dedicated October 10, 2001. Mark Chatterley's "Journey to the Body Collective," a flying wall sculpture located in the reading room at FLITE, was dedicated on October 29, 2002. Robert Barnum's "Of Thought and Reason," a 130-foot-long, 10-foot-tall painting on canvas located in FLITE's Extended Study Area was unveiled on August 28, 2003. Ray Katz's "Celebration," a large-scale metal sculpture, was unveiled September 3, 2004. The "TO STRIVE, TO SEEK, TO FIND" sculpture is dedicated to the 125th anniversary of FSU. The sculpture was created in a partnership between Ferris Fine Arts and the campus Welding Engineering Technology Program and was funded under the FSU Festival of the Arts. Important comments, quotes or sayings about Ferris are cut into the figure from support plates redefining viewer response and increasing level of content. The Art Walk pieces, along with information about the artists, can be viewed at <a href="https://ferris.edu/artwalk/homepage.htm">https://ferris.edu/artwalk/homepage.htm</a>.

Michigan College of Optometry – One of the twenty-six North American institutions to offer the Doctor of Optometry (OD) degree, Michigan College of Optometry occupies a state-of-the-art 87,000 square foot building that was the University's first to earn Leadership in Energy and Environmental Design (LEED) Gold certification. The first floor of the building is home to the University Eye Center, providing full-scope and specialty eye health, vision and interdisciplinary care for patients from the community and around the state. The Dow Interactive Eye Learning Center on the third floor has 40 fully equipped examination lanes for students to learn and practice their skills as a future Doctor of Optometry. The classrooms and seminar rooms on the second floor contain modern, modular learning and study spaces.

Music Center (1962) - The Music Center is in the heart of the campus at the foot of the Carillon Clock Tower, between the FLITE Library and the Top Taggart Field football stadium. The Music Center features two large rehearsal rooms for several musical ensembles offered to students and community members. These musical groups include the Concert Band, Symphony Band, Summer Band, Pep Band, Jazz Band, Chamber Orchestra and Concert Choir. These large rehearsal rooms are equipped with state-of-the-art video and sound technology for instruction of a large variety of general education music courses available to all students, such as Music Appreciation, American Pop Music, Music Fundamentals, Music and Culture and Music in Film. There are also three practice rooms, each equipped with an acoustic piano, that are available to all students for individual and small group practice. A keyboard lab, with 15 full-sized digital pianos, provides state-of-the-art instruction for beginning piano classes. Music faculty offices are also located in the Music Center.

National Elastomer Center for Plastics and Rubber Technology (1987) - The Ferris Plastics and Rubber program is one of the largest and most respected undergraduate programs of its kind in the United States. The Plastics B.S. program was started in 1982 and continues to fill a great need in the growing plastics industry for technically trained personnel. Ferris graduates gain immediate status as recognized technical leaders. This innovative program provides students with a background that includes topics such as processing, material testing and properties and mold and product design. Classes emphasize hands-on learning, using the same type of equipment that is currently used in the industry. The plastics building was expanded in 1998 and renamed the "National Elastomer Center" to include educational space for the new rubber degrees. The rubber program is a unique educational experience with graduates being sought after by the rubber industry. Coursework follows the original plastics degree in processing, testing and design, but also includes rubber compounding. The plastics and rubber industry have shown support for the Ferris programs by sponsoring the construction of the Plastics Building in 1987 and the expansion in 1998 with funding for equipment and supplies, providing job experience by employing our students for summer internships and hiring our graduates.

**Presidential Art Collection** (1996) - Daniel Roache was chosen as the first contributor for a collection featuring commissioned works by Michigan artists honoring Ferris presidents. His aluminum, wall-mounted sculpture representing the seven (at that time) academic colleges hangs in the Williams Auditorium lobby. A bronze bust of President Byron Brophy by Midland sculptors James S. Hopfensperger and Joan Hopfensperger was dedicated on April 30, 1999. It is on display in the Ferris Library for Information, Technology and Education (FLITE).

**Quad Café** (2015) - The Quad Café includes eight different All-You-Care-To-Eat stations where cooks prepare fresh food. The Quad Café offers a variety of seating arrangements that include small individual areas as well as family-style seating, most with an outstanding view of the Robinson Quad. The Meal X-Change allows meal plan participants the opportunity to use one of their unlimited meal swipes for a quick meal to go during the weekday lunch service.

**Catering-** The award-winning Catering Division is in the David L. Eisler Center. Conferences, meetings, receptions and banquets can be hosted with customized menus. For more details call (231) 591-3685.

Racquet Facility (acquired in 1980) - The facility offers four indoor hard tennis courts, five outdoor hard courts, two indoor racquetball courts/wallyball courts, cardiovascular and strength training equipment, free weights, functional training space, tennis lessons, tennis/pickleball clinics and league programs, rental equipment and racquet stringing service. It also includes a dry sauna in each locker room. This facility serves intercollegiate athletes, the club tennis team, faculty/staff, students and the general public.

**Rock Café** (2023)—The newly renovated Rock Café offers nine different stations including a dedicated safe space for patrons with food allergies. The Rock Café offers a variety of seating arrangements including a reservable private dining room. With its location conveniently close to the many residential facilities, the Rock Café is a great place to enjoy a break from the hustle and bustle of academic life.

**Science Building** (1956) (Remodeled and expanded in 1967 and completely renovated in 1997) - This building provides teaching auditoria, classrooms and science laboratories for the College of Arts, Sciences and Education, as well as the Rawlinson Observatory, John and Rhea Smith Greenhouse and Reitz Reading Room.

**Starr Building** (1961) (Renovated in 1995, with frequent upgrades) - Students now enjoy state-of-the-art instructional equipment, multimedia labs, study rooms and lounges. It is FSU's largest general classroom building and, in addition to the classrooms, houses the Museum of Sexist Objects, Bulldog Radio and the Office of Transfer and Secondary School Partnerships.

**Student Convocation Center/Wink Arena** (1999) - This 42,000-square-foot facility, located adjacent to the Ewigleben Ice Arena, seats 2,400 and includes prime sections of chair-back seating. The building complex features an expanded lobby that adjoins the Ice Arena with a pro shop, concession stands and a display for the Bulldog Hall of Fame. This center serves as the home for the FSU men and women's basketball programs and is used for commencement ceremonies, major concerts and special events.

**Student Recreation Center** (1998) (Renovated in 2018) - The former HPE/Wink Arena building was remodeled and reopened August 30, 1998. The facility gives students, faculty, staff and community members a modern gymnasium, weight room, aerobic rooms, exercise machines, elevated track, 40-foot climbing wall and an indoor swimming pool.

**Swan Technical Center** (1966) (Completed renovation in 2018) - This building contains many classrooms and laboratories designed specifically for engineering and engineering-technology instruction. The building contains a large lecture hall in addition to the classrooms and laboratory spaces for the Architecture, EET/CNS, Manufacturing, Mechanical, Product Design and Welding programs.

Timme Center for Student Services (CSS) (1967) (Renovated 2002) - As the official "welcome center" for the University, the Timme Center for Student Services (CSS) serves as a one-stop service center in which students can register for classes, obtain financial aid and housing information, request transcripts and pay bills. Campus tours and visits for future students start and end here in the Timme Center. Highlights of Timme CSS include a glass atrium that extends the full height of the eastern side of the building and a second atrium facing State Street, providing natural sunlight and openness for the building. Formerly the campus library, the Timme CSS is a place of diversity, art, history and service. The first floor houses the Financial Aid and Student Financial Services offices; the offices of Admissions, Registrars, Enrollment Services, Academic Senate and Institutional Research are on the second floor. The third floor features a display of Ferris historical memorabilia, as well as houses the offices of the President, Provost & Vice President for Academic Affairs, Vice President for Student Affairs, Vice President for Diversity, Inclusion and Strategic Initiatives, VP for Governmental and External Affairs, VP for Administration and Finance and Testing. The combination of offices and services provides a wonderful welcome to all constituents in the middle of campus.

The Early Learning Center (1987 - Renovated 2023) - The Early Learning Center is housed in a brand new, state of the art, standalone building located on the west side of campus near the family townhouses. The center is a nationally accredited educational learning center providing programs for children of FSU students, faculty and staff. The Early Learning Center also serves as a laboratory setting which facilitates hands-on experiences for Ferris students preparing for future careers in education.

**Victor F. Spathelf Center for Allied Health** (1979) - This four-level structure contains the Dental Hygiene Clinic, specialized classrooms, laboratories and offices for the students, faculty and administration of the College of Health Professions.

# FERRIS STATE UNIVERSITY CALENDAR

# Fall Semester, 2023

Aug. 24-25 Late Registration
Aug. 28 Classes begin

Aug. 28-31 Drop/Add by 5:00 PM Thursday

Sept. 4 Labor Day - no classes Oct. 16 Mid-term grades due

Nov. 2 Last day for approved unqualified W grade

Nov. 22 Thanksgiving recess begins - class dismisses at noon

Nov. 26 Classes resume
Dec. 8 Last day of classes

Dec. 11 Examination week begins
Dec. 15 Last day of examination week

Dec. 15 Fall Commencement

Dec. 18 Final grades due by 1:00 PM

# Spring Semester, 2024

Jan. 4-5 Late Registration
Jan. 8 Classes begin

Jan. 8-11Drop/Add by 5:00 PM ThursdayJan. 15Martin Luther King Day - no classesMar. 2Spring recess begins - no classes

Mar. 4 Mid-term grades due

Mar. 11 Spring recess ends – classes resume

Mar. 21 Last day for approved unqualified W grade

Mar. 28 Mid-term break begins - no classes

Apr. 1 Classes resume
Apr. 26 Last day of classes

Apr. 29 Examination week begins
May 3 Last day of examination week
May 3-4 Spring Commencement
May 6 Final grades due by 1:00 PM

# Summer Semester, 2024

May 13 Late Registration
May 14 Classes begin

May 14-17 Drop/Add by 5:00 PM Friday May 27 Memorial Day - no classes

July 4Independence Day recess - no classesJuly 5Last day for approved unqualified W gradeAug. 7Last day of summer semester classes

Aug. 12 Final grades due by 1:00 PM

# **TELEPHONE NUMBERS (frequently used)**

The telephone number for the Ferris State University Call Center is (231) 591-2000; the telephone operator can assist you. Most colleges, departments and offices also have their own numbers. The toll-free number is (800) 433-7747. Some frequently called numbers are listed below:

Academic Deans' Offices	
College of Arts, Sciences and Education	591-3660
College of Business	591-2420
College of Engineering Technology	591-2890
College of Health Professions	591-2270
College of Pharmacy	591-3780
Kendall College of Art and Design	(616) 451-2787
Michigan College of Optometry at FSU	591-3706
Academic Services	
Extended and International Operations  Foreign State wide & Online (off campus and online offerings)	E01 2240
Ferris Statewide & Online (off-campus and online offerings).	
Office of International Education	
Retention and Student Success	591-2480
Student Services	
Admissions and Records	591-2100
Birkam Health Center	591-2614
Career and Professional Success	591-2685
Center for Student Involvement	591-2606
Financial Aid/Scholarships	591-8210
Institutional Research & Testing	591-3628
Orientation	591-3576
Residential Life (Housing)	591-3745
Student Employment	591-2012
Student Financial Services	591-3972
General	
Alumni Relations	591-2345
Athletic Department	591-2860
FLITE Library	591-3500
Public Safety	591-5000
University Advancement & Marketing	591-3815
David L. Eisler Center	591-5918
Kendall College of Art and Design	(616) 451-2787
Admissions	
College Counselor	(616) 259-1136
Enrollment Management	
Financial Aid	
Library	
Registrar	(616) 259-1104

2023-2024 FIRST-TIME FRESHMAN SCHOLARSHIPS					
<u>Scholarship</u>	# Awarded	Total Amount	Average Award		
Founder's	33	\$330,000	\$10,000		
President's	128	\$768,000	\$6,000		
Provost's	537	\$2,685,000	\$5,000		
Dean's	229	\$801,500	\$3,500		
Ferris Crimson	235	\$352,500	\$1,500		
Ferris Forward	432	\$432,000	\$1,000		

2023-2024 STATEWIDE & ONLINE SCHOLARSHIPS					
Scholarship	# Awarded	Total Amount	Average Award		
President's	2	\$12,000	\$6,000		
Provost's	4	\$20,000	\$5,000		
Dean's	5	\$17,500	\$3,500		
Ferris Crimson	2	\$3,000	\$1,500		
Ferris Forward	2	\$2,000	\$1,000		

### **FEDERAL**

Teacher Education Assistance for College and Higher Education Grant (TEACH) The Federal Pell Grant The Supplemental Educational Opportunity Grant Michigan Fostering Futures Scholarship

### STATE

KCP Future Faculty Fellowship Michigan Competitive Scholarship Michigan Nursing Grant Tuition Incentive Program (TIP)

GEAR UP Scholarship

# INSTITUTIONAL

Ability Based Scholarship Academic Opportunity Scholarship Athletic Grants (Individual Sports) COB Study Away Scholarship COB Leadership Scholarship College of Business Scholarship College of Ed Alumni Scholarship Community Based Scholarship CREW Scholarship COT Student Kickoff Award Dean's Scholarship

Doctor of Pharmacy Scholarship **EIO Statewide Blitz** 

**Entertainment Unlimited Scholarship** 

Ferris Grant Ferris Merit Grant Ferris NEXT Scholarship

# **INSTITUTIONAL Continued**

Ferris Relief Scholarship Ferris Support Grant

Ferris Youth Initiative Scholarship

Founder's Scholarship

FSU Native American Tuition Waiver

General Scholarship Get REAL Scholarship

Honors Residential Life Scholarship International Transfer Scholarship

Kelso-Battle Scholarship Kendall Assistance Grant Kendall Award of Excellence Kendall Merit Scholarship Kendall Next Scholarship Military Veteran's Scholarship MyPlace Study Abroad Scholarship

National Guard Grant

New Student Reception Scholarship Off-Campus Adult Learner Scholarship Off-Campus Transfer Achieve Scholarship

Phi Theta Kappa Scholarship President's Invitational Scholarship

President's Scholarship

PTM Scholarship S3OAR Scholarship

School of Nursing Scholarship

Skills USA Scholarship Spaghetti Bridge Competition Student Senator Scholarship

Study Abroad Scholarship Transfer Presidents Scholarship

Transfer Gold Scholarship

Transfer Crimson Scholarship Wade McCree Scholarship Wenrich Tuition Scholarship

# **GRANTS AND SCHOLARSHIPS**

1968 Football Scholarship

1999 GLIAC Football Champions

**AAPA Community Engagement** 

AAPA Scholarship

Abigail Smith Timme Endowed Scholarship

Academic Opportunity Renewal Advantage Technical Services

**AFSCME Local 1609** AITP CIS Scholarship

Alfred A Cramer Memorial Award

Alice & George Wales Hockey Allesee M\J Design Scholarship

Alphonso & Mary Aquirre

Alta Equipment Co Annual Scholarship Alumni Association Legacy Scholarship

Amer Assoc Of Htg,Ref,and A/C

**B&V Mechanical Endowed Scholarship** 

Baarman Family Endowed Scholarship

Bachelor of Integrative Study Bacon, Charles & Mary Annual

Barbara Chapman Int. Study Scholarship

Barbara Reuther Memorial Barnes & Noble Scholarship **Barton Malow Foundation** 

BBNA Food for Change Annual Scholarship

Beiermeister Family Endowed Scholarship Bentley Family Endowed Scholarship

Berkowicz & Easley Scholarship

Bernie Powers Memorial Scholarship

Beverly Russell Award

Big Rapids Garden Club Scholarship

Bill & Theresa Streeter Family

Bill And Lynn Scheible Scholarship

Bingman Scholarship

Biology Faculty & Staff Scholarship

Blanche Arnold Scholarship

Boochard Family FSU Scholarship

Amer Found Vision Awareness

American Photo Marketing Scholarship

American Soc Of Prof Estimator

American Subcontract Assoc

Amerikam Scholarship

Andrea Warfield Memorial Endowed Scholarship

Andrew Jeffrey CJ Scholarship

Anne Szabunia Memorial Scholarship

Antiqua Annual Scholarship

Arlo Steel Endowed Scholarship

Armock Mech Contr Endowed Scholarship Arnold & Carolyn Johnson Scholarship

Arnold & Isabel Kempton Endowed Scholarship

Atwell, LLC Surveying Annual Autoliv Ann Scholarship

AVB Endowed Scholarship

Bourdlais Endowed Scholarship

Bouwens, J&S Endowed Scholarship

Boyce Family Hockey Endowed Scholarship

Brackett, J Pharmacy Endowed Scholarship

Brayton Memorial Scholarship

Bremer, Duane E. Scholarship

Brian Chapman Memorial PGM Scholarship

Brian Tomczyk Memorial Scholarship

Bruce N. & Jean A. Parsons Endowed Scholarship

Brudy Memorial Pharmacy Scholarship **Buckingham Endowed Scholarship** 

Builders Exchange of GR & W MI

Building Bulldogs Endowed Scholarship

Bulldog Breakaway Endowed Scholarship

Bulldog Veteran Relief Fund Scholarship

Bumler Mechanical Endowed Scholarship

Bush Insurance Annual Scholarship Buss Endowed Scholarship

Bychinsky Endowed Scholarship

Byers, John & Polly Endowed Scholarship

C Alan Tressler Mem Scholarship

Call Family Scholarship

CAM - Don Purdie Scholarship

Canadian Lakes Endowed Scholarship Canadian Lakes Garden Club Scholarship

Candice Dunn Memorial Endowed Scholarship

Canteen Services Inc Scholarship Carl Mys Endowed Scholarship

Carney, Jeff & Jodi Endowed Scholarship

CAS Dean's Endowed

CAS Dean's Legacy Scholarship CCNA Certification Scholarship

Charles & Dorothy Peterson

Clare & Patsy Johnson Endowed

Clare Mugford R.N.

Clark, Liam Memorial Endowed Scholarship Class of 1967 Endowed PHR Scholarship Class of 69 Pharmacy Endowed Scholarship

Claucherty Scholarship Clifford and Charlotte Whitfie CMYK Endowed Scholarship

COB Dean's Annual

COB Study Away Scholarship Coles Family Scholarship

Collins/Collins Ekman Scholarship Const Tech & Mgmt Stu Comp

Charles & Kimberly Christmas Charles G. Jehnzen Basketball Charles Jehnzen Scholarship Charmaine Smith Scholarship

Chas. Hampton Memorial Endowed Scholarship

Chase Plastic Services Scholarship Chemical Bank Endowed Scholarship

CHP Empowerment Award Christopher D. Allmand Annual

Christopher Whalen Endowed Scholarship Cindy & Karl Linebaugh Scholarship

CIS Department Scholarship

D Hedgcock Endowed Scholarship D&P Pilgrim Endowed Scholarship D. Edwards Intercollegiate Scholarship

D.G. Garrett Endowed

Dacho & Ruth Dachoff Endowed
Dale & Tia Wilhelm Vlyball Endowed
Damari Family Endowed Scholarship
Daniel Topp Endowed Scholarship

Daniel Tyler Scholarship

Darlene Tiede Memorial Endowed Scholarship

Daudi Book Scholarship Davenport "Bulldog of the Year" Davich Optical Chain Annual

David & Carol Drake

David D Whalen Scholarship

David Greer Survey/Eng Scholarship David Hamilton Endowed Scholarship David Pao Endowed Scholarship

David Prior Scholarship

David W. Figg Endowed Scholarship

David Williamson Weld Endowed Scholarship

Dazzo, F & O Endowed Scholarship

DCCL Endowed Scholarship Deans Award for Excellence

Dee Cramer Inc Endowed Scholarship

Dee Kap Scholarship

Dehaan Endowed Scholarship Deiter Weiss Scholarship Delta Dental Foundation Delta Tau/Lambda Chi

Dempsey, Harry Jazz Band Scholarship

Detroit Colour Council Design

Dettloff, Rick & Lori
Dettman Family Endowed
Dewpoint Endowed Scholarship
Diane Malburg Endowed Scholarship
Dick Dolack Excellence Scholarship

Dirk Hoffius Scholarship

Doc Heeter Blueline Club Scholarship

Construction Management Scholarship

COP Morris Scholarship

Coppess FB Endowed Scholarship Cory Myrie Memorial Scholarship Coulter Family Endowed Scholarship

Craig & Tamara Amey Survey

Cramer, WD Endowed Scholarship Science Ed

CREW Scholarship Criminal Justice Annual Criminal Justice Class of 1983

**Cummings Scholarship** 

Dominic Ciaramitaro ISI Scholarship

Dommert, Douglas
Don Lowell Scholarship

Donald and E. Lyle Magee Scholarship

Donald Shreve Scholarship

Dougan, Robert Memorial Scholarship

Douglas Froelich Scholarship
Douglas Hagemann Scholarship
Dr Ian Mathison Endowed Scholarship
Dr. A. Duane Addleman Endowed
Dr. Adel Makki Stu Opp Annual
Dr. Bradlev & Mrs. Catherine T

Dr. Donald Newport Endowed Scholarship

Dr. Frank A. Muehlenbeck Memorial

Dr. Gabriel Memorial Endowed Scholarship

Dr. Henry R Racki Opt Scholarship Dr. Henry Reitz Endowed Scholarship Dr. Ian W. Mathison Fellowship

Dr. Jack Bennett Memorial Scholarship Dr. Lowell LeClair Endowed Scholarship

Dr. Matthew C. Chaney Student

Dr. Merrill R Murray Memorial Scholarship Dr. R. and R. Santer Endowed Scholarship Dr. Robert Carter Endowed Scholarship

Dr. Teresa K. Cook Accounting

Dr. Tim Brotherton Memorial Annl Scholarship

Dr. W. Marlene O'Hara Annual

Dr. Walter C. Betts Memorial Scholarship Dr. William A. Sederburg Scholarship

Dr. William Maher Annual

Dr. William Sakalauskas Scholarship Drake 3 Endowed Scholarship

Drake Family 2 Endowed Scholarship

Drake Family Scholarship
Dresner Foundation Annual
Drs. Deno & Nicholas Sellas Ph
Durst Family Endowed Scholarship

Dykstra Scholarship

### **GENERAL INFORMATION**

### EDUCATIONAL GRANTS AND SCHOLARSHIPS

E & S LaCross Endowed Scholarship
E-Commerce Marketing Scholarship
Ed and Louise Haik Endowed Scholarship
Ed Harris Memorial Honors Prog Scholarship
Educ Counseling & Disab Ann Scholarship
Edward Griffin Scholarship
Eekhoff Memorial Endowed Scholarship
Eileen McQuade Annual Scholarship
Elizabeth Keeney Scholarship
Ellen Haneline Health Prof.

Faculty Sponsored Student Dev Fairman Scholarship Falcone Memorial Scholarship Fenn, John & Lynda Surveying Ferris & Jean Leach Bio, Math, Ferris and Jean Leach Ferris Foundation Need-Based

Ferris Foundation Need-Based Ferris Foundation Opportunity FFA/Russel Moffett Scholarship First Generation Student Annua First Robotics Qualifying Scholarship Football Scholarship Annual Fortune/Morlock Memorial Scholarship

Fortune/Morlock Memorial Scholarship Foulkrod Foundation Endowed

Frances Friar Nursing Scholarship

Frank & Mildred Justin Endowed Scholarship

Frank Karas Endowed Scholarship

Frank Marra Memorial Endowed Scholarship

Frank Meech Endowed Scholarship Frankenmuth Ins Endowed Scholarship Fraser, T. Memorial Endowed Scholarship

Fred Taylor Memorial Scholarship

Emeriti Association Endowed Scholarship Ensign Family Endowed Scholarship Eric Bennett Memorial Endowed Scholarship Eric Young Welding Scholarship

Erin Groeb Memorial Endowed Scholarship

E-Sports Endowed Scholarship

Ewigleben Family Trust Endowed Scholarship

Ewigleben Scholarship

Excellence in Optometry Scholarship

Frederick Broemer Award Frederick W Kellogg Scholarship Frederickson, Phillip & Sylvia Freudenberg Nok Scholarship Friar Family Endowed Optometry Friar Family Endowed Scholarship

Friar Family Endowed Pharmacy Scholarship

Friar Pre-Prof Endowed Scholarship Friar, R Honorary Bio Scholarship Friends of Michigan State Fair

FSU Alumni & Friends Endowed Scholarship

FSU Alumni Softball Scholarship FSU Black Alumni Association A

FSU Blueline Club Hockey Endowed Scholarship

FSU Dining Service Scholarship FSU/GRCC Assist. Scholarship

FSU-GR Digital Animation/Game Scholarship

FSU-GR Digital Media Software FSU PR Champions Scholarship

Fund Evaluation Group Endowed Scholarship

FY Eisler Endowed Scholarship

G Storm Memorial Technical Teacher Ed Scholarship G&M Myran Endowed Scholarship G&P VanDyke Hockey Endowed Scholarship G. Franklin Ochs Endowed Scholarship Gary L Cousino Hockey Scholarship Gary Perelli Football Scholarship GCOM and GMAN Annual Scholarship Geff Reinke Endowed Scholarship Geodetic Designs. Inc

George & Kathryn Menoutes Scholarship George & Lia Kossaras Scholarship

George Bowlby Scholarship

George Holcomb Memorial Scholarship Gerace Construction Scholarship German Language/Culture Scholarship Gilbert Cobb Endowed Scholarship Gingrich, Elron "Ott" Scholarship Goosen, R.F. Endowed Scholarship Gordon Kamstra Mem Scholarship

GR Chapter Construction GR Endowed Scholarship

GR Furniture Designers Endowed Scholarship

GR Mental Health Practitioner

Grace Fleming Nursing Endowed Scholarship

Grand Rapids New Car Dealers Grandchildren of Robert Friar

Gregory Dreuth Memorial Scholarship Gustafson Family Endowed Scholarship Guzal Const Mgt Endowed Scholarship

H Glass Pharmacy Assist Fund

H S Die & Engineering Inc Scholarship

H.J. Lewis Musicians Endowed Scholarship

Hagerman Family Endowed

Hagerman Family Pharmacy Scholarship

Hamm Family Endowed Scholarship

Hammer's 4-C's Award Hancock Family Hockey

Hancock(Cramer), B&E Endowed Scholarship

Hancock, B&E Endowed Scholarship Hancock, Lambda Endowed Scholarship Hanna-Morse Endowed Scholarship Hare Family Endowed Scholarship

Harley Halsted Scholarship

Harper Wildern Pharmacy Scholarship Harris, Ed S. Oppty Endowed Scholarship

Harry Larson Memorial Scholarship Harry Melling Memorial Scholarship Harry Swartz Pharmacy Admin Award Haveman, J & B Endowed Scholarship

Haworth KCAD Scholarship

Hedrick Associates Endowed Scholarship

Industrial Design Scholarship Information Security and Intel Insurance Alumni Endowed Scholarship International Student Emg Scholarship

J & C Duddles Endowed

J B Mccormick Scholarship

J Swears Courage Scholarship

J&J Giroux Endowed Scholarship

J&K Shane Arch Endowed Scholarship

J&K Shane Endowed Scholarship

J&S Compton Endowed Scholarship

J.E. Christie Scholarship

J.R. Newton Scholarship

Jack and Betty (Erler) Bates F

Jack Lebarre Scholarship

Jack Newcombe Scholarship

Jack Pierson Legal Aspects Sur

James & Christine Jacobs

James & Georgia Nicholas Endowed

James & Katy Moore HP Annual

James B Turner Endowed Scholarship

James Bolthouse Memorial Scholarship

James D & Katy Moore Surveying

Jan Vonk Endowed Scholarship

Japanese Parents Book Scholarship

Jawad, Nazih Rx Endowed Scholarship

Jean Elder Endowed

Jeffries, S. Pharmacy Endowed Scholarship

Jenny Jacobs Softball Scholarship

Jerry & Mary Ford Scholarship

Helen Ferris Vartan Scholarship Helen Popovich Scholarship

Helsing Men's CC/Track Scholarship Henry Tschappat Memorial Endowed Henry/Jones Endowed Scholarship

Hinkley & Casselman Endowed Scholarship

History BA Annual Scholarship

Hoexum Scholarship

Hogan Dr Nancy Endowed Scholarship Holland-Whelan Endowed Scholarship Holton, E & D Endowed Scholarship Home Builders Assoc of GR Endo Hon. John P. O'Brien Memorial Horn, Gary & Jean Annual

Hospitality Mgmt Alumni Endowed Hospitality Mgmt Scholarship Howard J. Hulsman Scholarship Howard Stross Veterans Scholarship Howard, Irene, & Michael Price

**Hubert & Marion Motry** 

Hurst Mechanical Endowed Scholarship

HVACR-Htg, Vent, A/C, Ref Endowed Scholarship

International Student Scholarship

Intational Student Ambass Endowed Scholarship

Invest in Knowledge

Jerry and Glad Scoby Endowed Scholarship

Jessica Nagle-Wilson Scholarship

Jim Farrell Mem Endowed Scholarship

Jimmie & Marlene Rodgers Scholarship

Joan E. Totten Scholarship

Joan Nelson Scholarship

Joanne E. Kozarek Memorial End

Joel Lloyd Memorial Endowed Scholarship Johansen, Paul R Endw Scholarship

John and Mary Garvelink Endowed

John Baylis Football

John Celestino Endowed Scholarship

John Ladd Math Scholarship

John M. Sebold Memorial Scholarship

John McNamara Memorial Endowed Scholarship

John Newell Scholarship

John P Nelson Endowed Scholarship

John R Smith Memorial Endowed Lead Scholarship

Johnson, N&I Endowed Scholarship

Jolaine Reirson Draugalis Scholarship

Jordain Scholarship Jordan Scholarship

Joseph S. Mikols Endowed Scholarship

Joseph Sasaki Endowed Scholarship

Juran, Joseph M. Endowed

Justin Hermes Ann Scholarship

### **GENERAL INFORMATION**

### EDUCATIONAL GRANTS AND SCHOLARSHIPS

K & R Miller Family Endowed Scholarship

K&C Roth Endowed Scholarship Kadlec Endowed Scholarship

Kalinowski Family Leadership Endowed Scholarship

Kamptner, E Opportunity Endowed Scholarship

Kane, MW Memorial Endowed Scholarship

Karen Boochard Social Work

Karl E Huffman Family Endowed Scholarship

Kathleen & Edward Lunt

Kathleen and Edward Lunt E CHP

Kauzlarich/Campana Family Ann

KCAD General Scholarship

KCAD MArch Formation Scholarship

Kelso Battle Scholarship

Kem-Tec Survey EES Bench Endowed Scholarship

L. Wolgast Endowed Scholarship

Labroff Scholarship

Lacks Enterprises Inc

Languages and Lit Annual Scholarship

Larabel Family Endowed Scholarship

Lavern Curtis Scholarship

Leadership Mecosta Endowed Scholarship

Leon & Jerena Keys Family

Leonard Johnson Disc Sports

Leonardos Family Endowed Scholarship

Lerner & Harrison Endowed Scholarship

Leslie Osborn Family

M & J Bigford PGM Scholarship

M & M Surveying Engineering

M & S Goldsmith Endowed

M & S Nawrocki Endowed

M Sobh Endowed Scholarship

Machining Competition Annual Scholarship

MacIver Family Endowed Scholarship

Mahida Surveying Scholarship

Malik Kingsby Endowed Scholarship

Manhard Surveying Ann Scholarship

Manuf & Quality Engineer Scholarship

Marco Family Foundation Scholarship

Mardell L. Grant Endowed Scholarship

Marriott Golf Scholarship

Martin J Wozniak Endowed Scholarship

Martin Luther King Jr/Alpha Ph

Mary Ann Hashimi Memorial Scholarship

Mary C Feindt Surveying Scholarship

Mary Lou Washatka

Mary Mccorriston Child Dev Scholarship

Mary T Creswell Scholarship

Mathison Legacy Endowed Scholarship

Mathmatics Faculty & Staff Scholarship

Matt Lichtle Scholarship

Maude Bigford Honors Scholarship

Ken & Christine Bailey

Ken Schmitigal Annual Scholarship

Kendall Joe Withers Scholarship

Kendall M Alten Memorial Scholarship

Kendall Rizzi Memorial Scholarship

Kendall What Scholarship

Kenneth Spoerk Memorial Scholarship

Khaqendra Thapa Surveying Scholarship

K-Mart Pharmacy Scholarship

Knoth Family Endowed Scholarship

Korean Students Scholarship

Kozal and Baker Scholarship

Krayer Des Endowed Scholarship

Krieser, Minnie Hart Endowed Scholarship

Kurt Hellthaler Memorial Scholarship

Lewis And Lewis Scholarship

Library Student Employee Scholarship

Lincoln Family Endowed Scholarship

Linebaugh Annual Scholarship

Lloyd C Zill Scholarship

Lon C. Green Annual Scholarship

Louis & Angeline Burg Scholarship

Louis V. Kleinstiver Scholarship

Love Swim Scholarship

Lyman, R & M Endowed Scholarship

Lynn & Gary Trimarco

McLoughlin Family Endowed Scholarship

McNish, Dolores Endowed Scholarship

MCO Alumni Endowed Scholarship

MCO Family Endowed Scholarship

Mechanical Svc. Cont. Am. Scholarship

Mecosta County Development Cor

Meeuwenberg, L&P Endowed Scholarship

Megan Hurst Endowed Scholarship

Meijer Pre-Senior Scholarship

Melissa Divietri Annual Scholarship

MGMT Dept. Annual Scholarship

MI Assoc Prof Ins Agent Ann

MI Chaptr Air/Cond Contractors

MI Fdn Vision Aware Endowed Scholarship

Mich Mechanical Contractor Scholarship

Mich Printing Week Assoc Scholarship

Michelle A. Bellavance Endowed Scholarship

Michigan Garden Clubs, INC Scholarship

Michigan PGA Endowed Scholarship

Mickey Shapiro Opportunity Endowed Scholarship

Mike Shira Health Syst Mgt Scholarship

Millard & Ida Quinlan Scholarship

Minnie Mould Marsh Scholarship

MMTC-West Manuf. Council Ann

Momentum Charter Endowed Scholarship

Maude Korstange Scholarship McCandless, Ryan Memorial Endowed MCERF Scholarship

NA Heat-Air Cond Scholarship
Nawrocki Pharmacy Endowed Scholarship
Newell Family Football Annual
Newell Johnson Memorial Endowed Scholarship
Newhouse Jones Hockey Endowed Scholarship
Ngoh, Lucy & Fabian Endowed Scholarship
Ngoh,L & F Int Health Care Scholarship
Nickels, Edward & Barbara

O B Davenport Scholarship
Oakes-Hall Fine Arts Endowed Scholarship
O'Brien-Quy Scholarship
Oldfield Family Education
Oliver H. Evans Endowed Scholarship
Opportunity Ferris Cares-COB
Opportunity Ferris Cares - CHP
Opportunity Ferris Cares CET
Opportunity Ferris Cares MCO

P&R Seaman Endowed Scholarship
P. Kearns Education Annual
Papo & Stewart Printing Mgmt
Patricia Berry Int Eng Scholarship
Patrick J. O'Hare Endowed Scholarship
Patti Smeelink Annual
Paul and Cathy Boyer Scholarship
Paul and Leane Blake Scholarship
Paul E Borton Memorial Scholarship
Pearcy, Wes & Shelly Endowed Scholarship
Pepsi Perseverance Endowed Scholarship
Perio Study Club Hygiene Annual
Perkins Goldberg Family Endowed Scholarship
Peterson, Norman ICT Annual
PGM Alumni Scholarship

Quality Air Annual Scholarship

R & L Friar Social Sci Annual
R&M Beadle Endowed Scholarship
R.E. Hurst Endowed Scholarship
R.J. Campbell Endowed Scholarship
R.L. Shaw HVACR Endowed Scholarship
Randy & Nancy Phelps Endowed Scholarship
Raymond Kenyon Scholarship
Reed City FSU Dist Alumni Scholarship
Reginald & Vivian Sharkey Scholarship
Rettell Family Annual Scholarship

Moore, Jerry & Joyce PGM Mukundan, Sarangapani Annual Mulder Furniture Design Scholarship

Nicolas Sanchez Annual Scholarship Norm & Helen Bennett Scholarship Norman O. Levardsen Memorial E Norris and Irene Johnson Scholarship North Mich Road Commission Scholarship Northern Chapter MSPS Nursing Development-Endowed Scholarship

Opportunity Ferris Cares Pharmacy
Opportunity Ferris Cares Scholarship
Opportunity Ferris Cares-CAS
OptiMed Specialty Endowed Scholarship
Orville Hoffman Scholarship
Ostrander Memorial Endowed Scholarship
Otto Kamptner Memorial Endowed Scholarship
Outer Drive Hospital Aux Scholarship

PGM S.A. Senior Awards
Pharmacy Alumni Scholarship
Pharmacy Forward Scholarship
Phillips Family Endowed Scholarship
Physical Sciences Faculty & Staff
Pinnacle Group Inc Endowed Scholarship
Plastics & Polymer Eng Tech
Pole Family Endowed Scholarship
Postema Pre-Law Endowed Scholarship
Preuss-Britton HS Dual Enrolled
Prism Writing Annual Contest
Proctor Family Endowed Scholarship
Pulte, WJ Constr Endowed Scholarship
Puterbaugh Scholarship

Robert Brand Memorial Scholarship Robert Burtch Scholarship

Robert Bishop Hockey

Robert Ewigleben DCCL Endowed Robert Scranton Family Scholarship Robert Van Hoven Scholarship Robert Williams Scholarship

Robert/Jean Olson Memorial Scholarship Robinson Dental Hygiene Endowed Scholarship Robinson, Dewaine & Jana Endowed Scholarship

### **GENERAL INFORMATION**

### EDUCATIONAL GRANTS AND SCHOLARSHIPS

Rhein Chemie Scholarship

Richard & Dawn Antonini Endowed Scholarship

Richard & Ruth Santer Veterans

Richard Hunter Envir Educ Scholarship

Richard Johnson Endowed Scholarship

Richard L. Shaw Football Endowed

Richard Sturm Memorial Scholarship

Richard Veazey Scholarship

Rick Rodenhouse Memorial Scholarship

Rising Star Annual Scholarship

Ritchie Memorial Vica Scholship

Rite-Aid Scholarship

RL Shaw/FM Jones

RLA Opportunity Annual Scholarship

Rob Jackson Extra Credit Scholarship

Robert & Frances Friar Scholarship

Robert A. Sieb Endowed Scholarship

Robert and Barbara Martin Family

Robert Bergelin Scholarship

Samuels, Wendy Jim Endowed Scholarship

Sanborn, Michael Endowed Scholarship

Santa Zawaideh Trib Annual Scholarship Scheible Hockey Endowed Scholarship

School Leadership Institute

School of Nursing Scholarship

Scott E Sanders Endowed Scholarship

Scott Jeffries Memorial Scholarship

Scott Schultz Excellence Scholarship

Scott Whitener Memorial Scholarship

Seaman's Mechanical Endowed Scholarship

Sedine Family Endowed Scholarship

Seifferlein & Lusk Scholarship

Shilander, R & N Endowed Scholarship

Shilander, Robert Endowed Scholarship

Size Reduction Don Maynard Annual

Smith, Brett Hockey Endowed Scholarship

Smith/Taylor/Malloy Scholarship

Social Work Emeriti & Faculty

Somerville, D Endowed Scholarship

Spayde Family Pharmacy Endowed Scholarship

Rockford Const Endowed Scholarship

Roger/Debra Card Wildlife Scholarship

Rolland L Hicks Endowed Scholarship

Roller, J&V Fam Endowed Scholarship

RoMan Mfg/IRCO Auto Endowed Scholarship

Roof Family Endowed Scholarship

Root, W&N Endowed Scholarship

Rothe Biology Scholarship

Roubal, Vizina Family Endowed Scholarship

Rought Surveying Scholarship

Rowe Pharm D/MBA

Ruby MacNeill Endowed Scholarship

Rumsey Memorial Scholarship

Runners Memorial Scholarship

Russell & Avis Gerber Endowed Scholarship

Russell G Merithew Scholarship

Ruth and Ken Hicks Football

Ruth L Shattuck Scholarship

Ryan Matthew Clark Annual Scholarship

Spectrum Health Endowed Scholarship

Stan Dean Memorial Endowed Scholarship

Staples Endowed Scholarship

Statewide & Online Endowed Scholarship

Statewide Fast Track Scholarship

Stauffer, MG & PW Academic Endowed

Stechschulte Printing Scholarship

Stephen E. Martin Memorial Scholarship

Stephenson Surv Ann Scholarship

Steve M Brown Endowed Scholarship

Stewart Endowed Scholarship

Strohkirch Scholarship

Student Economic Asst Endowed Scholarship

Student Hardship Fund

Study Abroad Endowed Scholarship

Susan & Ernest Wenger Endowed Scholarship

Susan & William Jones Endowed Scholarship

Susan Greene Memorial Scholarship

Susan Marie Edwards Scholarship

Suzanne Pilat Eberle Endowed Scholarship

T&G Govette Endowed Scholarship

T&J Woiderski Endowed Scholarship

T&T Town Endowed Scholarship

T.J. Amick Memorial Scholarship

Taggart & Lisa Town Scholarship
Teahen, R DCCL Endowed Scholarship

Technology in Optometry

Ted Kuzma Annual Football

Tedesco/Rowe Family Endowed Scholarship

Tenney, Robert N. Endowed Scholarship

Terry Nerbonne CJ

Terry Skoglund Memorial Endowed Scholarship

Thomas Reuther Scholarship

Thomas Sobota Memorial Scholarship

Thompson Foundation Scholarship

Thumb Eleven Endowed Scholarship

Tim Roberts Scholarship

Tingley And Associates Scholarship

Todd and Tami Jacobs Scholarship

Todd Wenzel Automotive Endowed

Tom & Molly Charles Scholarship

Tony Ferguson Endowed Scholarship

Totten Family Hockey Endowed Scholarship

TowerPinkster Int. Design Scholarship

Theta Alpha Sigma Scholarship
Thomas & JoAnn Walsh Endowed Scholarship
Thomas & Marcia Scholler
Thomas E Johnston Memorial Scholarship
Thomas Mehl Endowed Scholarship

Trace & Veronica Tandy/Great W
Transfer Academic Excellence Scholarship
Travis, Stuart & Linda DECA
Trevor Slot Endowed

UA Local 85 Plum, Steam & HVAC

Van Diepenbos, M&L Endowed Scholarship Vanden Bos Family Endowed Vanderlaan Leadership Award VanSteenberg Endowed Scholarship

W C Judon Scholarship
W E Dengler Pharmacy Scholarship
W J Stevenson Scholarship
W S Garrison Living Scholarship
W&R Sanders Scholarship
W.D. Cramer Endowed Scholarship
W.F. Adrian Endowed Scholarship
Walton and Barbara Piggott Scholarship
Warren and Beverly Parker Scholarship
Watson Family Endowed Scholarship
Weeks-Larkin Optometry Scholarship
Welding Competition Scholarship
Weller Family Found Scholarship

Young Leadership Scholarship Young, W & B Endowed Scholarship Young/Behler Young Endowed Scholarship

Zakov Family Scholarship

Wendal Leroy Endowed

Violet Gambotto Endowed Scholarship Virkler Family Acctg Endowed Scholarship Vision Serv Plan Academic Scholarship

West MI Mech Contractors Scholarship
West Michigan Credit Union Scholarship
West Michigan Opportunity Endowed Scholarship
Whalen, John Memorial Endowed Scholarship
Whalen-Rex Memorial Endowed Scholarship
Whitehead Memorial Scholarship
Whitney HCS Competition Endowed Scholarship
Whitney HCS Entrepreneurial
Wildern Family Scholarship
William Donahue Scholarship
William Merle Morris Endowed Scholarship
Williams, G. Mennen Endowed Scholarship
Woolpert LLP Scholarship
William "Bill" Scott Roh Supt Endowed Scholarship
Wurzer Memorial Endowed Scholarship

# **GENERAL INFORMATION**

# **EDUCATIONAL GRANTS AND SCHOLARSHIPS**

Abigail Timme Endowed Student Loan Fund

Alden W. Brown Student Loan Fund

Alma Lidell Tufveson Memorial Loan Fund

Alumni Student Loan Fund

Arthur E. Ormsbee Memorial Loan Fund

Asian Student Loan

Augusta Taisey Memorial Loan Fund

Bush Memorial Loan Campbell Loan

Carlisle Memorial Fund

Carlton G. Ferris Student Loan Fund Charles E. Schell Foundation Loan Fund Charles S. Neithercut Student Loan Fund College of Business Memorial Loan Fund

Dingman, William E. Loan Discretionary Loan Fund Donald Rankin Loan

Dr. Glenn Bond Memorial Loan Fund Dr. Henry Lowsma Memorial Loan Fund Dr. Ralph Pino Memorial Loan Fund Earl H. McCormick Memorial Loan Fund

Fern & William Brown Loan Fund Fern R. Holden Student Loan Fund

France Vedder Loan

Francis R. Piper Loan Fund

Fred W. Swan Memorial Student Assistance Fund

George Berden Loan

Geraldine MacGregor Loan Fund Gerrit Masselink Memorial Loan Fund

Graphic Art Loan Fund Heinonen Memorial Loan Helena Paris Loan Fund

Jay Oviatt Pharmacy Student Loan Fund

Kappa Alpha Psi Loan

Kenneth Spoerk Memorial Loan Fund Kuhlman & Greene Memorial Loan Labroff Business Assistance Loan

Lee Cookson Loan

Lithocrafters and Bookcrafters Loan Fund

Louis Fishman Loan Louis Legg Loan

M. Louis Fishman Memorial Loan Fund Max E. Smith Memorial Loan Fund

Michigan Pest Control Loan

MI Federation of Women's Clubs Student Loan

Nancy Ingall Memorial Loan Fund Orville Plank Memorial Loan Fund

Pharmacy Alumni Loan Pharmacy Emergency Loan

Ralston M. Wylie Student Loan Fund Raymond and Vida Sines Memorial Fund Raymond W. Starr Student Loan Fund

Regina L. Stevenson Holt Memorial Loan Fund

Richard Faber Loan

Robert and Gertrude Burns Memorial Loan Fund

Roger Allen Student Assistance Fund Ronald M. Solomon Memorial Loan Fund

Special Loan Fund

Steve Bordano Memorial Loan Fund

Trippensee Memorial Loan

Vandercook Loan Victor Spathelf Loan

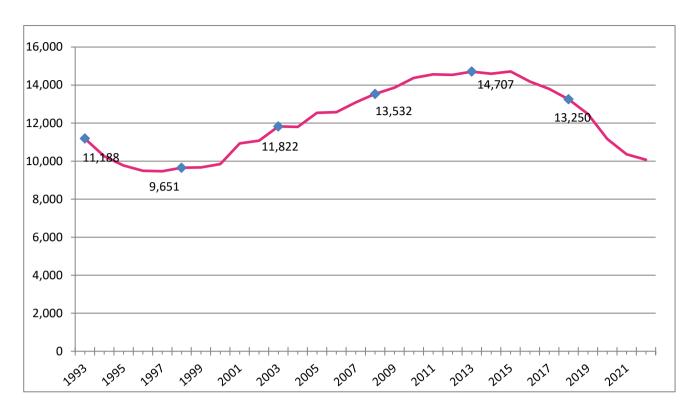
Walter Armbruster Memorial Loan Fund Walter H. Gillette Memorial Loan Fund Whalen-Rex Endowed Scholarship William C. Moore Memorial Loan Fund

William Lane Memorial Loan

William O. Wolfinger Memorial Loan Fund Wolverine Club Student Loan Fund

# **ENROLLMENT**

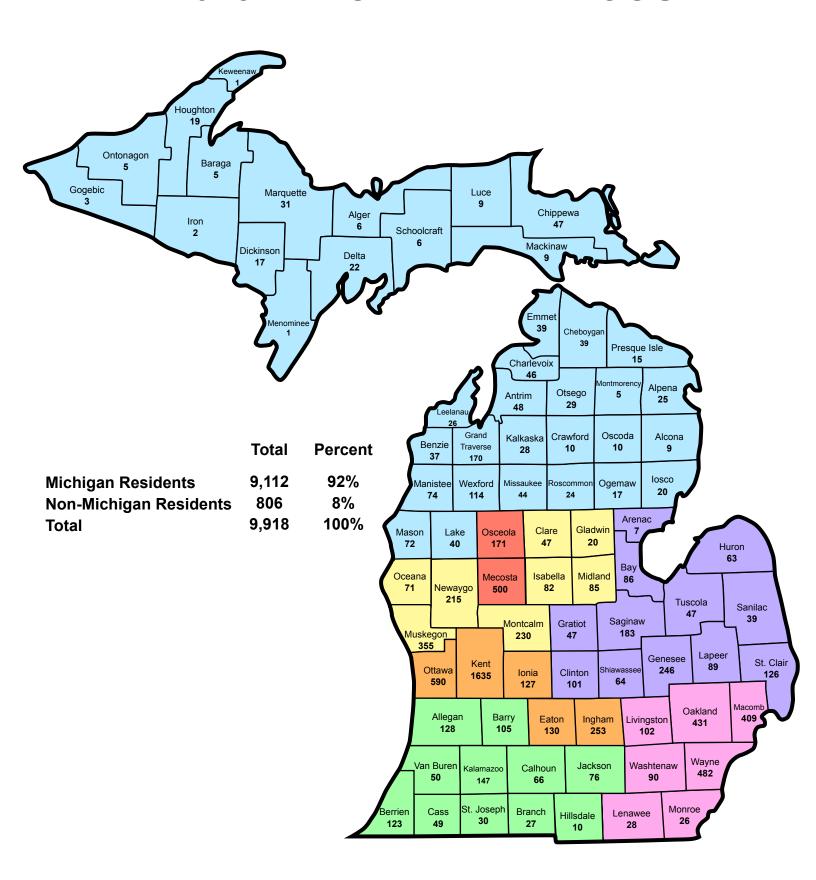
# **TOTAL HEADCOUNT ENROLLMENT**



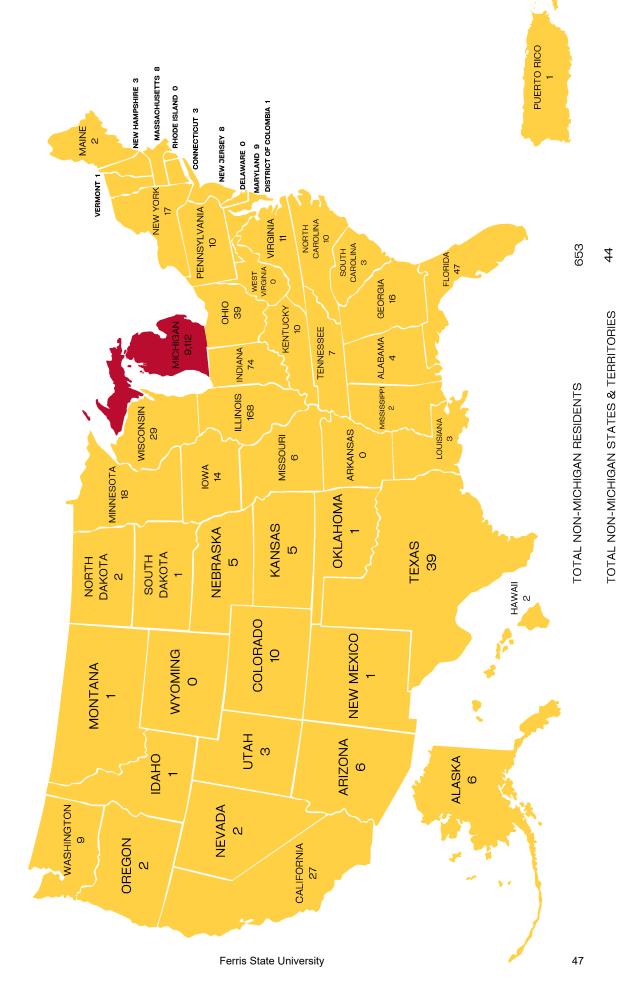
# **FALL ENROLLMENT 1993 - 2023**

1993	11,188	2009	13,865
1994	10,258	2010	14,381
1995	9,767	2011	14,560
1996	9,495	2012	14,533
1997	9,468	2013	14,707
1998	9,651	2014	14,600
1999	9,668	2015	14,715
2000	9,847	2016	14,187
2001	10,930	2017	13,798
2002	11,074	2018	13,250
2003	11,822	2019	12,472
2004	11,803	2020	11,165
2005	12,540	2021	10,361
2006	12,575	2022	10,072
2007	13,087	2023	9,918
2008	13,532		

# **FALL 2023 ENROLLMENT BY COUNTY**



# FALL 2023 ENROLLMENT BY STATE



**ENROLLMENT** 

# **FALL 2023 MICHIGAN ENROLLMENT BY COUNTY**

Alcona	9	Lake	40
Alger	6	Lapeer	89
Allegan	128	Leelanau	26
Alpena	25	Lenawee	28
Antrim	48	Livingston	102
Arenac	7	Luce	9
Baraga	5	Mackinac	9
Barry	105	Macomb	409
Bay	86	Manistee	74
Benzie	37	Marquette	31
Berrien	123	Mason	72
Branch	27	Mecosta	500
Calhoun	66	Menominee	1
Cass	49	Midland	85
Charlevoix	46	Missaukee	44
Cheboygan	39	Monroe	26
Chippewa	47	Montcalm	230
Clare	47	Montmorency	5
Clinton	101	Muskegon	355
Crawford	10	Newaygo	215
Delta	22	Oakland	431
Dickinson	17	Oceana	71
Eaton	130	Ogemaw	17
Emmet	39	Ontonagon	5
Genesee	246	Osceola	171
Gladwin	20	Oscoda	10
Gogebic	3	Otsego	29
Grand Traverse	170	Ottawa	590
Gratiot	47	Presque Isle	15
Hillsdale	10	Roscommon	24
Houghton	19	Saginaw	183
Huron	63	Sanilac	39
Ingham	253	Schoolcraft	6
Ionia	127	Shiawassee	64
losco	20	St. Clair	126
Iron	2	St. Joseph	30
Isabella	82	Tuscola	47
Jackson	76	Van Buren	50
Kalamazoo	147	Washtenaw	90
Kalkaska	28	Wayne	482
Kent	1,635	Wexford	114
Keweenaw	1		
		TOTAL	9,112

# **FALL 2023 ENROLLMENT BY STATE & BY COUNTRY**

# **NON-MICHIGAN STUDENTS BY STATE AND TERRITORIES**

Α	labama	4	Illinois	168	Nebraska	5	Rhode Island	0
Α	laska	6	Indiana	74	Nevada	2	South Carolina	3
Α	rizona	6	lowa	14	New Hampshire	3	South Dakota	0
Α	rkansas	0	Kansas	5	New Jersey	8	Tennessee	7
С	alifornia	27	Kentucky	10	New Mexico	1	Texas	39
С	olorado	10	Louisiana	3	New York	17	Utah	3
С	onnecticut	3	Maine	2	North Carolina	10	Vermont	1
D	elaware	0	Maryland	9	North Dakota	2	Virginia	11
D	istrict of Columbia	1	Massachusetts	8	Ohio	39	Virgin Islands	0
F	orida	47	Minnesota	18	Oklahoma	1	Washington	9
G	eorgia	16	Mississippi	2	Oregon	2	West Virginia	0
Н	awaii	2	Missouri	6	Pennsylvania	10	Wisconsin	29
lc	laho	0	Montana	1	Puerto Rico	1	Wyoming	0
							Unidentified	8

TOTAL STATES AND TERRITORIES 44

653

TOTAL

# INTERNATIONAL STUDENTS BY COUNTRY

<u>Africa</u>	<u>15</u>	Japan	5	<u>Europe</u>	<u>15</u>	Mexico	5
Botswana	1	India	19	Czech Republic	1	Saint Kitts And Nevis	1
Ethiopia	7	Jordan	1	Belgium	1	Haiti	1
Ghana	1	Kuwait	1	German Demo Repub	1	South America	<u>3</u>
Madagascar	1	Nepal	3	Italy	1	Brazil	3
Malawi	1	Pakistan	5	Netherlands	5	<u>Unidentified</u>	<u>1</u>
Malaysia	1	Philippines	1	Portugal	1		
Nigeria	2	Saudi Arabia	1	Romania	1		
Zimbabwe	1	South Korea	5	Russia	1		
<u>Asia</u>	<u>65</u>	Qatar	1	Sweden	2		
Azerbaijan	3	Taiwan	1	United Kingdom	1		
Bahrain	2	Vietnam	5	North America	<u>52</u>		
China	12	<u>Australia</u>	<u>2</u>	Canada	45		

TOTAL 153

TOTAL COUNTRIES 39

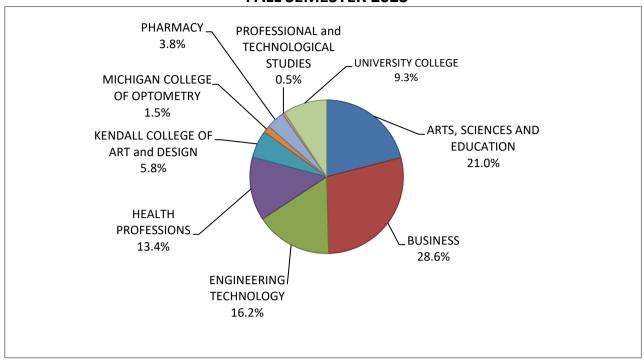
# 5-YEAR ENROLLMENT BY COLLEGE FALL SEMESTER

COLLEGE	<u>2019-20</u>	2020-21	2021-22	<u>2022-23</u>	2023-24
ARTS & SCIENCES	1,706	2,238			
ARTS, SCIENCES AND EDUCATION			2,162	2,160	2,084
BUSINESS	2,157	3,365	3,063	2,939	2,834
EDUCATION & HUMAN SERVICES *	2,052				
ENGINEERING TECHNOLOGY	2,024	1,852	1,733	1,660	1,602
HEALTH PROFESSIONS	1,707	1,531	1,434	1,371	1,328
KENDALL COLLEGE OF ART & DESIGN	875	721	630	565	577
MICHIGAN COLLEGE OF OPTOMETRY	146	145	146	144	144
PHARMACY	533	495	473	437	378
PROFESSIONAL & TECHNOLOGICAL STUDIES	90	103	77	75	51
UNIVERSITY COLLEGE	1,182	715	643	721	920
TOTAL	12,472	11,165	10,361	10,072	9,918

<sup>\*</sup>Effective Fall 2020, the College of Education & Human Services was closed.

Programs and students were moved to Arts, Sciences and Education and Business.

# PERCENT OF STUDENTS BY COLLEGE FALL SEMESTER 2023

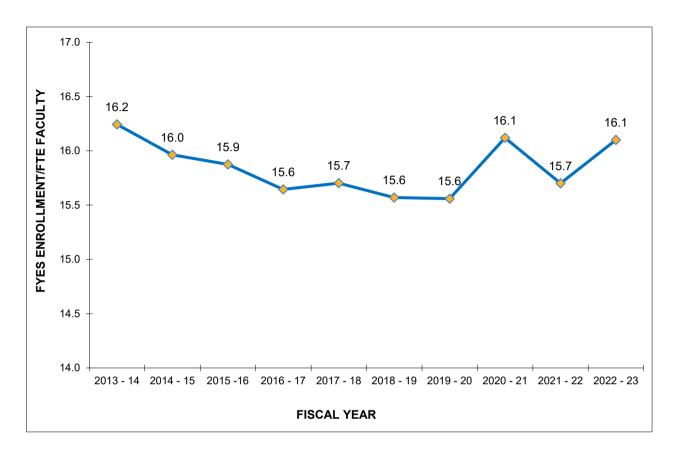


# STUDENT ENROLLMENT BY COLLEGE

ARTS, SCIENCES AND EDUCATION	2,084
BUSINESS	2,834
ENGINEERING TECHNOLOGY	1,602
HEALTH PROFESSIONS	1,328
KENDALL COLLEGE OF ART and DESIGN	577
MICHIGAN COLLEGE OF OPTOMETRY	144
PHARMACY	378
PROFESSIONAL and TECHNOLOGICAL STUDIES	51
UNIVERSITY COLLEGE	920
TOTAL	9,918

# FULL-YEAR EQUATED STUDENT (FYES) ENROLLMENT PER FULL-TIME EQUATED (FTE) FACULTY

2013 - 14 to 2022 - 23



# **STUDENT - FACULTY RATIO**

	<u>FYES</u>	FTE	RATIO
2013 - 14	12,142	747.53	16.2
2014 - 15	12,131	759.96	16.0
2015 -16	12,125	763.79	15.9
2016 - 17	11,636	743.76	15.6
2017 - 18	11,251	716.51	15.7
2018 - 19	10,758	690.98	15.6
2019 - 20	10,195	655.23	15.6
2020 - 21	9,294	576.56	16.1
2021 - 22	8,607	547.32	15.7
2022 - 23	8,480	527.82	16.1

Source: State of Michigan HEIDI Database, Budget Office

# ENROLLMENT SUMMARY FALL 2023

	FULL-TIME		PART-	TIME	TOTAL
UNDERGRADUATE STUDENTS	6,542	73%	2,398	27%	8,940
GRADUATE STUDENTS	133	33%	272	67%	405
GRADUATE PROFESSIONAL PRACTICE	511	98%	11	2%	522
DOCTORATE STUDENTS	50	98%	1	2%	51
ALL STUDENTS	7,236	73%	2,682	27%	9,918
	<u>ME</u>	·N	<u>won</u>	1FN	TOTAL
TOTAL FULL-TIME	3,346	46%	3,890	54%	7,236
TOTAL PART-TIME	1,236	46%	1,446	54%	2,682
TOTALS	4,582	46%	5,336	54%	9,918
	.,		-,	, .	- ,-
w	FALL 2		FALL 2		FALL 2023
FTIAC'S * (First Time In Any College)	1,4:		1,7		1,606
DUAL ENROLLED CONTINUING	91		14		186
DUAL ENROLLED FTIAC	316		433		631
READMITS	34		28		235
TRANSFERS	84		795		735
GRAD/PROFESSIONAL ADMIT	24		283		271
CONTINUING	7,10 5		6,385 4		6,249 5
GUEST TOTAL	10,3		10,072		9,918
TOTAL	10,3	.01	10,0		9,918
NEW FRESHMEN (FTIAC'S)	FALL 2		FALL 2		FALL 2023
APPLIED (completed applications)	10,4		12,123		9,448
ADMITTED	8,8		10,672		7,623
ENROLLED	1,4		1,7		1,606
RATIO of ENROLLED to ADMITTED	0.16		0.1	.6	0.21
	FALL 2	<u> 2021</u>	FALL 2	2022	<b>FALL 2023</b>
TOTAL	10,3	61	10,0	72	9,918
ON-LINE	73	7	65	4	616
KENDALL	63	0	56	5	577
OFF-CAMPUS	1,2	21	1,0	31	835
BIG RAPIDS	7,7	73	7,83	22	7,890
IN RESIDENCE HALLS	2,4	48	2,3	40	2,444
IN APARTMENTS	43		43		434
IN SUITES	29	6	30	0	324
COMMUTERS	4,599		4,746		4,688

<sup>\*</sup> Includes all students, F-T, P-T, degree-seeking and non-degree-seeking.

# Enrollment Summary by College On/Off/On-Line/Kendall & Gender

Callaga		Fall 2022			Fall 2023	
College	Female	Male	Total	Female	Male	Total
Arts, Sciences and Education	1,589	571	2,160	1,483	601	2,084
On-Campus	1,331	534	1,865	1,246	551	1,797
Off-Campus	226	18	244	190	16	206
On-Line	32	19	51	47	34	81
Produces	1 4 264	4.670	2.020	4 240	4.645	2.024
Business	1,261	1,678	2,939	1,219	1,615	2,834
On-Campus	840	1,306	2,146	851	1,282	2,133
Off-Campus	298	266	564	239	212	451
On-Line	123	106	229	129	121	250
Engineering Technology	209	1,451	1,660	205	1,397	1,602
On-Campus	181	1,244	1,425	174	1,209	1,383
Off-Campus	23	123	146	28	112	140
On-Line	5	84	89	3	76	79
	•					
Health Professions	1,221	150	1,371	1,196	132	1,328
On-Campus	936	102	1,038	996	97	1,093
Off-Campus	34	14	48	24	5	29
On-Line	251	34	285	176	30	206
-		T	1			1
Kendall College Of Art and Design	427	138	565	419	158	577
Kendall	427	138	565	419	158	577
Michigan College Of Optometry	99	45	144	93	51	144
On-Campus	99	45	144	93	51	144
On-Campus	33	45	144	93	31	144
Pharmacy	269	168	437	232	146	378
On-Campus	269	168	437	232	146	378
	•					
Professional & Technological Studies	49	26	75	32	19	51
On-Campus	29	17	46	27	15	42
Off-Campus	20	9	29	5	4	9
University College	427	294	721	457	463	920
	427	294	721	<b>457</b>	463	920
On-Campus	427	<u> </u>	/21	437	403	320
University Total	5,551	4,521	10,072	5,336	4,582	9,918
On-Campus	4,112	3,710	7,822	4,076	3,814	7,890
Off-Campus	601	430	1,031	486	349	835
On-Line	411	243	654	355	261	616
Kendall	427	138	565	419	158	577

# ARTS, SCIENCES AND EDUCATION

	FULL-1	ГІМЕ	PART-1	ГІМЕ	TOTAL
JNDERGRADUATE STUDENTS	1,609	84%	313	16%	1,922
GRADUATE STUDENTS	47	29%	115	71%	162
ILL STUDENTS	1,656	79%	428	21%	2,084
	<u>ME</u>		WOM		<u>TOTAL</u>
TOTAL FULL-TIME	465	28%	1,191	72%	1,656
TOTAL PART-TIME	136	32%	292	68%	428
OTALS	601	29%	1,483	71%	2,084
TIACIS * (First Time In Apy College)	FALL 2		FALL 2		FALL 2023
FTIAC'S * (First Time In Any College)		376 74		467 65	369 58
READMITS		74 105			
TRANSFERS		195		241	229
CONTINUING		1,516		1,387	1,428
GUEST		1		0	0
OTAL		2,162		2,160	2,084
RESHMEN	FALL 2	2021	FALL 2	2022	FALL 2023
APPLIED		2,825	· · · · · · · · · · · · · · · · · · ·	4,365	3,420
AT F LILLU		2,650		4,303 3,913	2,785
ADMITTED	BUSINESS	2,030			
ADMITTED	BUSINESS				TOTAL
			<u>PART-</u> 1 661		<u>TOTAL</u> 2,713
UNDERGRADUATE STUDENTS	BUSINESS FULL-1	ГІМЕ	PART-1	<u> FIME</u>	
INDERGRADUATE STUDENTS FRADUATE STUDENTS	BUSINESS FULL-1 2,052	гім <u>е</u> 76%	<u>PART-</u> 661	П <b>МЕ</b> 24%	2,713
JNDERGRADUATE STUDENTS GRADUATE STUDENTS	BUSINESS  FULL-1 2,052 43 2,095	ГІМЕ 76% 36% 74%	<u>PART-</u> 1 661 78 739	FIME 24% 64% 26%	2,713 121 2,834
UNDERGRADUATE STUDENTS GRADUATE STUDENTS ALL STUDENTS	BUSINESS  FULL-1 2,052 43 2,095	ГІМЕ 76% 36% 74%	PART-1 661 78 739	FIME 24% 64% 26%	2,713 121 2,834 <u>TOTAL</u>
UNDERGRADUATE STUDENTS GRADUATE STUDENTS ALL STUDENTS FOTAL FULL-TIME	BUSINESS  FULL-1 2,052 43 2,095	76% 36% 74% N 59%	PART-1 661 78 739 WOM 865	FIME  24% 64% 26%  IEN  41%	2,713 121 2,834 <u>TOTAL</u> 2,095
INDERGRADUATE STUDENTS GRADUATE STUDENTS ILL STUDENTS OTAL FULL-TIME OTAL PART-TIME	BUSINESS  FULL-1 2,052 43 2,095  ME 1,230 385	76% 36% 74% N 59% 52%	PART-1 661 78 739 <u>WOM</u> 865 354	7IME 24% 64% 26% 1EN 41% 48%	2,713 121 2,834 TOTAL 2,095 739
INDERGRADUATE STUDENTS GRADUATE STUDENTS ALL STUDENTS OTAL FULL-TIME OTAL PART-TIME	BUSINESS  FULL-1 2,052 43 2,095	76% 36% 74% N 59%	PART-1 661 78 739 WOM 865	FIME  24% 64% 26%  IEN  41%	2,713 121 2,834 <u>TOTAL</u> 2,095
UNDERGRADUATE STUDENTS GRADUATE STUDENTS ALL STUDENTS COTAL FULL-TIME COTAL PART-TIME	BUSINESS  FULL-1 2,052 43 2,095  ME 1,230 385 1,615	76% 36% 74% N 59% 52% 57%	PART-1 661 78 739  WOM 865 354 1,219	11ME 24% 64% 26% 1EN 41% 48% 43%	2,713 121 2,834 TOTAL 2,095 739 2,834
UNDERGRADUATE STUDENTS GRADUATE STUDENTS ALL STUDENTS  FOTAL FULL-TIME FOTAL PART-TIME FOTALS	BUSINESS  FULL-1 2,052 43 2,095  ME 1,230 385	76% 36% 74% N 59% 52% 57%	PART-1 661 78 739 <u>WOM</u> 865 354	11ME 24% 64% 26% 1EN 41% 48% 43%	2,713 121 2,834 TOTAL 2,095 739
UNDERGRADUATE STUDENTS GRADUATE STUDENTS ALL STUDENTS  FOTAL FULL-TIME FOTAL PART-TIME FOTALS  CTIAC'S * (First Time In Any College)	BUSINESS  FULL-1 2,052 43 2,095  ME 1,230 385 1,615	76% 36% 74% N 59% 52% 57%	PART-1 661 78 739  WOM 865 354 1,219	11ME 24% 64% 26% 11EN 41% 48% 43%	2,713 121 2,834 TOTAL 2,095 739 2,834 FALL 2023
UNDERGRADUATE STUDENTS STADUATE STUDENTS ALL STUDENTS  OTAL FULL-TIME OTAL PART-TIME OTALS  TIAC'S * (First Time In Any College)	BUSINESS  FULL-1 2,052 43 2,095  ME 1,230 385 1,615	76% 36% 74% N 59% 52% 57%	PART-1 661 78 739  WOM 865 354 1,219	71ME  24% 64% 26%  1EN 41% 48% 43%	2,713 121 2,834 TOTAL 2,095 739 2,834 FALL 2023 492
UNDERGRADUATE STUDENTS STADUATE STUDENTS ALL STUDENTS  OTAL FULL-TIME OTAL PART-TIME OTALS  TIAC'S * (First Time In Any College) SEADMITS STANSFERS	BUSINESS  FULL-1 2,052 43 2,095  ME 1,230 385 1,615	76% 36% 74%  N 59% 52% 57%  2021 384 118 348	PART-1 661 78 739  WON 865 354 1,219	71ME  24% 64% 26%  1EN  41% 48% 43%  2022  503 99	2,713 121 2,834 TOTAL 2,095 739 2,834 FALL 2023 492 72
UNDERGRADUATE STUDENTS STADUATE STUDENTS ALL STUDENTS  OTAL FULL-TIME OTAL PART-TIME OTALS  TIAC'S * (First Time In Any College) SEADMITS RANSFERS CONTINUING	BUSINESS  FULL-1 2,052 43 2,095  ME 1,230 385 1,615	76% 36% 74% N 59% 52% 57% 2021 384 118	PART-1 661 78 739  WON 865 354 1,219	24% 64% 26%  1EN 41% 48% 43%  2022 503 99 320	2,713 121 2,834 TOTAL 2,095 739 2,834 FALL 2023 492 72 315
UNDERGRADUATE STUDENTS GRADUATE STUDENTS GLIL STUDENTS  OTAL FULL-TIME OTAL PART-TIME OTALS  TIAC'S * (First Time In Any College) GEADMITS GRANSFERS GONTINUING GUEST	### BUSINESS    FULL-1	76% 36% 74%  N 59% 52% 57%  2021 384 118 348 2,213	PART-1 661 78 739  WON 865 354 1,219	24% 64% 26%  1EN 41% 48% 43%  2022 503 99 320 2,017	2,713 121 2,834 TOTAL 2,095 739 2,834 FALL 2023 492 72 315 1,955
UNDERGRADUATE STUDENTS GRADUATE STUDENTS GRADUATE STUDENTS GRADUATE STUDENTS GOTAL FULL-TIME GOTAL PART-TIME GOTALS GRADUATE STUDENTS GRANSFERS GONTINUING GUEST GOTAL	BUSINESS  FULL-1 2,052 43 2,095  ME 1,230 385 1,615	76% 36% 74%  N 59% 52% 57%  2021 384 118 348 2,213 0 3,063	PART-1 661 78 739  WON 865 354 1,219	24% 64% 26%  1EN 41% 48% 43%  2022 503 99 320 2,017 0 2,939	2,713 121 2,834  TOTAL 2,095 739 2,834  FALL 2023 492 72 315 1,955 0 2,834
UNDERGRADUATE STUDENTS GRADUATE STUDENTS ALL STUDENTS  FOTAL FULL-TIME FOTAL PART-TIME FOTALS  FTIAC'S * (First Time In Any College) READMITS FRANSFERS CONTINUING GUEST FOTAL	### BUSINESS    FULL-1	76% 36% 74% N 59% 52% 57% 2021 384 118 348 2,213 0 3,063	PART-1 661 78 739  WON 865 354 1,219  FALL 2	EIME  24% 64% 26%  EEN  41% 48% 43%  EO22  503 99 320 2,017 0 2,939	2,713 121 2,834  TOTAL 2,095 739 2,834  FALL 2023 492 72 315 1,955 0 2,834
UNDERGRADUATE STUDENTS GRADUATE STUDENTS ALL STUDENTS  FOTAL FULL-TIME FOTAL PART-TIME FOTALS  FILAC'S * (First Time In Any College) READMITS FRANSFERS CONTINUING GUEST FOTAL	### BUSINESS    FULL-1	76% 36% 74%  N 59% 52% 57%  2021 384 118 348 2,213 0 3,063	PART-1 661 78 739  WOM 865 354 1,219  FALL 2	24% 64% 26%  1EN 41% 48% 43%  2022 503 99 320 2,017 0 2,939	2,713 121 2,834  TOTAL 2,095 739 2,834  FALL 2023 492 72 315 1,955 0 2,834

<sup>\*</sup> Includes F-T and P-T FTIACS

# **ENGINEERING TECHNOLOGY**

	FULL-T	<u>FULL-TIME</u>		PART-TIME	
UNDERGRADUATE STUDENTS	1,309	82%	293	18%	1,602
ALL STUDENTS	1,309	82%	293	18%	1,602
	MEI	N	wow	IEN	TOTAL
TOTAL FULL-TIME	1,140	<del>-</del> 87%	169	13%	1,309
TOTAL PART-TIME	257	88%	36	12%	293
TOTALS	1,397	87%	205	13%	1,602
	FALL 2	021	FALL 2	022	FALL 2023
FTIAC'S * (First Time In Any College)	<del></del>	261		302	296
READMITS		52		30	21
TRANSFERS		152		162	133
CONTINUING	1	1,268		1,166	1,152
GUEST	-	0	•	0	0
TOTAL	1	1,733	:	1,660	1,602
FRESHMEN	FALL 2	021	FALL 2	022	FALL 2023
APPLIED		<u>021</u> 1,147		<u>.022</u> 1,202	1,039
AFFLIED	1	1,14/			785
ADMAITTED		040			
ADMITTED	HEALTH PROFESS			1,025	
UNDERGRADUATE STUDENTS	<u>FULL-T</u> 1,004	IONS IIME 82%	<u>PART-</u> 1 227	F <u>IME</u> 18%	<u>TOTAL</u> 1,231
JNDERGRADUATE STUDENTS GRADUATE STUDENTS	<b>FULL-T</b> 1,004 22	IONS **IME** 82% 23%	<u>PART-1</u> 227 75	F <mark>IME</mark> 18% 77%	<u>TOTAL</u> 1,231 97
JNDERGRADUATE STUDENTS GRADUATE STUDENTS	<u>FULL-T</u> 1,004	IONS IIME 82%	<u>PART-</u> 1 227	F <u>IME</u> 18%	<u>TOTAL</u> 1,231
UNDERGRADUATE STUDENTS GRADUATE STUDENTS	<b>FULL-T</b> 1,004 22	IONS  **IME**  82%  23%  77%	<u>PART-1</u> 227 75	TIME 18% 77% 23%	TOTAL 1,231 97 1,328
UNDERGRADUATE STUDENTS GRADUATE STUDENTS ALL STUDENTS	FULL-T 1,004 22 1,026	IONS IME  82% 23% 77%	PART-1 227 75 302  WON 933	TIME  18%  77%  23%  IEN  91%	TOTAL 1,231 97 1,328 TOTAL 1,026
UNDERGRADUATE STUDENTS GRADUATE STUDENTS ALL STUDENTS FOTAL FULL-TIME FOTAL PART-TIME	FULL-T 1,004 22 1,026 MEI 93 39	N 9% 13%	PART-1 227 75 302  WOM 933 263	18% 77% 23%  IEN 91% 87%	TOTAL 1,231 97 1,328 TOTAL 1,026 302
UNDERGRADUATE STUDENTS GRADUATE STUDENTS ALL STUDENTS FOTAL FULL-TIME FOTAL PART-TIME	FULL-T 1,004 22 1,026 MEI	1ONS  1IME  82% 23% 77%	PART-1 227 75 302  WON 933	TIME  18%  77%  23%  IEN  91%	TOTAL 1,231 97 1,328 TOTAL 1,026
UNDERGRADUATE STUDENTS GRADUATE STUDENTS ALL STUDENTS  FOTAL FULL-TIME FOTAL PART-TIME FOTALS	FULL-T 1,004 22 1,026 MEI 93 39	N 9% 13% 10%	PART-1 227 75 302  WOM 933 263	18% 77% 23% IEN 91% 87% 90%	TOTAL  1,231 97 1,328  TOTAL 1,026 302 1,328
UNDERGRADUATE STUDENTS GRADUATE STUDENTS ALL STUDENTS  FOTAL FULL-TIME FOTAL PART-TIME FOTALS  FTIAC'S * (First Time In Any College)	FULL-T 1,004 22 1,026  MEI 93 39 132	N 9% 13% 10% 021 188	PART-1 227 75 302  WON 933 263 1,196	18% 77% 23%  IEN 91% 87% 90%	TOTAL  1,231 97 1,328  TOTAL 1,026 302 1,328  FALL 2023 276
JINDERGRADUATE STUDENTS GRADUATE STUDENTS ALL STUDENTS  FOTAL FULL-TIME FOTAL PART-TIME FOTALS  FTIAC'S * (First Time In Any College) READMITS	FULL-T 1,004 22 1,026  MEI 93 39 132	10NS  **IME  **82%  23%  77%  **N  9%  13%  10%  **O21  188  76	PART-1 227 75 302  WON 933 263 1,196	18% 77% 23%  IEN 91% 87% 90%	TOTAL  1,231 97 1,328  TOTAL  1,026 302 1,328  FALL 2023 276 54
UNDERGRADUATE STUDENTS GRADUATE STUDENTS ALL STUDENTS  FOTAL FULL-TIME FOTAL PART-TIME FOTALS  FTIAC'S * (First Time In Any College) READMITS	FULL-T 1,004 22 1,026 MEI 93 39 132	N 9% 13% 10% 021 188 76 153	PART-1 227 75 302  WON 933 263 1,196	18% 77% 23%  1EN 91% 87% 90%  022 289 61 127	TOTAL  1,231 97 1,328  TOTAL  1,026 302 1,328  FALL 2023 276 54 119
JINDERGRADUATE STUDENTS GRADUATE STUDENTS ALL STUDENTS  FOTAL FULL-TIME FOTAL PART-TIME FOTALS  FTIAC'S * (First Time In Any College) READMITS FRANSFERS CONTINUING	FULL-T 1,004 22 1,026 MEI 93 39 132	9% 13% 10% 188 76 153 1,017	PART-1 227 75 302  WON 933 263 1,196	18% 77% 23%  1EN 91% 87% 90%  022 289 61 127 894	TOTAL  1,231 97 1,328  TOTAL  1,026 302 1,328  FALL 2023 276 54 119 879
UNDERGRADUATE STUDENTS GRADUATE STUDENTS ALL STUDENTS  FOTAL FULL-TIME FOTAL PART-TIME FOTALS  FTIAC'S * (First Time In Any College) READMITS FRANSFERS CONTINUING	FULL-T 1,004 22 1,026  MEI 93 39 132	9% 13% 10% 188 76 153 1,017 0	PART-1 227 75 302  WON 933 263 1,196	18% 77% 23%  1EN 91% 87% 90%  022 289 61 127 894 0	TOTAL  1,231 97 1,328  TOTAL  1,026 302 1,328  FALL 2023 276 54 119
UNDERGRADUATE STUDENTS GRADUATE STUDENTS ALL STUDENTS  TOTAL FULL-TIME TOTAL PART-TIME TOTALS  ETIAC'S * (First Time In Any College) READMITS TRANSFERS CONTINUING GUEST	FULL-T 1,004 22 1,026  MEI 93 39 132	9% 13% 10% 188 76 153 1,017	PART-1 227 75 302  WON 933 263 1,196	18% 77% 23%  1EN 91% 87% 90%  022 289 61 127 894	TOTAL  1,231 97 1,328  TOTAL  1,026 302 1,328  FALL 2023 276 54 119 879
	FULL-T 1,004 22 1,026  MEI 93 39 132	9% 13% 10%  021 188 76 153 1,017 0 1,434	PART-1 227 75 302  WON 933 263 1,196	18% 77% 23%  1EN 91% 87% 90%  022 289 61 127 894 0 1,371	TOTAL  1,231 97 1,328  TOTAL  1,026 302 1,328  FALL 2023 276 54 119 879 0
UNDERGRADUATE STUDENTS GRADUATE STUDENTS ALL STUDENTS  TOTAL FULL-TIME TOTAL PART-TIME TOTALS  FTIAC'S * (First Time In Any College) READMITS TRANSFERS CONTINUING GUEST TOTAL	FULL-T 1,004 22 1,026  MEI 93 39 132  FALL 2	9% 13% 10%  021 188 76 153 1,017 0 1,434	PART-1 227 75 302  WOM 933 263 1,196  FALL 2	18% 77% 23%  1EN 91% 87% 90%  022 289 61 127 894 0 1,371	TOTAL  1,231 97 1,328  TOTAL  1,026 302 1,328  FALL 2023 276 54 119 879 0 1,328

<sup>\*</sup> Includes F-T and P-T FTIACS

# **KENDALL COLLEGE OF ART and DESIGN**

	FULL-	<u>IIME</u>	PART-TIME		TOTAL	
UNDERGRADUATE STUDENTS	445	81%	107	19%	552	
GRADUATE STUDENTS	21	84%	4	16%	25	
ALL STUDENTS	466	81%	111	19%	577	
	<u>ME</u>		WOM		TOTAL	
TOTAL FULL-TIME	132	28%	334	72%	466	
TOTAL PART-TIME	26	23%	85	77%	111	
TOTALS	158	27%	419	73%	577	
	FALL 2	2021	FALL 2	2022	FALL 2023	
FTIAC'S * (First Time In Any College)	FALL	61	FALL 2	80	96	
Dual Enrolled Continuing		9		10	14	
Dual Enrolled Continuing  Dual Enrolled FTIAC's		9 47		45	35	
READMITS		15		12	18	
TRANSFERS		65		64	80	
CONTINUING		429		352	331	
		429			331	
GUEST			2			
TOTAL		630		565	577	
FRESHMEN	FALL 2	<u> 2021</u>	FALL 2	<u> 2022</u>	FALL 2023	
APPLIED		173		221	216	
ADMITTED		118		168	182	

<sup>\*</sup> Includes F-T and P-T FTIACS

# MICHIGAN COLLEGE OF OPTOMETRY

	FULL-TIME PART-T		<u>IIME</u>	<u>TOTAL</u>	
GRADUATE PROFESSIONAL PRACTICE	144	100%	0	0%	144
ALL STUDENTS	144	100%	0	0%	144
	ME	<u>N</u>	WOM	<u>IEN</u>	<u>TOTAL</u>
TOTAL FULL-TIME	51	35%	93	65%	144
TOTAL PART-TIME	0	0%	0	0%	0
TOTALS	51	35%	93	65%	144
	FALL 2	<u>2021</u>	FALL 2	.022	FALL 2023
TRANSFERS		37		38	38
CONTINUING		109		106	106
TOTAL		146		144	144
PROFESSIONAL	FALL 2	<u>2021</u>	FALL 2	.022	FALL 2023
APPLIED		189		247	211
ADMITTED <sup>1</sup>		88		87	73

	PHARMACY				
	FULL-	<u>ГІМЕ</u>	PART-	ΓΙΜΕ	TOTAL
GRADUATE PROFESSIONAL PRACTICE	367	97%	11	3%	378
ALL STUDENTS	367	97%	11	3%	378
	<u>M</u> E	<u>N</u>	WOM	<u>1EN</u>	<u>TOTAL</u>
TOTAL FULL-TIME	141	38%	226	62%	367
TOTAL PART-TIME	5	45%	6	55%	11
TOTALS	146	39%	232	61%	378
	FALL 2		FALL 2		FALL 2023
READMITS		0		0	C
TRANSFERS		114		110	81
CONTINUING		359	327		297
GUEST		0	0		(
TOTAL		473		437	378
PROFESSIONAL	FALL 2	2021	FALL 2	2022	FALL 2023
APPLIED		307		272	273
ADMITTED <sup>2</sup>		217		209	179

<sup>\*</sup> Includes F-T and P-T FTIACS

From Optomcas system
From Pharmcas system

# **PROFESSIONAL & TECHNOLOGICAL STUDIES**

	FULL-TIME	PART-TIME	<u>TOTAL</u>
DOCTORATE STUDENTS	50 98%	1 2%	51
ALL STUDENTS	50 98%	1 2%	51
	MEN	WOMEN	<u>TOTAL</u>
TOTAL FULL-TIME	19 38%		50
TOTAL PART-TIME	0 1%	1 0%	1
TOTALS	19 37%		51
IOTALS	13 3770	32 7070	31
	FALL 2021	FALL 2022	FALL 2023
FTIAC'S * (First Time In Any College)	0	0	0
READMITS	0	0	0
TRANSFERS	0	0	0
CONTINUING	77	75	51
GUEST	0	0	0
TOTAL	77	75	51
<u>FRESHMEN</u>	FALL 2021	FALL 2022	FALL 2023
APPLIED	n/a	n/a	n/a
ADMITTED	n/a	n/a	n/a
	UNIVERSITY COLLEGE		
	UNIVERSITY COLLEGE <u>FULL-TIME</u>	<u>PART-TIME</u>	<u>TOTAL</u>
UNDERGRADUATE STUDENTS			<u>TOTAL</u> 920
	<u>FULL-TIME</u>	797 87%	
UNDERGRADUATE STUDENTS ALL STUDENTS	<u>FULL-TIME</u> 123 13% 123 13%	797 87% 797 87%	920 920
ALL STUDENTS	FULL-TIME 123 13% 123 13% <u>MEN</u>	797 87% 797 87% <u>WOMEN</u>	920 920 <u>TOTAL</u>
ALL STUDENTS  TOTAL FULL-TIME	FULL-TIME 123 13% 123 13% MEN 75 61%	797 87% 797 87% <u>WOMEN</u> 48 39%	920 920 <u>TOTAL</u> 123
TOTAL FULL-TIME TOTAL PART-TIME	FULL-TIME  123 13% 123 13%  MEN  75 61% 388 49%	797 87% 797 87%	920 920 TOTAL 123 797
TOTAL FULL-TIME TOTAL PART-TIME	FULL-TIME 123 13% 123 13% MEN 75 61%	797 87% 797 87%	920 920 <u>TOTAL</u> 123
TOTAL FULL-TIME TOTAL PART-TIME	FULL-TIME  123 13% 123 13%  MEN  75 61% 388 49%	797 87% 797 87%	920 920 TOTAL 123 797 920
TOTAL FULL-TIME TOTAL PART-TIME TOTALS	FULL-TIME  123 13% 123 13%   MEN  75 61% 388 49% 463 50%	797 87% 797 87%	920 920 TOTAL 123 797 920
TOTAL FULL-TIME TOTAL PART-TIME TOTALS  FTIAC'S * (First Time In Any College)	FULL-TIME  123 13%  123 13%   MEN  75 61%  388 49%  463 50%  FALL 2021  140	797 87% 797 87%  WOMEN 48 39% 409 51% 457 50%  FALL 2022 108	920 920 TOTAL 123 797 920 FALL 2023 77
TOTAL FULL-TIME FOTAL PART-TIME FOTALS  FTIAC'S * (First Time In Any College)  Dual Enrolled Continuing	FULL-TIME  123 13%  123 13%   MEN  75 61%  388 49%  463 50%  FALL 2021  140  82	797 87% 797 87%  WOMEN 48 39% 409 51% 457 50%  FALL 2022 108 133	920 920 TOTAL 123 797 920 FALL 2023 77 172
ALL STUDENTS  TOTAL FULL-TIME TOTAL PART-TIME TOTALS  FTIAC'S * (First Time In Any College) Dual Enrolled Continuing Dual Enrolled FTIAC'S	FULL-TIME  123 13%  123 13%   MEN  75 61%  388 49%  463 50%  FALL 2021  140  82  269	797 87% 797 87%  WOMEN 48 39% 409 51% 457 50%  FALL 2022 108 133 388	920 920 TOTAL 123 797 920 FALL 2023 77 172 596
TOTAL FULL-TIME FOTAL PART-TIME FOTALS  FTIAC'S * (First Time In Any College) Dual Enrolled Continuing Dual Enrolled FTIAC'S READMITS	FULL-TIME  123 13%  123 13%  MEN  75 61%  388 49%  463 50%  FALL 2021  140  82  269  12	797 87% 797 87%  WOMEN 48 39% 409 51% 457 50%  FALL 2022 108 133 388 13	920 920 TOTAL 123 797 920 FALL 2023 77 172 596 12
TOTAL FULL-TIME FOTAL PART-TIME FOTALS  FTIAC'S * (First Time In Any College) Oual Enrolled Continuing Oual Enrolled FTIAC'S READMITS FRANSFERS	FULL-TIME  123 13%  123 13%  MEN  75 61%  388 49%  463 50%  FALL 2021  140  82  269  12  24	797 87% 797 87%  WOMEN 48 39% 409 51% 457 50%  FALL 2022 108 133 388 13 16	920 920 TOTAL 123 797 920 FALL 2023 77 172 596 12 11
TOTAL FULL-TIME FOTAL PART-TIME FOTALS  FTIAC'S * (First Time In Any College) Dual Enrolled Continuing Dual Enrolled FTIAC'S READMITS FRANSFERS CONTINUING	FULL-TIME  123 13%  123 13%  MEN  75 61%  388 49%  463 50%  FALL 2021  140  82  269  12  24  116	797 87% 797 87%  WOMEN 48 39% 409 51% 457 50%  FALL 2022  108 133 388 13 16 61	920 920 TOTAL 123 797 920 FALL 2023 77 172 596 12 11 50
TOTAL FULL-TIME TOTAL PART-TIME TOTALS  FTIAC'S * (First Time In Any College) Dual Enrolled Continuing Dual Enrolled FTIAC'S READMITS TRANSFERS CONTINUING GUEST	FULL-TIME  123 13%  123 13%  MEN  75 61%  388 49%  463 50%  FALL 2021  140  82  269  12  24  116  0	797 87% 797 87%  WOMEN 48 39% 409 51% 457 50%  FALL 2022 108 133 388 13 16 61 2	920 920 TOTAL 123 797 920 FALL 2023 77 172 596 12 11 50 2
TOTAL FULL-TIME TOTAL PART-TIME TOTALS  FTIAC'S * (First Time In Any College) Dual Enrolled Continuing Dual Enrolled FTIAC'S READMITS TRANSFERS CONTINUING GUEST	FULL-TIME  123 13%  123 13%  MEN  75 61%  388 49%  463 50%  FALL 2021  140  82  269  12  24  116	797 87% 797 87%  WOMEN 48 39% 409 51% 457 50%  FALL 2022  108 133 388 13 16 61	920 920 TOTAL 123 797 920 FALL 2023 77 172 596 12 11 50
TOTAL FULL-TIME TOTAL PART-TIME TOTALS  FTIAC'S * (First Time In Any College) Dual Enrolled Continuing Dual Enrolled FTIAC's READMITS TRANSFERS CONTINUING GUEST TOTAL	FULL-TIME  123 13%  123 13%  MEN  75 61% 388 49% 463 50%  FALL 2021  140 82 269 12 24 116 0 643	797 87% 797 87%  WOMEN  48 39% 409 51% 457 50%  FALL 2022  108 133 388 13 16 61 2 721	920 920 920 TOTAL 123 797 920 FALL 2023 77 172 596 12 11 50 2
TOTAL FULL-TIME TOTAL PART-TIME TOTALS  FTIAC'S * (First Time In Any College) Dual Enrolled Continuing Dual Enrolled FTIAC's READMITS TRANSFERS CONTINUING GUEST TOTAL	FULL-TIME  123 13% 123 13%  MEN  75 61% 388 49% 463 50%  FALL 2021  140 82 269 12 24 116 0 643	797 87% 797 87%  WOMEN  48 39% 409 51% 457 50%  FALL 2022  108 133 388 13 16 61 2 721	920 920 920 TOTAL 123 797 920 FALL 2023 77 172 596 12 11 50 2 920
	FULL-TIME  123 13%  123 13%  MEN  75 61% 388 49% 463 50%  FALL 2021  140 82 269 12 24 116 0 643	797 87% 797 87%  WOMEN  48 39% 409 51% 457 50%  FALL 2022  108 133 388 13 16 61 2 721	920 920 920 TOTAL 123 797 920 FALL 2023 77 172 596 12 11 50 2

<sup>\*</sup> Includes F-T and P-T FTIACS

# COMPARATIVE FALL ENROLLMENT REPORT BY COLLEGE Gender by Degree Level

ARTS, SCIENCES AND EDUCATION	<u>WOMEN</u> 1,483	<u>MEN</u> 601	2023 TOTAL 2,084	2022 TOTAL 2,160
Associate Degree	381	158	539	587
Bachelor Degree	973	402	1,375	1,416
Master's Degree	102	34	136	127
Certificate - Graduate	3	0	3	2
Certificate - Undergraduate	1	2	3	1
Non-Degree Seeking Undergraduate	4	1	5	5
Non-Degree Seeking Graduate  Non-Degree Seeking Graduate	19	4	23	22
Non-Degree Seeking Graduate	19	4	25	22
BUSINESS	1,219	1,615	2,834	2,939
Associate Degree	301	321	622	563
Bachelor Degree	859	1,224	2,083	2,255
Master's Degree	57	63	120	106
Certificate - Graduate	0	1	1	3
Certificate - Undergraduate	2	6	8	12
certificate officergraduate	2	Ü	Ü	12
ENGINEERING TECHNOLOGY	205	1,397	1,602	1,660
Associate Degree	109	651	760	741
Bachelor Degree	95	746	841	913
Certificate	1	0	1	6
HEALTH PROFESSIONS	1,196	132	1,328	1,371
Associate Degree	632	35	667	621
Bachelor Degree	464	82	546	597
Master's Degree	84	13	97	130
Certificate - Undergraduate	16	2	18	22
Certificate- Graduate	0	0	0	1
KENDALL	419	158	577	565
Associate Degree	35	7	42	30
Bachelor Degree	331	, 127	458	453
Master's Degree	9	16	25	25
Non-Degree Seeking Undergraduate	44	8	52	57
OPTOMETRY	93	51	144	144
O.D. Degree	93	51	144	144
PHARMACY	232	146	378	437
Pharm. D. Degree	232	146	378	437
PROFESSIONAL & TECHNOLOGICAL STUDIES	32	19	51	75
Ed.D. Degree	32	19	51	<b>75</b>
		4	0.7.5	<b>=</b> 64
UNIVERSITY COLLEGE	457	463	920	721
Associate Degree	48	76	124	173
Non-Degree Seeking Undergraduate	409	387	796	548
TOTAL UNIVERSITY	5,336	4,582	9,918	10,072

### **ENROLLMENT BY COLLEGE & CLASS LEVEL**

College	Fall 2021	Fall 2022	Fall 2023
Arts, Sciences and Education			
Freshmen	459	546	503
Sophomore	440	395	373
Junior	457	420	420
Senior	689	648	626
Graduate	117	151	162
Business*			
Freshmen	489	619	632
Sophomore	550	453	542
Junior	693	617	534
Senior	1,221	1,141	1,005
Graduate	110	109	121
Engineering Technology			
Freshmen	327	350	326
Sophomore	330	332	346
Junior	383	317	335
Senior	693	661	595
Health Professions			
Freshmen	259	352	348
Sophomore	277	225	268
Junior	263	243	215
Senior	476	420	400
6 1 1	450	101	07

<sup>\*</sup>Effective Fall 2020, the College of Education and Human Services was Closed.

Graduate

159

131

97

Programs and students were moved to the Colleges of Arts and Sciences and Business.

### **ENROLLMENT BY COLLEGE & CLASS LEVEL**

College	Fall 2021	Fall 2022	Fall 2023
Kendall College Of Art and Design			
Freshmen	146	179	192
Sophomore	120	79	118
Junior	129	113	99
Senior	204	169	143
Graduate	31	25	25
Michigan College Of Optometry			
Graduate Professional Practice	146	144	144
Dh a wasa a c		1	1
Pharmacy Graduate Professional Practice	473	437	378
Graduate Professional Practice	4/3	437	3/8
Professional & Technological Studies			
Doctorate	77	75	51
University College			
Freshmen	584	668	872
Sophomore	50	43	36
Junior	3	3	3
Senior	6	7	9
	1	1	1
University Total	2 264	2744	2.072
Freshmen	2,264	2,714	2,873
Sophomore	1,767	1,527	1,683
Junior	1,928	1,713	1,606
Senior	3,289	3,046	2,778
Graduate  Craduate Professional Practice	417	416	405
Graduate Professional Practice	619	581	522
Doctorate	77	75	51

# Ferris State University - Student Enrollment Degree and Non-Degree Seeking Fall 2019 - Fall 2023

Fall 2023	<u>Headcount</u>	<u>FTIAC</u>	<u>Transfer</u>	<u>FTE</u>
Degree Seeking Non-Degree Seeking	9,042 876	1,601 5	995 11	7,454 222
Total	9,918	1,606	1,006	7,676
Fall 2022				
Degree Seeking Non-Degree Seeking	9,440 632	1,741 8	1,060 18	7,656 165
Total	10,072	1,749	1,078	7,821
Fall 2021				
Degree Seeking Non-Degree Seeking	9,916 445	1,402 8	1,084 4	7,880 108
Total	10,361	1,410	1,088	7,988
Fall 2020				
Degree Seeking Non-Degree Seeking	10,802 363	1,543 1	1,172 3	8,583 89
Total	11,165	1,544	1,175	8,672
Fall 2019				
Degree Seeking Non-Degree Seeking	11,671 801	1,892 5	1,425 22	9,307 202
Total	12,472	1,897	1,447	9,509

#### **HEADCOUNT ENROLLMENT**

# By Student Level Full-Time and Part-Time On/Off/On-Line/Kendall & Gender FALL 2023

<u>.</u>	FULL-	<u>TIME</u>	PART-	<u>TIME</u>	<u>TOTAL</u>
UNDERGRADUATE STUDENTS	6,542	73%	2,398	27%	8,940
On-Campus	5,765	81%	1,381	19%	7,146
Off-Campus	211	27%	583	73%	794
On-Line	121	27%	327	73%	448
Kendall	445	81%	107	19%	552
Female	3,457	73%	1,248	27%	4,705
Male	3,085	73%	1,150	27%	4,235
GRADUATE STUDENTS	133	33%	272	67%	405
On-Campus	55	31%	125	69%	180
Off-Campus	14	44%	18	56%	32
On-Line	43	26%	125	74%	168
Kendall	21	84%	4	16%	25
Female	83	30%	191	70%	274
Male	50	38%	81	62%	131
GRADUATE PROFESSIONAL PRACTICE	511	98%	11	2%	522
On-Campus	511	98%	11	2%	522
Off-Campus	0	0%	0	0%	0
On-Line	0	0%	0	0%	0
Kendall	0	0%	0	0%	0
Female	319	98%	6	2%	325
Male	192	97%	5	3%	197
DOCTORATE STUDENTS	50	98%	1	2%	51
On-Campus	41	98%	1	2%	42
Off-Campus	9	100%	0	0%	9
On-Line	0	0%	0	0%	0
Kendall	0	0%	0	0%	0
Female	31	97%	1	3%	32
Male	19	100%	0	0%	19
ALL STUDENTS	7,236	73%	2,682	27%	9,918
On-Campus	6,372	81%	1,518	19%	7,890
Off-Campus	234	28%	601	72%	835
On-Line	164	27%	452	73%	616
Kendall	466	81%	111	19%	577
Female	3,890	73%	1,446	27%	5,336
Male	3,346	73%	1,236	27%	4,582

#### **FTE** Enrollment

# By Student Level Full-Time and Part-Time On/Off/On-Line/Kendall & Gender FALL 2023

*FTE (Full-Time Equivalency)	FULL	-TIME	PART-T	IME	<u>TOTAL</u>
UNDERGRADUATE STUDENTS	6,003.77	87.32%	872.00	12.68%	6,875.77
On-Campus	5,331.20	91.86%	472.20	8.14%	5,803.40
Off-Campus	182.87	43.34%	239.07	56.66%	421.94
On-Line	106.20	45.99%	124.73	54.01%	230.93
Kendall	383.50	91.42%	36.00	8.58%	419.50
Female	3,128.93	86.98%	468.33	13.02%	3,597.26
Male	2,874.83	87.69%	403.67	12.31%	3,278.50
GRADUATE STUDENTS	124.00	53.14%	109.33	46.86%	233.33
On-Campus	52.33	52.38%	47.58	47.62%	99.91
Off-Campus	15.00	63.37%	8.67	36.63%	23.67
On-Line	34.17	39.85%	51.58	60.15%	85.75
Kendall	22.50	93.75%	1.50	6.25%	24.00
Female	77.83	49.95%	78.00	50.05%	155.83
Male	46.17	59.57%	31.33	40.43%	77.50
CDADUATE PROFESSIONAL PRACTICE	F44.00	07.000/	44.00	2.440/	F22.00
GRADUATE PROFESSIONAL PRACTICE	511.00	97.89%	11.00	2.11%	522.00
On-Campus	511.00	97.89%	11.00	2.11%	522.00
Off-Campus	0.00	0.00%	0.00	0.00%	0.00
On-Line Kandall	0.00	0.00%	0.00	0.00%	0.00
Kendall .	0.00	0.00%	0.00	0.00%	0.00
Female	319.00	98.15%	6.00	1.85%	325.00
Male	192.00	97.46%	5.00	2.54%	197.00
DOCTORATE STUDENTS	43.76	99.14%	0.38	0.86%	44.14
On-Campus	35.88	98.95%	0.38	1.05%	36.26
Off-Campus	7.88	100.00%	0.00	0.00%	7.88
On-Line	0.00	0.00%	0.00	0.00%	0.00
Kendall	0.00	0.00%	0.00	0.00%	0.00
Female	27.13	98.62%	0.38	1.38%	27.51
Male	16.63	100.00%	0.00	0.00%	16.63
ALL STUDENTS	6,682.53	87.07%	992.71	12.93%	7,675.24
On-Campus	5,930.41	91.78%	531.16	8.22%	6,461.57
Off-Campus	205.75	45.37%	247.74	54.63%	453.49
On-Line	140.37	44.33%	176.31	55.67%	316.68
Kendall	406.00	91.54%	37.50	8.46%	443.50
Female	3,552.89	86.54%	552.71	13.46%	4,105.60
Male	3,129.63	87.67%	440.00	12.33%	3,569.63

<sup>\*</sup>Undergrad SCH's  $\div$  15, Grad SCH's  $\div$  12, Prof Practice = Headcount, Doctorate SCH's  $\div$  8 ( State HEIDI Definition ) In calculating FTE, the whole may not equal the sum of the parts due to rounding.

## COMPARATIVE FALL ENROLLMENT & STUDENT CREDIT HOUR (SCH) PRODUCTION BY SITE

#### **Student Headcount**

#### **Student Credit Hours**

Headcount based on where student enrolled

SCH based on Course Credit Production

Stude	nt			Course			
Site				Section			
<u>Code</u>	<u>Site</u>	Fall 2022	Fall 2023	<u>Code</u>	<u>Site</u>	Fall 2022	Fall 2023
AG	Grand Rapids	393	292	AG	Grand Rapids	1,970	1,650
DL	Lone Star College	29	9	DL	Lone Star College	196	77
EA	Auburn Hills	39	27	EA	Auburn Hills	0	0
EF	Flint	56	48	EF	Flint	96	48
EL	Lansing	75	53	EL	Lansing	0	24
EM	Midland/Bay/Saginaw	54	46	EM	Midland/Bay/Saginaw	48	60
EP	Port Huron	22	15	EP	Port Huron	0	0
ER	Warren	50	48	ER	Warren	0	0
EU	Utica/Clinton Township	22	16	EU	Utica/Clinton Township	0	0
EV	Livonia	27	26	EV	Livonia	24	0
EW	Harper Woods	29	22	EW	Wayne/Harper Woods	0	0
K	Kendall	565	577	K	Kendall	6,082	6,549
M	Main Big Rapids	7,256	7,081	М	Main Big Rapids	77,577	77,096
MB	Big Rapids/EIO	566	809	MB	Big Rapids/EIO	29,302	27,757
MG	Sidney	1	2	MG	Sidney	0	0
MX	Concurrent Enrollment	0	0	MX	Concurrent Enrollment	990	1,107
NA	Alpena	0	2	NA	Alpena	0	0
NP	Petoskey	1	1	NP	Petoskey	0	0
NS	Scottville	11	13	NS	Scottville	0	0
NT	Traverse City	124	107	NT	Traverse City	367	245
OL	Online	654	616	OL	Online	0	0
OS	Study Away	0	0	OS	Study Away	34.5	69.5
WB	Benton Harbor	2	2	WB	Benton Harbor	0	0
WD	Dowagiac	71	69	WD	Dowagiac	36	24
WJ	Jackson	1	3	WJ	Jackson	0	0
WK	Kalamazoo	1	3	WK	Kalamazoo	0	0
WM	Muskegon	23	31	WM	Muskegon	0	0
TOTAL		10,072	9,918	TOTAL		116,723	114,706

### STUDENT CREDIT HOURS BY COLLEGE

College	Fall 2019	Fall 2020	Fall 2021	Fall 2022	Fall 2023
Arts & Sciences	54,647	51,324			
On-Campus	48,742	19,380			
Off-Campus	1,189	666			
Internet	4,716	31,278			
Arts, Sciences and Education			49,290	48,981	48,125
On-Campus			37,927	35,153	35,819
Off-Campus			838	955	665
Internet			10,525	12,873	11,641
internet			10,323	12,075	11,041
Business	20,861	29,541	26,168	25,382	24,784
On-Campus	15,473	9,219	15,651	14,820	14,439
Off-Campus	864	480	846	534	351
Internet	4,524	19,842	9,671	10,028	9,994
Education & Human Services	13,396				
On-Campus	7,926				
Off-Campus	4,809				
Internet	661				
memer	001				
Engineering Technology	17,616	16,226	14,903	14,462	14,284
On-Campus	15,743	12,764	13,539	13,195	13,016
Off-Campus	1,242	451	586	353	431
Internet	631	3,011	778	914	837
					2.212
Health Professions	11,421	10,838	9,653	9,139	9,218
On-Campus	5,765	3,197	4,409	4,577	4,636
Off-Campus	465	265	336	391	328
Internet	5,191	7,376	4,908	4,171	4,254
Kendall College Of Art and Design	9,063	7,751	6,683	6,082	6,549
Kendall	9,063	7,751	6,683	6,082	6,549
Michigan College Of Optometry	2,296	2,252	2,288	2,252	2,276
On-Campus	2,261	2,180	2,252	2,215	2,245
Off-Campus	0	0	0	0	0
Internet	35	72	36	37	31
la.	2.252			6.604	
Pharmacy	8,059	7,744	7,259	6,691	5,797
On-Campus	8,021	6,501	7,219	6,631	5,737
Internet	38	1,243	40	60	60
Professional & Technological Studies	744	700	515	504	353
On-Campus	123	0	0	0	0
Off-Campus	621	700	515	504	353
Lite to control Call	2 5	2.5-2	2		2.25
University College	3,672	2,959	2,527	3,230	3,321
On-Campus	3,272	239	2,169	3,165	2,900
Off-Campus	215	0	6	0	0
Internet	185	2,720	352	65	421
University Total	141,775	129,335	119,286	116,723	114,706
On-Campus	107,326	53,480	83,166	79,756	78,791
Off-Campus	9,405	2,562	3,127	2,737	2,128
Internet	15,981	65,542	26,310	28,148	27,238
Kendall	9,063	7,751	6,683	6,082	6,549

Note: SCH based on course section

### SCH/FTE/FYES

#### Student Credit Hours (SCH) Produced By Student Level

Professional					
Fall Semester	Undergraduate	Graduate	Practice	Doctorate	Total
2019	126,973	3,457	10,724	621	141,775
2020	114,818	3,479	10,338	700	129,335
2021	106,122	2,762	9,887	515	119,286
2022	104,184	2,774	9,261	504	116,723
2023	103,137	2,800	8,416	353	114,706

#### Full-Time Equated Student (FTE) By Student Level

			Professional		
Fall Semester	Undergraduate	Graduate	Practice	Doctorate	Total
2019	8,465	288	679	78	9,510
2020	7,655	290	640	87	8,672
2021	7,075	230	619	64	7,988
2022	6,946	231	581	63	7,821
2023	6,876	233	522	44	7,675

Source: Office of Institutional Research and Testing

#### **Full-Year Equated Student (FYES)**

Academic Year	FYES	Academic Year	FYES
2013/14	12,142	2018/19	10,758
2014/15	12,131	2019/20	10,195
2015/16	12,125	2020/21	9,294
2016/17	11,636	2021/22	8,607
2017/18	11,251	2022/23	8,480

Source: State of Michigan HEIDI Database, Appendix A, Budget Office

#### **STUDENT CREDIT HOURS**

#### Student Credit Hours (SCH) Produced By Campus

				% Difference
STUDENT CREDIT HOURS	Fall 2021*	Fall 2022	Fall 2023	Fall 22 to Fall 23
BIG RAPIDS	83,166	79,756	78,791	-1%
KENDALL	6,683	6,082	6,549	8%
OFF-CAMPUS	3,127	2,737	2,128	-22%
ON-LINE	26,310	28,148	27,238	-3%
TOTAL	119,286	116,723	114,706	-2%

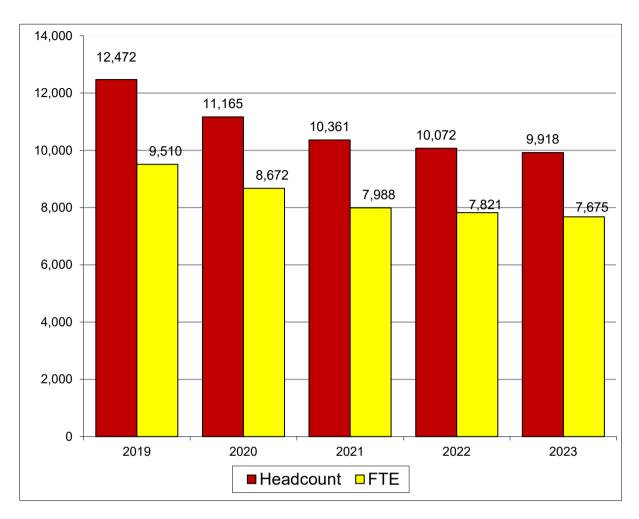
Source: Office of Institutional Research and Testing

## Student Credit Hours (SCH) Produced By Degree Level Full-Time/Part-Time

FULL-TIME UNDERGRADUATE         90,319.0         90,271.5         90,055.5         0%           PART-TIME UNDERGRADUATE         15,803         13,912         13,080         -6%           TOTAL UNDERGRADUATE         106,122.0         104,183.5         103,135.5         -1%           FULL-TIME GRADUATE         1,248         1,373         1,488         8%           PART-TIME GRADUATE         1,514         1,401         1,312         -6%           TOTAL GRADUATE         2,762         2,774         2,800         1%           FULL-TIME PROFESSIONAL PRACTICE         9,831.0         9,199.5         8,353.0         -9%           PART-TIME PROFESSIONAL PRACTICE         56.0         61.5         63.5         3%           TOTAL PROFESSIONAL PRACTICE         9,887         9,261         8,416.5         -9%           FULL-TIME DOCTORATE         497         501         350         -30%           PART-TIME DOCTORATE         18         3         3         0%           TOTAL DOCTORATE         515         504         353         -30%           TOTAL DOCTORATE         515         504         353         -30%	CREDIT HOURS	<u>Fall 2021</u>	Fall 2022	<u>Fall 2023</u>	% Difference Fall 22 to Fall 23
TOTAL UNDERGRADUATE         106,122.0         104,183.5         103,135.5         -1%           FULL-TIME GRADUATE         1,248         1,373         1,488         8%           PART-TIME GRADUATE         1,514         1,401         1,312         -6%           TOTAL GRADUATE         2,762         2,774         2,800         1%           FULL-TIME PROFESSIONAL PRACTICE         9,831.0         9,199.5         8,353.0         -9%           PART-TIME PROFESSIONAL PRACTICE         56.0         61.5         63.5         3%           TOTAL PROFESSIONAL PRACTICE         9,887         9,261         8,416.5         -9%           FULL-TIME DOCTORATE         497         501         350         -30%           PART-TIME DOCTORATE         18         3         3         0%           TOTAL DOCTORATE         515         504         353         -30%	FULL-TIME UNDERGRADUATE	90,319.0	90,271.5	90,055.5	0%
FULL-TIME GRADUATE         1,248         1,373         1,488         8%           PART-TIME GRADUATE         1,514         1,401         1,312         -6%           TOTAL GRADUATE         2,762         2,774         2,800         1%           FULL-TIME PROFESSIONAL PRACTICE         9,831.0         9,199.5         8,353.0         -9%           PART-TIME PROFESSIONAL PRACTICE         56.0         61.5         63.5         3%           TOTAL PROFESSIONAL PRACTICE         9,887         9,261         8,416.5         -9%           FULL-TIME DOCTORATE         497         501         350         -30%           PART-TIME DOCTORATE         18         3         3         0%           TOTAL DOCTORATE         515         504         353         -30%	PART-TIME UNDERGRADUATE	15,803	13,912	13,080	-6%
PART-TIME GRADUATE         1,514         1,401         1,312         -6%           TOTAL GRADUATE         2,762         2,774         2,800         1%           FULL-TIME PROFESSIONAL PRACTICE         9,831.0         9,199.5         8,353.0         -9%           PART-TIME PROFESSIONAL PRACTICE         56.0         61.5         63.5         3%           TOTAL PROFESSIONAL PRACTICE         9,887         9,261         8,416.5         -9%           FULL-TIME DOCTORATE         497         501         350         -30%           PART-TIME DOCTORATE         18         3         3         0%           TOTAL DOCTORATE         515         504         353         -30%	TOTAL UNDERGRADUATE	106,122.0	104,183.5	103,135.5	-1%
PART-TIME GRADUATE         1,514         1,401         1,312         -6%           TOTAL GRADUATE         2,762         2,774         2,800         1%           FULL-TIME PROFESSIONAL PRACTICE         9,831.0         9,199.5         8,353.0         -9%           PART-TIME PROFESSIONAL PRACTICE         56.0         61.5         63.5         3%           TOTAL PROFESSIONAL PRACTICE         9,887         9,261         8,416.5         -9%           FULL-TIME DOCTORATE         497         501         350         -30%           PART-TIME DOCTORATE         18         3         3         0%           TOTAL DOCTORATE         515         504         353         -30%	FULL TIME CRADUATE	1 240	4 272	4.400	00/
TOTAL GRADUATE         2,762         2,774         2,800         1%           FULL-TIME PROFESSIONAL PRACTICE PART-TIME PROFESSIONAL PRACTICE TOTAL PROFESSIONAL PRACTICE P9,887         56.0 61.5 63.5 3%         63.5 3%           TOTAL PROFESSIONAL PRACTICE P9,887         9,261 8,416.5 -9%           FULL-TIME DOCTORATE PART-TIME PART-TIME PART-TIME PROFESSIONAL PRACTICE PART-TIME PART-TIME PROFESSIONAL PRACTICE PART-TIME PROFESSIONAL PRACTICE PART-TIME PROFESSIONAL PRACTICE PART-TIME PART-TIME PART-TIME PART-TIME PART-TIME PART-TIME PROFESSIONAL PRACTICE PART-TIME					
FULL-TIME PROFESSIONAL PRACTICE         9,831.0         9,199.5         8,353.0         -9%           PART-TIME PROFESSIONAL PRACTICE         56.0         61.5         63.5         3%           TOTAL PROFESSIONAL PRACTICE         9,887         9,261         8,416.5         -9%           FULL-TIME DOCTORATE         497         501         350         -30%           PART-TIME DOCTORATE         18         3         3         0%           TOTAL DOCTORATE         515         504         353         -30%			•		
PART-TIME PROFESSIONAL PRACTICE         56.0         61.5         63.5         3%           TOTAL PROFESSIONAL PRACTICE         9,887         9,261         8,416.5         -9%           FULL-TIME DOCTORATE         497         501         350         -30%           PART-TIME DOCTORATE         18         3         3         0%           TOTAL DOCTORATE         515         504         353         -30%	TOTAL GRADUATE	2,762	2,774	2,800	1%
PART-TIME PROFESSIONAL PRACTICE         56.0         61.5         63.5         3%           TOTAL PROFESSIONAL PRACTICE         9,887         9,261         8,416.5         -9%           FULL-TIME DOCTORATE         497         501         350         -30%           PART-TIME DOCTORATE         18         3         3         0%           TOTAL DOCTORATE         515         504         353         -30%	FULL TIME DEGESSIONAL DEACTION	0.004.0	0.400.5	0.050.0	224
TOTAL PROFESSIONAL PRACTICE         9,887         9,261         8,416.5         -9%           FULL-TIME DOCTORATE         497         501         350         -30%           PART-TIME DOCTORATE         18         3         3         0%           TOTAL DOCTORATE         515         504         353         -30%		•	·		
FULL-TIME DOCTORATE         497         501         350         -30%           PART-TIME DOCTORATE         18         3         3         0%           TOTAL DOCTORATE         515         504         353         -30%		56.0	61.5	63.5	3%
PART-TIME DOCTORATE         18         3         3         0%           TOTAL DOCTORATE         515         504         353         -30%	TOTAL PROFESSIONAL PRACTICE	9,887	9,261	8,416.5	-9%
PART-TIME DOCTORATE         18         3         3         0%           TOTAL DOCTORATE         515         504         353         -30%	FULL TIME DOCTORATE	407	F04	250	200/
TOTAL DOCTORATE         515         504         353         -30%		_			
		_	_		
TOTAL SCH'S 119,286 116,723 114,706 -2%	TOTAL DOCTORATE	515	504	353	-30%
	TOTAL SCH'S	119,286	116,723	114,706	-2%

<sup>\*</sup>The increase in (Big Rapids) and decrease (On-line) in SCH's is due to course coding changes with the university's response to COVID-19.

#### TOTAL FALL STUDENT HEADCOUNT COMPARED TO STUDENT FTE



Fall Semester	Student Headcount	Student FTE
<u>run demester</u>	<u> </u>	<u></u>
2019	12,472	9,510
2020	11,165	8,672
2021	10,361	7,988
2022	10,072	7,821
2023	9,918	7,675

#### **COMPARATIVE FALL ENROLLMENT BY RACE/ETHNIC ORIGIN**

	202 TOT		_	23 TAL	DIFFERENCE
AMERICAN INDIAN OR ALASKAN NATIVE	75	1%	79	1%	4
ASIAN	178	2%	168	2%	-10
BLACK OR AFRICAN AMERICAN	874	9%	850	9%	-24
HISPANIC OR LATINO	647	6%	631	6%	-16
INTERNATIONAL	135	1%	153	2%	18
NATIVE HAWAIIAN OR PACIFIC ISLANDER	9	0%	8	0%	-1
TWO OR MORE RACES	312	3%	285	3%	-27
WHITE	7,444	74%	7,329	74%	-115
UNREPORTED	398	4%	415	4%	17
TOTAL	10,072		9,918		-154

The following definitions are used in determining racial/ethnic designations.

#### **American Indian or Alaskan Native:**

A person having origins in any of the original peoples of North and South America (including Central America), and who maintains cultural identification through tribal affiliation or community attachment.

#### Asian:

A person having origins in any of the original peoples of the Far East, Southeast Asia, or the Indian Subcontinent including, for example, Cambodia, China, India, Japan, Korea, Malaysia, Pakistan, the Philippine Islands, Thailand, and Vietnam.

#### **Black or African American:**

A person having origins in any of the black racial groups of Africa.

#### **Hispanic or Latino:**

A person of Cuban, Mexican, Puerto Rican, Central or South American, or other Spanish culture or origin, regardless of race.

#### International:

A person who is not a citizen of the United States, and who is in this country on a temporary basis and does not have a right to remain indefinitely.

#### **Native Hawaiian or Pacific Islander:**

A person having origins in any of the original peoples of Hawaii, Guam, Samoa, or other Pacific Island.

#### White:

A person having origins in any of the original peoples of Europe, the Middle East, or North Africa.

## ETHNIC DISTRIBUTION BY COLLEGE FALL 2023

	American Indian/		Black or			Native Hawaiian or	Two or			
	Native		African	Hispanic		Pacific	Two or More		Un-	
COLLEGE	Alaskan	<u>Asian</u>	American	or Latino	Int'l.	<u>Islander</u>	Races	<u>White</u>	reported	<u>Total</u>
Arts, Sciences and Ed										
Female	10	22	142	89	9	0	39	1,143	29	1,483
Male	2	10	102	29	8	1	25	411	13	601
Total	12	32	244	118	17	1	64	1,554	42	2,084
<u>Business</u>										
Female	14	17	178	102	22	0	44	816	26	1,219
Male	16	19	159	94	51	2	50	1,182	42	1,615
Total	30	36	337	196	73	2	94	1,998	68	2,834
Engineering Tech										
Female	3	3	8	14	2	0	2	166	7	205
Male	13	17	36	86	12	2	25	1,156	50	1,397
Total	16	20	44	100	14	2	27	1,322	57	1,602
Health Professions										
Female	13	25	112	67	9	2	38	910	20	1,196
Male	0	2	20	14	2	0	4	86	4	132
Total	13	27	132	81	11	2	42	996	24	1,328
<u>Kendall</u>										
Female	1	12	17	42	6	0	26	276	39	419
Male	2	5	9	13	2	0	7	117	3	158
Total	3	17	26	55	8	0	33	393	42	577
<u>Optometry</u>										
Female	0	1	0	1	18	0	0	39	34	93
Male	0	1	0	1	4	0	2	21	22	51
Total	0	2	0	2	22	0	2	60	56	144
<u>Pharmacy</u>										
Female	1	12	8	6	4	0	6	135	60	232
Male	0	7	1	6	3	0	6	93	30	146
Total	1	19	9	12	7	0	12	228	90	378
Professional & Tech Stu	<u>udies</u>									
Female	0	1	9	4	0	0	0	17	1	32
Male	0	0	3	4	0	1	0	11	0	19
Total	0	1	12	8	0	1	0	28	1	51
University College										
Female	0	7	22	24	1	0	5	379	19	457
Male	4	7	24	35	0	0	6	371	16	463
Total	4	14	46	59	1	0	11	750	35	920
University Totals										
Total Female	42	100	496	349	71	2	160	3,881	235	5,336
Total Male	37	68	354	282	82	6	125	3,448	180	4,582
Total	7 <b>9</b>	168	850	631	153	8	285	7,329	415	9,918
	. •			•••		•		.,		-,

Effective Fall 2020, the College of Education & Human Services was closed.

Programs and students were moved to the Colleges of Arts and Sciences and Business.

ARTS & SCIENCES		2020/2:	1	2021/22		2022/23		3	2023/24		1	
ARTS & SCIENCES	ON	OFF	OL	ON	OFF	OL	ON	OFF	OL	ON	OFF	OL
*COLLEGE OF ARTS & SCIENCES												
Integrative Studies BIS	0											
Integrative Studies BS	55	1	30									
Integrative Studies AA	21		2									
Undeclared	5											
PROGRAM LOCATION TOTAL	81	1	32	0	0	0	0	0	0	0	0	0
DEPARTMENT TOTAL		114			0			0			0	

BIOLOGY												
Biology BS	33											
Biology/Environmental Biology BS	35											
Biology/Forensic Biology BS	35											
Biology/Pre-Dentistry BS	20											
Biology/Pre-Medicine BS	74											
Biology/Pre-Optometry BS	80											
Biology/Pre-Pharmacy BS	11											
Biology/Pre-Veterinary Medicine BS	28											
Biology/Pre-Physician Assnt. BS	2											
Biotechnology BS	29											
Pre-Physical Therapy BS	26											
Pre-Science AS	119											
PROGRAM LOCATION TOTAL	492	0	0	0	0	0	0	0	0	0	0	0
DEPARTMENT TOTAL		492			0			0			0	

ENGLISH, LITERATURE & WORLD LANGUAGES												
English BA	18											
Journalism & Technical Communication BS	20											
Liberal Arts AA	49											
Pre-Arts AA	0											
Spanish for the Professions BS	8											
Technical & Professional Communication BS	10											
PROGRAM LOCATION TOTAL	105	0	0	0	0	0	0	0	0	0	0	0
DEPARTMENT TOTAL		105			0			0			0	

HUMANITIES	-											
Applied Speech Communication AA	12			·								
Applied Speech Communication BS	11											
Communication Studies AA	4											
Communication Studies BS	4											
History BA	21											
Sports Communication BS	58											
PROGRAM LOCATION TOTAL	110	0	0	0	0	0	0	0	0	0	0	0
DEPARTMENT TOTAL		110			0			0			0	

<sup>\*</sup>Effective Fall 2021-22 is now College of Arts, Sciences and Education.

ARTS & SCIENCES		2020/2	1	7	2021/22	2	:	2022/2	3	2023/24		1
ANTO & SCIENCES	ON	OFF	OL	ON	OFF	OL	ON	OFF	OL	ON	OFF	OL
MATHEMATICS												
Actuarial Science BS	28											
Applied Mathematics BS	8											
Applied Mathematics/Computer Science BS	19											
Pre-Engineering AS	2											
PROGRAM LOCATION TOTAL	57	0	0	0	0	0	0	0	0	0	0	0
DEPARTMENT TOTAL		57			0			0			0	

PHYSICAL SCIENCES												
Biochemistry BA	1											
Biochemistry BS	10											
Chemistry BA	12											
Industrial Chemistry BS	12											
Industrial Chemistry Technology AAS	2											
Pre-Pharmacy AS	201											
PROGRAM LOCATION TOTAL	238	0	0	0	0	0	0	0	0	0	0	0
DEPARTMENT TOTAL		238			0			0			0	

SCHOOL OF EDUCATION							
Art Education NDCT-K		3					
Biology Education BS		13					
Busn Mgmt Mktg Tech Teaching BS		3					
Career Tech Education Post Sec Admn MTE		3	1				
Career Tech Education Train Dev MTE		2					
Career & Technical Education Instructor MTE		11					
Certification - Biology Education NDCT		1					
Certification Graduate NDCT		3					
Certification - Math Education NDCT		1					
Certification Social Studies CERT		1					
Certification Technical Education CERT		2	1				
Chemistry Education BS		2					
Certification Plan Renew NDCT			1				
Curriculum & Instruction Special Needs MED		11	2				
Curriculum & Instruction Subject Area MED		6					
Early Childhood Education AAS		28					
Early Childhood Education BS		27	68				
Educational Leadership MS		11					
Elementary Education BS		107	119				
English Education BS		27					
History Education BS		2					
Mathematics Education BS		17					
Pre-Teaching Elementary AA		49					
Pre-Teaching Secondary AA		30					
Pro-Mo-Ted-Technical Education BS				3			

ARTS & SCIENCES		2020/21	L	- 2	2021/22	2		2022/23	3		2023/24	1
ANTS & SCIENCES	ON	OFF	OL	ON	OFF	OL	ON	OFF	OL	ON	OFF	OL
SCHOOL OF EDUCATION - Continued												
Social Studies Education BS	50											
Social Studies/Elementary BS	1	9										
Technical Education BS		1										
Undeclared Major Graduate												
PROGRAM LOCATION TOTAL	411	202	3	0	0	0	0	0	0	0	0	0
DEPARTMENT TOTAL		616			0			0			0	
SOCIAL & BEHAVIORAL SCIENCES												
Political Science BS	20											
Psychology AA	50											
Psychology BS	122											
Sociology BA	4											
PROGRAM LOCATION TOTAL	196	0	0	0	0	0	0	0	0	0	0	0
DEPARTMENT TOTAL		196			0			0			0	
SOCIAL WORK												
Master of Social Work MSW	53	39										
Social Work AA	71											

DEPARTMENT TOTAL		310			0			0			0	
COLLEGE LOCATION TOTAL	1,929	274	35	0	0	0	0	0	0	0	0	0
COLLEGE TOTAL	2,238		0				0		0			

0

0

0

0

32

71

115

239

Source: Office of Institutional Research & Testing

Social Work BSW

PROGRAM LOCATION TOTAL

ARTS, SCIENCES AND EDUCATION		2020/2:	1		2021/22	2	:	2022/23	3	;	2023/2	4
ARTS, SCIENCES AND EDUCATION	ON	OFF	OL	ON	OFF	OL	ON	OFF	OL	ON	OFF	OL
*COLLEGE OF ARTS, SCIENCES AND EDUCATION												
Integrative Studies AA				10		3	36		6	26		2
Integrative Studies BS				63	1	35	63		37	72	0	48
Undeclared				6			3			0		
PROGRAM LOCATION TOTAL	0	0	0	79	1	38	102	0	43	98	0	50
DEPARTMENT TOTAL	0			118			145			148		

BIOLOGY												
Biology BS				28			159			230		
Biology/Environmental Biology BS				40			23			10		
Biology/Forensic Biology BS				29			23			15		
Biology/Pre-Dentistry BS				17			15			3		
Biology/Pre-Medicine BS				53			28			13		
Biology/Pre-Optometry BS				78			43			17		
Biology/Pre-Pharmacy BS				9			3			0		
Biology/Pre-Physician Assnt. BS				4			4			2		
Biology/Pre-Physical Therapy BS				26			19			10		
Biology/Pre-Veterinary Medicine BS				25			15			8		
Biotechnology BS				27			31			30		
Pre-Science AS				129			118			105		
PROGRAM LOCATION TOTAL	0	0	0	465	0	0	481	0	0	443	0	0
DEPARTMENT TOTAL		0			465			481			443	

ENGLISH, LITERATURE & WORLD LANGUAGES												
English BA				18			22			21		
Journalism & Technical Communication BS				19			12			13		
Liberal Arts AA				47			37			23		
Spanish for the Professions BS				6			5			4		
Technical & Professional Communication BS				9			6			8		
Technical & Professional Comm. Multimedia BS				1			0			1		
PROGRAM LOCATION TOTAL	0	0	0	100	0	0	82	0	0	70	0	0
DEPARTMENT TOTAL	0			100			82			70		

HUMANITIES												
Applied Speech Communication AA				5			2			0		
Applied Speech Communication BS				2			0			0		
Communication Studies AA				16			18			25		
Communication Studies BS				8			12			17		
History BA				19			14			16		
Social Justice BS				2			3			3		
Sports Communication BS				57			48			52		
Sports Communication CERT				1			0			2		
PROGRAM LOCATION TOTAL	0	0	0	110	0	0	97	0	0	115	0	0
DEPARTMENT TOTAL		0			110			97			115	

<sup>\*</sup>Prior to Fall 2021-22 College of Arts & Sciences

ARTS, SCIENCES AND EDUCATION		2020/2	1		2021/22	2	:	2022/23	3	:	2023/24	1
ANTS, SCIENCES AND EDUCATION	ON	OFF	OL	ON	OFF	OL	ON	OFF	OL	ON	OFF	OL
MATHEMATICS												
Actuarial Science BS				17			15			10		
Applied Mathematics BS				8			3			2		
Applied Mathematics/Computer Science BS				15			16			22		
Pre-Engineering AS				1			1			0		
PROGRAM LOCATION TOTAL	0	0	0	41	0	0	35	0	0	34	0	0
DEPARTMENT TOTAL	0				41			35			34	

PHYSICAL SCIENCES												
Biochemistry BA							1			0		
Biochemistry BS				6			13			7		
Chemistry BA				11			13			9		
Industrial Chemistry BS				9			9			9		
Industrial Chemistry Technology AAS				3			3			2		
Industrial Chemistry Technology CERT				1			1			0		
Natural Science AS				1			1			3		
Pre-Pharmacy AS				157			52			8		
Pre-Pharmacy AAS							71			114		
PROGRAM LOCATION TOTAL	0	0	0	188	0	0	164	0	0	152	0	0
DEPARTMENT TOTAL		0			188			164			152	

SCHOOL OF EDUCATION								
Adv CTE Administration			1			1		
Advanced Workforce Development					1			1
Art Education NDCT-K	1		0			0		
Biology Education BS	16		16			13		
Busn Mgmt Mktg Tech Teaching BS	3		5			3		
Career Tech Education Post Sec Admn MTE	2		5			3		
Career Tech Education Train Dev MTE	2		3			2		
Career & Technical Education Instructor MTE	13	1	16	1		23	0	
Certification English Education NCT						1		
Certification Elementary Education NDCT				1		1	0	
Certification Graduate NDCT	1		18	1		23	0	
Certification - Math Education NDCT	2		1			0		
Certification Social Studies CERT	1		0			0		
Certification Undergraduate NDCT			2	1		2	1	
Chemistry Education BS	4		1			2		
Curriculum & Instuction Administrative MED			1			0		
Curriculum & Instuction Special Needs MED	8	1	11	0		13	0	
Curriculum & Instruction Subject Area MED	3	1	4	0		1	0	
Early Childhood Education AAS	19		22			25		
Early Childhood Education BS	29	60	25	58		18	62	
Educational Leadership MS	7		13			11		
Elementary Education BS	135	131	136	119		124	87	
English Education BS	26		26			32		
Geography Education BS						1		
History Education BS	4		4			1		

ADTS SCIENCES AND EDUCATION		2020/21		7	2021/22	2	1 2	2022/2	3	1 2	2023/24	1
ARTS, SCIENCES AND EDUCATION	ON	OFF	OL	ON	OFF	OL	ON	OFF	OL	ON	OFF	OL
SCHOOL OF EDUCATION - Continued												
Mathematics Education BS				22			17			18		
Mathematics Education CERT										1		
Political Science Education BS				1			0			0		
Pre-Teaching Elementary AA				38			36			40		
Pre-Teaching Secondary AA				34			31			32		
Pro-Mo-Ted-Technical Education BS						8			6			23
Social Studies Education BS				45	1		46	0		53	2	
Social Studies/Elementary BS					7			2			1	
Technical Education BS								4	1	1	1	1
PROGRAM LOCATION TOTAL	0	0	0	416	202	8	440	187	8	445	154	25
DEPARTMENT TOTAL		0			626			635			624	
Political Science BS Psychology AA Psychology BS Sociology BA PROGRAM LOCATION TOTAL	0	0	0	9 45 148 4 <b>206</b>	0	0	4 71 159 1 <b>235</b>	0	0	1 56 153 0 210	0	0
DEPARTMENT TOTAL		0			206			235			210	
SOCIAL WORK												
Master of Social Work MSW				37	35		43	30		47	30	6
Social Work AA				79			82			78		
Social Work BSW				127	30		104	27		105	22	
	0	0	0	243	65	0	229	57	0	230	52	6
PROGRAM LOCATION TOTAL	U											
PROGRAM LOCATION TOTAL  DEPARTMENT TOTAL	U	0			308			286			288	
	0	0	0	1,848	308 268	46	1,865	286	51	1,797	288	81

BUSINESS		2020/2	1		2021/22	2	:	2022/2	3		2023/24	4
BUSINESS	ON	OFF	OL	ON	OFF	OL	ON	OFF	OL	ON	OFF	OL
<b>ACCOUNTANCY, FINANCE &amp; INFORMATION SYSTE</b>	MS											
Accountancy AAS	20			20			15			12		
Accountancy BS	68	62		54	49		44	36		49	31	
Accountancy/Computer Info Systems BS	0			0			2			2		
Accountancy/Finance BS	28			28			25			26		
Advanced Studies Business Inteligence CERT	2			1			0			0		
Advanced Studies Project Mgmt CERT	4			1			0		1	0		0
Advanced Studies Investment CERT							1			0		
Artificial Intelligence BS							5			9		
Computer Information Systems AAS	21			15			21			23		
Computer Information Systems BS	64	36		53	31		45	21		37	24	
Computer Information Technology AAS							5			10		
Computer Information Technology BS	52	27		47	35		43	40		34	40	
Computerized Business Apps CERT				1			0			0		
Cybersecurity CERT			2	1		0	0		1	0		0
Cybersecurity-Ethical Hacking CERT			1			0			0			0
Digital Forensics/Cybersecurity CERT							1			0		
Finance BS	45			47			56			61		
Information Security & Intelligence AAS	6			6			10			7		
Information Security & Intelligence BS	104	4	4	110	3	11	113	0	16	100	0	20
Information Security & Intelligence MISI	7		11	13		13	11		15	14		8
Project Management BS	3		4	5		10	5		13	10		15
Project Management CERT	1		3	2		4	0		1	0		2
PROGRAM LOCATION TOTAL	425	129	25	404	118	38	402	97	47	394	95	45
DEPARTMENT TOTAL		579			560			546			534	

CRIMINAL JUSTICE												
Criminal Justice AA	251			211			217			237		
Criminal Justice Corrections BS	23			18			17			14		
Criminal Justice Generalist BS	100	381		80	331		88	239		72	181	
Criminal Justice Law Enforcement BS	77			73			46	1		36	3	
Master of Criminal Justice Administration MSCJ	35	6		29	5		29	3		26	2	
PROGRAM LOCATION TOTAL	486	387	0	411	336	0	397	243	0	385	186	0
DEPARTMENT TOTAL	873			747			640			571		

MANAGEMENT												
Advanced Study Design/Innovation CERT	3			0			1			0		
Business Admin w/ Professional Tracks BS	18	31	28	21	23	35	14	17	26	19	9	29
Business Administration BS	198	134	114	228	113	96	290	96	94	284	79	94
Business Administration w/ Legal Studies BS	1			0			0			0		
Business Administration/Aviation BS		6			5			4			1	
Economics BS							1			13		
General Business AAS	179			141			146			174		
Human Resource Management BS	27	13		27	9		23	7		26	7	
Human Resource Management CERT	0	1	4	2	0	1	1	0	2	2	0	1
Leadership and Supervision CERT	0		0	0		1	2			1		
Master of Business Administration MBA	2		50	3		45	9		32	9		43
Operations & Supply Management BS	11			12			17			14		

BUSINESS		2020/2	1		2021/22	2	:	2022/23	3	7	2023/2	4
BUSINESS	ON	OFF	OL	ON	OFF	OL	ON	OFF	OL	ON	OFF	OL
MANAGEMENT - Continued												
Risk Management and Insurance BS	17			18			16		5	10		5
Small Business Management CERT	0			2			1			1		
PROGRAM LOCATION TOTAL	456	185	196	454	150	178	521	124	159	553	96	172
DEPARTMENT TOTAL	837			782			804			821		

MARKETING												
Advanced Studies in Data Analytics CERT												1
Advertising/Integrative Marketing Comm BS	3			0			1			0		
Business Data Analytics BS	17			20			18			16		
Business to Business Marketing CERT				2			0			0		
Data Science and Analytics MS									7	6	0	12
Design BS	18			35			45			47		
Digital Marketing CERT	0					1			0			0
Direct Marketing CERT	0		1	0		0	1		0	0		0
Graphic Communication AAS	14			13			9			8		
Graphic Design BS	35			22			13			2		
Graphic Media Management BS	20			19			15			21		
*Hospitality Management BS										3		
Marketing AAS	64		1	63		1	68		1	73		2
Marketing CERT							1			0		
Marketing BS	127			106			113			101		
Marketing Research CERT	1			0			0			0		
*Music & Entertainment Business BS										15		
*PGA Golf Management BS										21		
*Professional Tennis Management BS										6		
Public Relations BS	22			14			13			16		
*Restaurant & Food Industry Mgmt AAS										4		
PROGRAM LOCATION TOTAL	321	0	2	294	0	2	297	0	8	339	0	15
DEPARTMENT TOTAL		323			296			305			354	

SCHOOL OF DIGITAL MEDIA												
Digital Animation & Game Design BAS	197	93		200	75		196	71		193	59	
Digital Media Software Engineering BS		22	7	6	16	12	9	17	14	15	12	16
Digital Media AS	74			65			59			67		
Professional Esports Production BS										7	0	2
Television & Digital Media Production BS	84			61			63			51		
PROGRAM LOCATION TOTAL	355	115	7	332	91	12	327	88	14	333	71	18
DEPARTMENT TOTAL		477			435			429			422	

SPORTS, ENTERTAINMENT, & HOSPITALITY M	ANAGEMEN	IT.								
,	I		1		_			_		
Event Management CERT			1		U			0		
*Hospitality Management BS	64	10	53	13	40	12		22	3	
*Music & Entertainment Business BS	49		43		43			27		
*PGA Golf Management BS	105		97		86			63		
Professional Brew Management AAS	2		1		1			0		
Professional Export Production BS					1		1	0		0
*Professional Tennis Management BS	36		25		20			11		

 $<sup>* \</sup>textit{Fall 2023 Students were enrolled in both the Marketing \& Sports, Entertainment \& Hospitality Management Departments.}\\$ 

BUSINESS		2020/2	1	:	2021/22	2	:	2022/23	}	:	2023/24	ļ
BUSINESS	ON	OFF	OL	ON	OFF	OL	ON	OFF	OL	ON	OFF	OL
SPORTS, ENTERTAINMENT, & HOSPITALITY MANAGEMENT - Continued												
*Restaurant & Food Industry Mgmt AAS	10			10			11			5		
Restaurant & Food Industry Mgmt CERT										1		
PROGRAM LOCATION TOTAL	266	10	0	230	13	0	202	12	1	129	3	0
DEPARTMENT TOTAL	276			243			215			132		

COLLEGE LOCATION TOTAL	2,309	826	230	2,125	708	230	2,146	564	229	2,133	451	250
COLLEGE TOTAL		3,365			3,063			2,939			2,834	

<sup>\*</sup>Fall 2023 Students were enrolled in both the Marketing & Sports, Entertainment & Hospitality Management Departments.

IALL	LIVING	LLIV	ILIVI	וטורו	NOGI	IX/~IV	•					
ENGINEERING TECHNOLOGY	2	020/2	l	2	021/22		2	022/23		2	2023/2	4
ENGINEERING TECHNOLOGY	ON	OFF	OL	ON	OFF	OL	ON	OFF	OL	ON	OFF	OL
ARCHITECTURAL TECHNOLOGY & FACILITY MAN	AGEMEN	T										
Architectural Technology AAS	90			86			92			79		
Architecture & Sustainability BS	24			32			38			37		
Facilities Management BS	20			23			14			9		
PROGRAM LOCATION TOTAL	134	0	0	141	0	0	144	0	0	125	0	0
DEPARTMENT TOTAL		134			141			144			125	
AUTOMOTIVE												
Automotive Engineering Technology BS	131			125			123			137		
Automotive Management BS	21	1	3	26	0	0	18	0	3	19	0	2
Automotive Management (2+2) BS	10	0	16	7	0	13	7	1	12	8	1	16
Automotive Service Technology AAS	29			46			41			49		
PROGRAM LOCATION TOTAL	191	1	19	204	0	13	189	1	15	213	1	18
DEPARTMENT TOTAL		211			217			205			232	
CONSTRUCTION TECHNOLOGY & MANAGEMEN	Т											
Building Construction Technology AAS	181			171			175			186		
Civil Eng Tech- Hwy Emphasis AAS	9			14			14			9		
Construction Administration CERT					2			2			0	
Construction Management BS	64	15		72	11		74	8		55	8	
PROGRAM LOCATION TOTAL	254	15	0	257	13	0	263	10	0	250	8	0
DEPARTMENT TOTAL		269			270			273			258	
ELECTRONICS (CNS												
ELECTRONICS/CNS Computer Networks & Systems BS	23			25			19			11		
·	15			25 18			17			11 14		
Electrical/Electronics Engineering Tech BS										7		
Industrial Electronics Technology AAS  PROGRAM LOCATION TOTAL	43 <b>81</b>	0	0	40 <b>83</b>	0	0	39 <b>75</b>	0	0	32	0	0
DEPARTMENT TOTAL	81	81	U	83	83	U	/3	75	U	32	32	U
DEFARTMENT TOTAL		01			65			7.5			32	
HEAVY EQUIPMENT												
Heavy Equipment Service Engineering BS	25			20			15			16		
Heavy Equipment Technology AAS	41			37			59			60		
PROGRAM LOCATION TOTAL	66	0	0	57	0	0	74	0	0	76	0	0
DEPARTMENT TOTAL		66			57			74			76	
HVACR												
HVACR Eng. Tech. & Energy Mgmt. BS	49		67	36		68	41		74	50		61
HVACR Technology AAS	71			64			58			56		
PROGRAM LOCATION TOTAL	120	0	67	100	0	68	99	0	74	106	0	61
0.50 4.054 4.54 5.054 4.												

DEPARTMENT TOTAL

ENCINEEDING TECHNOLOGY	2	020/21		20	021/22		2	022/23		2	2023/24	ı
ENGINEERING TECHNOLOGY	ON	OFF	OL	ON	OFF	OL	ON	OFF	OL	ON	OFF	OL
MANUFACTURING ENGINEERING TECHNOLOGY												
Basic CNC Programing & Machine Operation CERT	0			0			1			0		
Engineering Technology AAS										21		
Industrial Technology & Mgmt BAS		93			54			67			68	
Lean Technology		2			1		1	1		0	0	
Manufacturing Engineering Technology BS	38	72		38	63		41	50		24	44	
Manufacturing Technology AAS	31			24			23			33		
Product Design CERT										1		
Quality Technology CERT	1	0		1	1		0	1		0	0	
PROGRAM LOCATION TOTAL	70	167	0	63	119	0	66	119	0	79	112	0
DEPARTMENT TOTAL		237			182			185			191	
MECHANICAL DESIGN												
Mechanical Engineering Technology AAS	119			108			84			90		
Mechanical Engineering Technology BS	65			60			60			58		
Product Design Engineering Technology BS	61	24		52	17		51	16		46	19	
PROGRAM LOCATION TOTAL	245	24	0	220	17	0	195	16	0	194	19	0
DEPARTMENT TOTAL		269			237			211			213	
							•					
PLASTICS & RUBBER												
Plastics Engineering Technology BS	45			40			30			26		
Plastics/Polymer Eng Tech AAS	70			52			35			30		
Rubber Engineering Technology BS	4			1			2			0		
PROGRAM LOCATION TOTAL	119	0	0	93	0	0	67	0	0	56	0	0
DEPARTMENT TOTAL		119			93			67			56	
						•						
SURVEYING												
Surveying Engineering BS	34			32			22			18		
Surveying Technology AAS	17			13			8			18		
PROGRAM LOCATION TOTAL	51	0	0	45	0	0	30	0	0	36	0	0
DEPARTMENT TOTAL		51			45			30			36	
WELDING ENGINEERING TECHNOLOGY												
Welding Engineering Technology BS	99			110			110			94		
Welding Technology AAS	129			130			113			122		
PROGRAM LOCATION TOTAL	228	0	0	240	0	0	223	0	0	216	0	0
DEPARTMENT TOTAL		228			240			223			216	
COLLEGE LOCATION TOTAL	1,559	207	86	1,503	149	81	1,425	146	89	1383	140	79
COLLEGE TOTAL		1,852			1,733			1,660			1,602	

HEALTH PROFESSIONS	7	2020/2	1	2	2021/22	2	2	2022/23	3	2	0223/2	4
HEALTH PROFESSIONS	ON	OFF	OL	ON	OFF	OL	ON	OFF	OL	ON	OFF	OL
DENTAL HYGIENE & PUBLIC HEALTH												
Dental Hygiene AAS	85			181			237			56		
Dental Hygiene BS			33			27			22			9
Master of Public Health MPH			30			21			11			8
Public Health BS	15			13			3			0		
PROGRAM LOCATION TOTAL	100	0	63	194	0	48	240	0	33	56	0	17
DEPARTMENT TOTAL	163			242			273			73		

DIAGNOSTIC, LAB-THERAPEUTIC SCIENCE												
Dental Hygiene AAS							19			193		
Dental Hygiene BS									4	1		10
Diagnostic Medical Sonography AAS	46			82			102			134		
Medical Laboratory Science BS	51			55			48			45		
Medical Laboratory Technology AAS	6			9			1			0		
Molecular Diagnostics BS	1			0			0			0		
Nuclear Medicine Technology BS	6	31		11	34		6	38		21	22	
Radiography AAS	78			95			92			119		
Respiratory Care AAS	20			6			0	0		0		
Respiratory Therapy BS	3		15	2		14	1		13	0		4
Vascular Ultrasound CERT						1			0			0
Undeclared Major graduate NDGD			1			0			0			0
PROGRAM LOCATION TOTAL	211	31	16	260	34	15	269	38	17	513	22	14
DEPARTMENT TOTAL		258			309			324			549	

HEALTH ADMIN & HEALTH INFORMATION												
Allied Health Science AAS	367			175			156			158		
Allied Health Science BS	79		41	59		40	55		35	48		22
Cancer Information Management CERT		0	1		0	0		0	0		0	0
Gerontology CERT						1			1			1
Health Care Systems Admin BS	74	18		54	15		47	10		43	6	
Health Information Management BS	18	6	12	18	3	11	23	0	7	19	0	7
Health Information Technology AAS	20	2		19	0		14	0		7	0	
Lean Healthcare CERT			1			0			0			0
Long Term Care CERT			34			33	1		20	0		17
Master of Healthcare Admin MHA			42			45			41			33
Master of Public Health MPH									1			4
PROGRAM LOCATION TOTAL	558	26	131	325	18	130	296	10	105	275	6	84
DEPARTMENT TOTAL		715			473			411			365	

HEALTH PROFESSIONS	- 2	2020/2	1	20	021/22		2	2022/2	3	2	2023/24	4
HEALTH PROFESSIONS	ON	OFF	OL	ON	OFF	OL	ON	OFF	OL	ON	OFF	OL
SCHOOL OF NURSING												
Doctor of Nursing Practice DNP			5			3			1			6
Master of Science in Nursing MSN			100			89			76			46
Nursing BS	3	2	139	0	2	94	0	0	52	0	1	39
Nursing BSN	145			221			233			249		
Nursing Education CERT	0		1	0		1	0		1	0		0
PROGRAM LOCATION TOTAL	148	2	245	221	2	187	233	0	130	249	1	91
DEPARTMENT TOTAL	395			410			363			341		

COLLEGE LOCATION TOTAL	1,017	59	455	1,000	54	380	1,038	48	285	1,093	29	206
COLLEGE TOTAL		1,531			1,434			1,371			1,328	

		2020/2	1	2	2021/22			2022/23	3	- :	2023/24	1
KENDALL	KEN	OFF	OL	KEN	OFF	OL	KEN	OFF	OL	KEN	OFF	OL
DESIGN STUDIES												
Collaborative Design BFA	14			12			7			8		
Design AFA				7			28			39		
Digital Art and Design BFA	100			82			80			97		
Digital Media BFA	12			2			1			0		
Furniture Design BFA	12			8			3			0		
Graphic Design BFA	107			100			85			78		
Illustration BFA	106			96			85			69		
Industrial Design BFA	31			14			5			2		
Interior Design BFA	67			60			49			51		
Life Sci & Pre-Med Illustration				5			8			6		
Master of Architecture MARCH	18			11			15			17		
Master of Arts Design MA	5			3			1			2		
Medical Illustration BFA	26			12			7			3		
Metals/Jewelry Design BFA	6			3			2			1		
Product Design BFA				16			24			29		
Special Program NDSP	3			4			2			3		
Visual and Critical Studies	6			2			2			0		
PROGRAM LOCATION TOTAL	513	0	0	437	0	0	404	0	0	405	0	0
DEPARTMENT TOTAL		513			437			404			405	
FINE ARTS/FOUNDATION												
Art Education BFA	15			11			4			0		
Drawing BFA	14			11			12			18		
Fashion Studies BFA	28			37			40			41		
Fine Arts Painting MFA	12			11			7			6		
Fine Arts Printmaking MFA	2			0			0			0		
Painting BFA	12			10			9			12		
Photography BFA	32			29			17			21		
Printmaking BFA	3			3			0			0		
Sculpture/Functional Art BFA	9			9			7			8		
Studio Arts AFA										3		
Studio Arts BFA										2		
Undecided BFA	14			7			5			7		
PROGRAM LOCATION TOTAL	141	0	0	128	0	0	101	0	0	118	0	0
DEPARTMENT TOTAL		141			128			101			118	
LIBERAL ARTS & SCIENCES/ARTS HISTORY							_			_		
Art History BS	1			1			2			0		
Art History Academic Option BA	0			2			1			3		
Art History Academic Option BS	,			2			1			0		
Art History Studio Option BA	4			2 4			1 0			2		
Master of Art Education  PROGRAM LOCATION TOTAL	4 9	0	0	9	0	0	5	0	0	5	0	0
	9	_	U	9	-	U	3	_	U	3	-	U
DEPARTMENT TOTAL		9			9			5			5	
Fast Track NDUG	58			56			55			49		
PROGRAM LOCATION TOTAL	58			56			55			49		
DEPARTMENT TOTAL		58			56			55			49	
COURCE LOCATION TOTO				65-			F.0-					
COLLEGE LOCATION TOTAL	721	764		630	0	0	565	0	0	577	0	0
COLLEGE TOTAL		721			630			565			577	

MICHIGAN COLLEGE OF	7	2020/21	<u> </u>	2	021/22	<u> </u>	2	2022/23		2	2023/24	ļ
OPTOMETRY	ON	OFF	OL	ON	OFF	OL	ON	OFF	OL	ON	OFF	OL
OPTOMETRY												
Optometry OD	145			146			144			144		
PROGRAM LOCATION TOTAL	145	0	0	146	0	0	144	0	0	144	0	0
DEPARTMENT TOTAL		145			146			144			144	
COLLEGE LOCATION TOTAL	145	0	0	146	0	0	144	0	0	144	0	0
COLLEGE TOTAL		145			146			144			144	

#### **FALL ENROLLMENT BY PROGRAM**

PHARMACY	2	2020/21		2	2021/22		2	2022/23	}	2	023/24	ļ
FHARIVIACT	ON	OFF	OL	ON	OFF	OL	ON	OFF	OL	ON	OFF	OL
PHARMACY												
Pharmacy PD	495			473			437			378		
PROGRAM LOCATION TOTAL	495	0	0	473	0	0	437	0	0	378	0	0
DEPARTMENT TOTAL		495			473			437			378	
COLLEGE LOCATION TOTAL	495	0	0	473	0	0	437	0	0	378	0	0
COLLEGE TOTAL	495		473				437			378		

#### **FALL ENROLLMENT BY PROGRAM**

PROFESSIONAL &	2	2020/21		2	021/22		2	022/23		2	2023/24	ļ
TECHNOLOGICAL STUDIES	ON	OFF	OL	ON	OFF	OL	ON	OFF	OL	ON	OFF	OL
COLLEGE OF PROFESSIONAL & TECHNOLO	OGICAL	STUDIE	S									
Community College Leadership EDD	24	79		35	42		46	29		42	9	
PROGRAM LOCATION TOTAL	24	79	0	35	42	0	46	29	0	42	9	0
DEPARTMENT TOTAL		103		77			75			51		
COLLEGE LOCATION TOTAL	24	79	0	35	42	0	46	29	0	42	9	0
COLLEGE TOTAL		103			77			75			51	

UNIVERSITY COLLEGE	2	020/21		2	021/22	2	2	022/23		2	023/24	
UNIVERSITY COLLEGE	ON	OFF	OL	ON	OFF	OL	ON	OFF	OL	ON	OFF	OL
<b>DEVELOPMENTAL PROGRAM &amp; CURRICULU</b>	М											
Community Leadership AA							1			0		
General Studies AA	432			269			172			124		
Ready For Life Academy NDUG				5			11			11		
PROGRAM LOCATION TOTAL	432	0	0	274	0	0	184	0	0	135	0	0
DEPARTMENT TOTAL	432		274			184			135			

UNIVERSITY COLLEGE	UNIVERSITY COLLEGE													
Fast Track NDUG	267			351			521			768				
Non-Degree Undergraduate	16			18			16			17				
PROGRAM LOCATION TOTAL	283	0	0	369	0	0	537	0	0	785	0	0		
DEPARTMENT TOTAL		283		369				537			785			

COLLEGE LOCATION TOTAL	715	0	0	643	0	0	721	0	0	920	0	0
COLLEGE TOTAL		715			643			721			920	

### First Time in Any College (FTIAC) Student Profile Fall Enrollment

				Total F	TIAC					
	*2014	2015	2016	2017	2018	2019	2020	2021	2022	2023
Total	1,959	1,976	1,834	1,827	1,888	1,897	1,544	1,410	1,749	1,606

	FTIAC by Gender													
	*2014	2015	2016	2017	2018	2019	2020	2021	2022	2023				
Female	970	1,014	961	937	1,012	996	826	709	974	872				
Male	989	962	873	890	876	901	718	701	775	734				

			1	FTIAC by I	thnicity					
	*2014	2015	2016	2017	2018	2019	2020	2021	2022	2023
American Indian/Alsk Nat	9	5	7	7	8	10	9	4	25	17
Asian	26	28	35	24	19	15	13	14	24	21
Black	164	200	161	169	198	238	178	124	209	241
Hispanic	82	106	112	121	136	134	94	99	122	119
International	52	43	25	22	24	16	10	19	20	21
Native Hawaiian/Pac Isla	1	2	1	1	3	0	0	1	0	2
Two or More Races	85	84	84	83	97	86	70	36	31	42
White	1,523	1,501	1,396	1,384	1,396	1,390	1,161	1,060	1,246	1,082
Unreported	17	7	13	16	7	8	9	53	72	61

			FTIAC by	/ Full-Tim	e and Par	t-Time				
	*2014	2015	2016	2017	2018	2019	2020	2021	2022	2023
Full-Time	1,892	1,924	1,792	1,778	1,839	1,872	1,496	1,359	1,706	1,576
Part-Time	67	52	42	49	49	25	48	51	43	30

				FTIAC by	Campus					
	*2014	2015	2016	2017	2018	2019	2020	2021	2022	2023
On-Campus	1,768	1,813	1,671	1,696	1,766	1,810	1,459	1,341	1,652	1,499
Off-Campus	32	32	21	23	23	14	6	5	9	9
On-Line	0	0	0	1	0	0	3	3	8	2
Kendall	159	131	142	107	99	73	76	61	80	96

	FTIAC by Average HSGPA, ACT and SAT												
	*2014	2015	2016	2017	2018	2019	2020	2021	2022	2023			
HSGPA	3.23	3.24	3.26	3.27	3.27	3.30	3.33	3.33	3.31	3.27			
ACT COMP	21.75	21.65	21.85	22.26	22.54	21.98	22.13	22.68	21.53	21.05			
SAT Total**				1,056.52	1,055.57	1,050.60	1,044.83	1,046.61	1,037.13	1,011.52			
SAT Math**				537.20	534.48	525.43	521.17	516.89	516.15	513.20			
SAT Read/Write**				522.84	525.39	530.08	527.56	530.95	523.90	498.70			

<sup>\*</sup>Beginning Fall 2014 new break-out codes were created for Dual Enrolled FTIACS and Dual Enrolled Continuing Students, (prior to 2014 these counts were included in the FTIAC counts).

<sup>\*\*</sup>Fall 2017 SAT became Michigan's required test for high school students.

## First Time in Any College (FTIAC) Student Profile Fall Enrollment by Michigan County

MI County	2019	2020	2021	2022	2023
Alcona	3	3	3	0	1
Alger	0	3	1	3	2
Allegan	34	21	25	38	32
Alpena	1	4	3	0	6
Antrim	6	7	5	8	7
Arenac	2	2	2	2	2
Baraga	2	0	0	1	1
Barry	26	18	18	21	20
Bay	19	5	7	17	11
Benzie	4	4	9	3	7
Berrien	25	27	20	18	17
Branch	5	6	3	2	3
Calhoun	11	18	10	16	10
Cass	5	4	1	9	3
Charlevoix	6	7	11	7	6
Cheboygan	17	8	3	10	10
Chippewa	15	5	11	17	13
Clare	5	9	7	8	6
Clinton	28	17	18	19	16
Crawford	2	2	1	3	3
Delta	6	6	4	4	1
Dickinson	7	8	2	6	1
Eaton	14	15	21	20	15
Emmet	5	6	8	10	4
Genesee	35	41	32	38	33
Gladwin	9	5	8	4	3
Gogebic	1	1	0	1	1
Grand Traverse	24	19	24	23	19
Gratiot	16	10	7	12	10
Hillsdale	3	1	3	8	5
Houghton	3	2	2	4	3
Huron	4	8	12	5	17
Ingham	21	14	25	22	18
Ionia	31	20	23	24	19
losco	3	6	8	3	6
Iron	2	0	0	0	0
Isabella	14	13	10	17	20
Jackson	19	23	16	14	10
Kalamazoo	29	27	27	20	25
Kalkaska	8	6	4	4	7
Kent	265	178	203	229	225
Keweenaw	2	0	0	0	0

## First Time in Any College (FTIAC) Student Profile Fall Enrollment by Michigan County

MI County cont.	2019	2020	2021	2022	2023
Lake	6	7	5	7	13
Lapeer	16	10	9	9	16
Leelanau	10	2	3	4	6
Lenawee	10	6	0	5	7
Livingston	17	11	15	23	21
Luce	2	2	1	2	4
Mackinac	0	4	3	1	3
Macomb	58	40	36	77	44
Manistee	12	7	9	13	9
Marquette	18	10	4	2	6
Mason	12	8	6	13	6
Mecosta	77	64	66	53	52
Menominee	4	1	0	1	0
Midland	16	19	10	13	14
Missaukee	11	9	9	11	13
Monroe	10	4	3	6	7
Montcalm	41	33	33	50	30
Montmorency	2	1	3	1	1
Muskegon	67	51	44	78	77
Newaygo	50	52	36	43	53
Oakland	91	87	75	77	63
Oceana	16	18	19	23	10
Ogemaw	6	2	0	1	5
Ontonagon	3	0	1	1	1
Osceola	37	41	33	34	31
Oscoda	6	0	1	4	2
Otsego	19	8	4	5	5
Ottawa	112	100	85	117	108
Presque Isle	2	2	2	3	1
Roscommon	5	2	6	4	2
Saginaw	30	21	26	36	33
Sanilac	13	7	6	13	9
Schoolcraft	0	1	1	4	0
Shiawassee	8	11	11	11	7
St. Clair	23	15	8	17	12
St. Joseph	1	2	5	7	2
Tuscola	11	10	11	14	8
Van Buren	18	9	11	8	11
Washtenaw	24	22	14	20	20
Wayne	153	105	67	103	134
Wexford	25	31	20	23	27
Total	1,779	1,414	1,298	1,607	1,491

## First Time in Any College (FTIAC) Student Profile Fall Enrollment by Top 20 High Schools and Top 20 Majors

High School	2023
Big Rapids High School	30
Miscellaneous High School	19
Fremont High School	18
Rockford Senior High School	18
Cadillac Senior High School	16
Coopersville High School	16
Pine River Area High School	16
Mona Shores High School	15
South Christian High School	15
Caledonia High School	14
Newaygo High School	14
Sparta High School	14
Spring Lake High School	14
East Kentwood High School	13
Home School	13
Hudsonville High School	13
Byron Center High School	12
Cedar Springs High School	12
Northview High School	12
Sault Area High School	12

Major	2023
Criminal Justice	122
General Business	81
Biology	80
General Studies	72
Alliend Health Science	70
Nursing - BSN	65
Dental Hygine	61
Diagnostic Medical Sonography	49
Marketing	49
Building Construction Tech	45
Psychology	45
Welding Technology	44
Buisness Administration	42
Pre-Science	40
Pre-Pharmacy	37
Digital Administration Game Design	36
Mechanical Engineering Tech	30
Automotive Engineering Tech	27
Social Work	26
Elementary Education	25

## First Time in Any College (FTIAC) Student Profile Fall Enrollment by States and Countries

State	2023
Alaska	2
California	1
Colorado	2
Florida	13
Hawaii	1
Iowa	1
Illinois	19
Indiana	18
Kentucky	2
Massachusetts	1
Maryland	3
Michigan	1,491
North Carolina	2
New York	3
Ohio	9
Oregon	1
Pennsylvania	2
Texas	7
Virginia	2
Wisconsin	4

Country	2023
Azerbaijan	1
Canada	4
Ethiopia	1
India	1
Italy	1
Japan	2
South Korea	1
Madagascar	1
Mexico	1
Netherlands	3
Nepal	1
Qatar	1
Sweden	1
United States	1
Vietnam	1

### Transfer Student Profile Fall Enrollment

Total Transfer										
2014 2015 2016 2017 2018 2019 2020 2021 2022 2023									2023	
Total	1,546	1,473	1,391	1,253	1,232	1,123	897	840	795	735

Transfer by Gender											
	2014	2015	2016	2017	2018	2019	2020	2021	2022	2023	
Female	796	701	714	657	655	579	465	455	448	392	
Male	750	772	677	596	577	544	432	385	347	343	

	Transfer by Ethnicity											
	2014	2015	2016	2017	2018	2019	2020	2021	2022	2023		
American Indian/Alsk Nat	8	11	10	11	3	9	5	4	11	9		
Asian	22	18	26	17	24	19	19	16	14	23		
Black	141	108	108	105	107	86	70	66	52	54		
Hispanic	85	92	71	85	68	66	57	61	47	59		
International	52	36	26	36	29	22	9	10	8	13		
Native Hawaiian/Pac Isla	2	2	2	1	0	1	1	0	2	0		
Two or More Races	41	44	35	52	43	51	33	36	18	19		
White	1,170	1,150	1,103	931	946	850	695	626	618	535		
Unreported	25	12	10	15	12	19	8	21	25	23		

Transfer by Full-Time and Part-Time											
	2014	2015	2016	2017	2018	2019	2020	2021	2022	2023	
Full-Time	871	853	828	745	724	637	541	524	547	522	
Part-Time	675	620	563	508	508	486	356	316	248	213	

	Transfer by Campus												
	2014	2015	2016	2017	2018	2019	2020	2021	2022	2023			
On-Campus	704	699	706	647	633	578	481	486	470	405			
Off-Campus	541	509	428	396	392	352	256	220	190	167			
On-Line	180	158	155	131	125	134	106	75	79	93			
Kendall	121	107	102	79	82	59	54	59	56	70			

Transfer by Average HSGPA, ACT and SAT										
	2014	2015	2016	2017	2018	2019	2020	2021	2022	2023
HSGPA	3.04	3.07	3.12	3.10	3.13	3.17	3.22	3.29	3.30	3.28
ACT COMP	20.50	20.78	20.91	20.85	20.55	20.58	20.37	20.15	20.39	20.28
SAT Total**				1,030.00	1,048.10	1,047.26	1,054.19	1,056.58	1,035.97	1,059.52
SAT Math**				490.00	518	519.44	533.18	526.16	513.34	523.23
SAT Read/Write**				540.00	533	530.20	524.08	534.17	525.16	537.14

<sup>\*\*</sup>Fall 2017 SAT became Michigan's required test for high school students.

## Transfer Student Profile Fall Enrollment by Michigan County

MI County	2019	2020	2021	2022	2023
Alcona	1	0	0	0	1
Alger	0	0	0	0	0
Allegan	15	8	10	3	10
Alpena	10	8	4	5	2
Antrim	5	2	7	6	7
Arenac	6	0	0	0	1
Baraga	0	1	0	1	0
Barry	5	6	4	7	7
Bay	19	8	13	8	13
Benzie	2	6	4	3	2
Berrien	25	20	15	13	22
Branch	5	4	3	2	2
Calhoun	11	5	8	4	6
Cass	13	9	16	11	1
Charlevoix	5	2	6	6	6
Cheboygan	5	1	3	1	3
Chippewa	4	1	2	0	1
Clare	4	5	5	2	9
Clinton	9	9	7	13	8
Crawford	1	1	1	0	1
Delta	3	1	2	0	1
Dickinson	1	0	3	0	0
Eaton	11	17	15	3	7
Emmet	6	4	3	5	2
Genesee	45	34	27	26	23
Gladwin	5	2	1	3	1
Gogebic	1	0	1	0	0
Grand Traverse	37	40	25	27	19
Gratiot	4	4	2	3	5
Hillsdale	0	2	0	0	2
Houghton	3	2	1	1	2
Huron	7	5	0	0	0
Ingham	31	25	20	18	11
Ionia	10	9	12	9	13
losco	2	1	0	1	1
Iron	1	1	1	0	0
Isabella	7	4	5	9	4
Jackson	7	11	8	8	1
Kalamazoo	20	11	11	13	11
Kalkaska	8	8	2	4	1
Kent	189	132	149	150	132
Lake	4	1	2	1	1

## Transfer Student Profile Fall Enrollment by Michigan County

MI County cont.	2019	2020	2021	2022	2023
Lapeer	8	12	6	6	5
Leelanau	1	4	6	4	2
Lenawee	2	1	4	0	3
Livingston	16	5	10	6	5
Luce	1	0	0	0	0
Mackinac	1	0	0	1	0
Macomb	45	41	31	35	22
Manistee	5	13	8	14	2
Marquette	2	4	1	1	4
Mason	12	20	9	14	14
Mecosta	31	17	16	23	25
Menominee	0	0	1	0	0
Midland	13	12	10	10	9
Missaukee	2	3	1	2	1
Monroe	2	1	1	2	1
Montcalm	31	13	22	20	10
Montmorency	1	1	0	0	0
Muskegon	43	41	35	32	35
Newaygo	13	12	8	15	21
Oakland	54	38	36	36	23
Oceana	6	7	8	4	7
Ogemaw	1	2	1	0	2
Ontonagon	0	0	0	0	0
Osceola	11	9	4	9	9
Oscoda	1	2	3	1	0
Otsego	0	6	3	2	0
Ottawa	48	35	40	40	36
Presque Isle	2	1	2	1	0
Roscommon	5	3	1	2	0
Saginaw	26	25	17	15	17
Sanilac	3	1	1	2	0
Schoolcraft	0	0	0	0	0
Shiawassee	3	6	12	3	8
St. Clair	22	26	7	12	12
St. Joseph	2	5	3	3	6
Tuscola	4	5	3	2	3
Van Buren	7	6	5	10	5
Washtenaw	12	4	3	3	5
Wayne	41	38	48	35	27
Wexford	7	7	13	10	6
Total	1,031	836	777	741	664

# Transfer Student Profile Fall Enrollment by Top 20 Majors

Major	2023
Buisness Administration	59
Criminal Justice - Generalist	42
Early Childhood Education	27
Dental Hygiene	27
Elementary Education	24
Digital Animation Game Design	21
HVACR Eng Tech and Enrgy Mgmt	21
Social Work	18
Digital Art and Design	17
Psychology	17
Computer Information Technology	16
Info Security and Intelligence	16
Biology	15
Interior Design	15
Nursing - BSN	15
Nursing	14
Building Construction Tech	13
Computer Information Systems	13
Manufacturing Engineering Tech	13
Pre-Pharmacy	12

# Transfer Student Profile Fall Enrollment by States and Countries

State	2023
Alaska	3
Alabama	1
Arizona	1
California	8
Colorado	1
Florida	2
Gorgia	2
Iowa	3
Illinois	13
Indiana	3
Kansas	1
Louisianna	1
Michigan	664
Minnesota	1
Missouri	3
North Carolina	1
Nebraska	1
New Hampshire	1
New York	1
Ohio	3
Oklahoma	1
Pennsylvania	2
South Carolina	1
Tennessee	2
Texas	1
Virginia	1
Washington	1
Wisconsin	1

Country	2023
Australia	2
Belgium	1
Japan	1
South Korea	2
Malawi	1
Mexico	1
Netherlands	2
Parkistan	1
Romania	1
Vietnam	1

# Graduate/Graduate Professional Admits Profile Fall Enrollment

Total Graduate/Graduate Professional Admits										
	2014	2015	2016	2017	2018	2019	2020	2021	2022	2023
Total	320	352	322	341	305	324	278	248	283	271

Graduate/Graduate Professional Admits by Gender										
	2014	2015	2016	2017	2018	2019	2020	2021	2022	2023
Female	175	220	204	217	185	221	195	164	191	164
Male	145	132	118	124	120	103	83	84	92	107

	Graduate/Graduate Professional Admits by Ethnicity									
	2014	2015	2016	2017	2018	2019	2020	2021	2022	2023
American Indian/Alsk Nat	0	2	1	2	3	5	2	0	5	1
Asian	9	5	8	7	9	11	7	6	11	8
Black	13	5	5	12	14	11	6	7	23	19
Hispanic	12	16	6	8	13	16	13	9	6	10
International	29	42	11	11	9	11	6	16	6	18
Native Hawaiian/Pac Isla	0	1	0	0	0	1	0	0	0	0
Two or More Races	3	3	9	4	7	10	6	7	10	7
White	179	198	214	225	190	210	186	148	173	197
Unreported	75	80	68	72	60	49	52	55	49	11

Graduate/Graduate Professional Admits by Full-Time and Part-Time										
	2014	2015	2016	2017	2018	2019	2020	2021	2022	2023
Full-Time	247	273	239	247	225	235	210	200	209	200
Part-Time	73	79	83	94	80	89	68	48	74	71

	Graduate/Graduate Professional Admits by Campus									
	2014	2015	2016	2017	2018	2019	2020	2021	2022	2023
On-Campus	255	284	247	246	219	211	183	188	212	194
Off-Campus	27	25	19	23	17	33	21	13	15	15
On-Line	20	29	40	58	54	57	66	41	48	52
Kendall	18	14	16	14	15	23	8	6	8	10

# **Graduate/Graduate Professional Admits Profile**Fall Enrollment by Michigan County

MI County	2019	2020	2021	2022	2023
Alcona	0	0	1	2	0
Alger	0	0	0	0	0
Allegan	2	2	2	5	0
Alpena	2	2	0	1	0
Antrim	1	0	0	2	2
Arenac	2	0	1	1	0
Baraga	1	0	1	0	0
Barry	3	1	0	0	2
Bay	8	4	8	4	3
Benzie	1	1	3	0	2
Berrien	4	4	2	3	3
Branch	1	0	2	0	1
Calhoun	3	4	0	0	2
Cass	1	0	1	0	1
Charlevoix	0	0	2	1	1
Cheboygan	1	1	0	2	2
Chippewa	0	3	0	3	2
Clare	2	2	1	4	1
Clinton	5	2	1	2	1
Crawford	0	1	0	0	1
Delta	3	0	1	3	4
Dickinson	1	1	1	0	1
Eaton	3	8	5	4	4
Emmet	2	2	2	2	0
Genesee	6	5	12	9	4
Gladwin	2	0	0	0	0
Gogebic	0	0	0	0	0
Grand Traverse	15	13	12	13	14
Gratiot	1	0	1	0	0
Hillsdale	0	1	0	0	0
Houghton	1	1	3	3	3
Huron	0	0	3	3	2
Ingham	6	12	5	6	6
Ionia	1	0	4	3	3
losco	0	1	0	1	0
Iron	0	0	0	0	0
Isabella	4	5	7	4	3
Jackson	5	1	2	2	1
Kalamazoo	9	4	5	6	3
Kalkaska	1	0	1	0	2
Kent	39	46	24	29	22
Keweenaw	0	0	1	0	0

# Graduate/Graduate Professional Admits Profile Fall Enrollment by Michigan County

MI County cont.	2019	2020	2021	2022	2023
Lake	1	2	1	0	1
Lapeer	0	3	1	1	0
Leelanau	1	3	1	1	0
Lenawee	0	1	2	0	0
Livingston	1	1	0	1	2
Luce	0	0	0	0	0
Mackinac	0	1	0	0	0
Macomb	10	5	14	17	12
Manistee	0	3	1	0	3
Marquette	4	4	1	5	0
Mason	0	2	0	4	3
Mecosta	17	7	6	12	15
Menominee	1	0	0	0	0
Midland	3	4	1	2	0
Missaukee	1	0	1	2	1
Monroe	2	0	0	1	2
Montcalm	5	5	3	3	4
Montmorency	1	0	0	0	0
Muskegon	11	10	7	10	7
Newaygo	1	5	2	2	2
Oakland	13	11	6	16	11
Oceana	1	1	0	0	3
Ogemaw	1	0	0	1	1
Ontonagon	0	0	0	0	0
Osceola	9	3	8	4	4
Oscoda	0	0	0	0	0
Otsego	1	0	0	5	2
Ottawa	19	12	11	9	16
Presque Isle	2	0	2	1	0
Roscommon	2	1	2	0	1
Saginaw	9	11	7	9	9
Sanilac	0	0	1	0	2
Schoolcraft	0	0	0	0	0
Shiawassee	1	4	0	1	2
St. Clair	7	4	1	1	6
St. Joseph	2	1	0	1	1
Tuscola	0	2	1	3	0
Van Buren	4	2	0	1	0
Washtenaw	6	3	2	4	1
Wayne	12	13	14	16	16
Wexford	3	3	2	7	3
Total	287	254	212	258	226

# Graduate/Graduate Professional Admits Profile Fall Enrollment by Top 20 Majors

Major	2023
Pharmacy	81
Master of Social Work	50
Optometry	38
Master of Business Administration	18
Criminal Justice Admin	14
Data Science and Analytics	11
Certification- Graduate	10
Master of Healthcare Admin	10
Info security and Intellgence	8
Master of Architecture	6
Career and Tech Ed Instructor	5
Master of Science in Nursing	5
Master of Public Health	3
Curr Inst- Special Needs Ed	2
Fine Arts Painting	2
Master of Arts in Design	2
Adv Studies in Data Analytics	1
Advanced Workforce Development	1
Doctor of Nursing practice	1
Educational Leadership	1

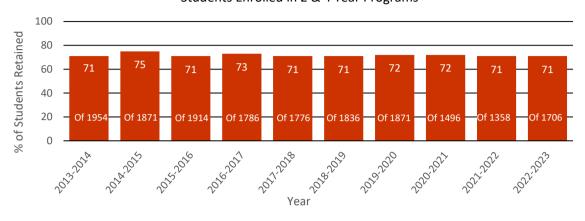
# **Graduate/Graduate Professional Admits Profile**Fall Enrollment by States and Countries

State	2023
Arizona	1
California	2
District of Columbi	1
Georgia	2
Illinois	6
Indiana	1
Massachusetts	1
Michigan	226
Minnesota	1
North Carolina	3
New Hampshire	1
New York	2
Ohio	1
Texas	2
Unknown	1
Virgina	1
Wisconsin	1

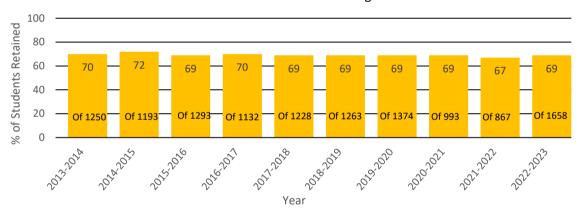
Country	2023
Canada	8
China	1
German Democrat	1
Haiti	1
India	5
South Korea	1
Pakistan	1

## FALL TO FALL FIRST-YEAR RETENTION RATES (Full-Time FTIACS)

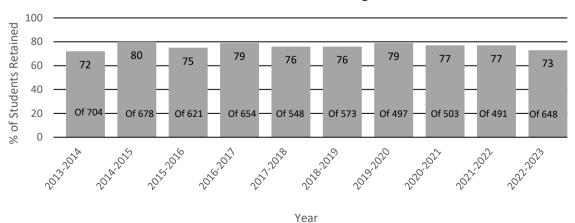
**Total University**Students Enrolled in 2 & 4 Year Programs



**2-Year**Students Enrolled in 2-Year Programs



**4-Year**Students Enrolled in 4-Year Programs



#### **GRADUATION RATES**

# Percent of Full-Time FTIAC (First Time in Any College) Students Graduating Within 2 to 6 Years

#### All Two and Four Year Degree Programs

Entering	# of	2 Yr	3 Yr	4 Yr	5 Yr	6 Yr
<u>Term</u>	FTIAC's	<b>Grad Rate %</b>				
2011	2,059	7	12	29	42	50
2012	2,084	5	13	32	48	53
2013	1,954	4	13	34	48	52
2014	1,871	5	16	39	51	54
2015	1,914	6	19	39	49	52
2016	1,786	7	19	40	51	55
2017	1,776	7	18	36	49	52
2018	1,836	7	18	38	48	
2019	1,871	6	18	35		
2020	1,496	8	18			
2021	1,358	9				

#### **Two Year Degree Programs**

Entering	# of	2 Yr	3 Yr	4 Yr	5 Yr	6 Yr
<u>Term</u>	FTIAC's	<b>Grad Rate %</b>				
2011	1,280	11	17	32	41	49
2012	1,313	7	17	31	44	49
2013	1,250	6	16	34	46	50
2014	1,193	8	22	39	47	50
2015	1,293	9	26	39	47	50
2016	1,132	10	26	41	48	52
2017	1,228	10	23	38	48	51
2018	1,263	9	23	39	46	
2019	1,374	8	22	34		
2020	993	11	23			
2021	867	13				

#### **Four Year Degree Programs**

	-	•				
<b>Entering</b>	# of	2 Yr	3 Yr	4 Yr	5 Yr	6 Yr
<u>Term</u>	FTIAC's	<b>Grad Rate %</b>				
2011	779	1	4	26	45	53
2012	771	1	6	34	54	60
2013	704	1	7	33	52	55
2014	678	1	6	40	58	62
2015	621	1	6	39	54	57
2016	654	1	6	38	56	60
2017	548	1	5	33	51	55
2018	573	2	6	36	52	
2019	497	1	7	37		
2020	503	2	7			
2021	491	1				

# PERCENT OF FULL-TIME FTIAC FALL TO FALL RETENTION FALL 2013- 14 to FALL 2022 - 23

	13-	14-	Fall 15- 16	16-	17-	18-	19-	20-	21-	22-
FULL-TIME BACHELOR STUDENTS	72%	80%	75%	79%	76%	76%	79%	77%	77%	73%
FULL-TIME ASSOCIATE STUDENTS	70%	72%	69%	70%	69%	69%	69%	69%	67%	69%
TOTAL STUDENTS	71%	75%	71%	73%	71%	71%	72%	72%	71%	71%

# FALL TO SPRING/FALL TO FALL RETENTION FALL 2018 - 2023 COHORTS

All Degree Seeking FTIACS by College

College	Fall 2018 FTIACS	Spring 2019 v. s	** Fall 2019 ** E	Fall 2019 FTIACS	Spring 2020	Fall 2020	Fall 2020 FTIA	Spring 2021	Fall 2021 ".	Fall 2021 FTIA	Spring 2022 a.	-2 % Ret Fall 2022	Fall 2022 FTIA	_	Fall 2023 % Rc.
ARTS, SCIENCES & ED	367	92%	75%	388	93%	78%	383	87%	71%	375	87%	73%	467	87%	69%
BUSINESS	295	87%	65%	295	86%	68%	420	84%	69%	384	90%	69%	503	88%	68%
ED & HUMAN SVCS	290	88%	68%	256	91%	73%	0	0%	0%	0	0%	0%	0	0%	0%
ENG TECHNOLOGY	292	87%	77%	306	87%	75%	262	91%	82%	261	91%	77%	302	93%	80%
HEALTH PROFESSIONS	193	90%	73%	227	87%	73%	159	87%	74%	188	86%	67%	288	86%	68%
KENDALL COLLEGE	99	96%	84%	73	96%	84%	76	84%	71%	61	89%	69%	80	89%	76%
UNIVERSITY COLLEGE	344	79%	63%	347	75%	60%	243	79%	62%	132	74%	57%	100	77%	56%
FSU Total	1,880	87%	71%	1,892	87%	72%	1,543	85%	71%	1,401	88%	71%	1,740	87%	70%

# Full-Time FTIAC (First Time in Any College) 1st-Year to 2nd-Year Progression Rates (% Earning 30 FSU Credit Hours 1st Fall to 2nd Fall)

Fall 2018	Fall 2019	Fall 2020	Fall 2021	Fall 2022	Fall 2023
(Fall 2016 Cohort)	(Fall 2017 Cohort)	(Fall 2018 Cohort)	(Fall 2019 Cohort)	(Fall 2020 Cohort)	(Fall 2021 Cohort)
25.59%	25.29%	23.34%	23.33%	25.02%	24.56%

# Average # of Credits for Students Taking 12+ Credits By Class Level Fall 2020 through Fall 2023

	Summer	Fall	Spring	Summer	Fall	Spring	Summer	Fall	Spring	Summer	Fall
	2020	2020	2021	2021	2021	2022	2022	2022	2023	2023	2023
Freshmen	12.00	13.59	13.84		13.64	13.81	12.83	13.70	13.85	13.00	13.69
Sophomore	13.38	13.75	13.75	12.63	13.70	13.84	13.47	13.83	13.88	12.73	13.81
Junior	13.28	13.82	13.82	13.12	13.76	13.89	13.32	13.73	13.90	13.71	13.78
Senior	13.67	13.94	13.99	13.89	13.91	13.79	13.30	13.84	13.89	13.36	13.81
Graduate	15.00	13.72	12.77	13.00	13.82	13.04		14.22	12.95		13.30
1st Professional	14.01	16.23	16.62	13.76	16.12	16.51	13.80	16.11	16.34	14.10	16.42
Total Avg	13.70	13.97	14.11	13.73	13.96	14.07	13.45	13.96	14.08	13.61	13.95
Undergrad Avg	13.56	13.77	13.86	13.71	13.76	13.83	13.30	13.77	13.88	13.42	13.77

# Full-Time Degree Seeking Transfer Students Persistence Rate (Graduated or Still Enrolled)

Fall 2018	Fall 2019	Fall 2020	Fall 2021	Fall 2022
to Fall				
<u>2019</u>	<u>2020</u>	<u>2021</u>	<u>2022</u>	<u>2023</u>
78%	79%	81%	80%	87%

#### **TRANSFER IN STUDENTS**

# STUDENTS WHO TRANSFERRED TO FERRIS STATE UNIVERSITY FROM MICHIGAN COMMUNITY COLLEGES & PUBLIC UNIVERSITIES Summer 2022, Fall 2022, Spring 2023

COMMUNITY COLLEGES		<u>UNIVERSITIES</u>				
Alpena Community College	16	Central Michigan University	38			
Bay Mill Community College	1	Eastern Michigan University	13			
Bay De Noc Community College	4	Grand Valley State University	53			
Delta College	60	Lake Superior State University	8			
Glen Oaks Community College	4	Michigan State University	19			
Gogebic Community College	4	Michigan Technological University	4			
Grand Rapids Community College	198	Northern Michigan University	23			
Henry Ford Community College	9	Oakland University	18			
Jackson College	10	Saginaw Valley State University	11			
Kalamazoo Valley Community College	26	University of Michigan - Ann Arbor	11			
Kellogg Community College	13	University of Michigan - Dearborn	3			
Kirtland Community College	6	University of Michigan - Flint	9			
Lake Michigan College	13	Wayne State University	7			
Lansing Community College	73	Western Michigan University	18			
Macomb Community College	53					
Mid Michigan College	34					
Monroe County Community College	2					
Montcalm Community College	39					
Mott Community College	35					
Muskegon Community College	71					
North Central Michigan College	21					
Northwestern Michigan College	64					
Oakland Community College	37					
Schoolcraft College	26					
Southwestern Michigan College	32					
St. Clair County Community College	18					
Washtenaw Community College	9					
Wayne County Community College	21					
West Shore Community College	35					
TRANSFERS FROM COMMUNITY COLLEGES	934	TRANSFERS FROM UNIVERSITIES	235			
TOTAL TRANSFERS FROM MI COMMUNITY COLLEGES & PUBLIC UNIVERSITIES TO FERRIS TOTAL TRANSFERS FROM OTHER THAN MI COMMUNITY COLLEGES & PUBLIC UNIVERSITIES TO FERRIS TOTAL TRANSFERS TO FERRIS						

### TRANSFER OUT STUDENTS STUDENTS WHO TRANSFERRED FROM FERRIS STATE UNIVERSITY TO OTHER COLLEGES & UNIVERSITIES PARTICIPATING IN THE NSC DATA SYSTEM Summer 2022, Fall 2022, Spring 2023

COMMUNITY COLLEGES		<u>UNIVERSITIES</u>					
Delta College	22	Aquinas College	15				
Grand Rapids Community College	89	Adrian College	3				
Henry Ford Community College	5	Alma College	3				
Kalamazoo Valley Community College	6	Baker College	8				
Kellogg Community College	6	Calvin University	9				
Lake Michigan College	4	Central Michigan University	38				
Lansing Community College	37	College for Creative Studies	5				
Macomb Community College	27	Concordia University - Ann Arbor	3				
Mid Michigan College	21	Cornerstone University Undergrads	8				
Montcalm Community College	9	Davenport University	15				
Mott Community College	9	Eastern Michigan University	7				
Muskegon Community College	28	Grand Valley State University	86				
Oakland Community College	13	Hope College	10				
Schoolcraft College	9	Jackson College	4				
Southwestern Michigan College	7	Lake Superior State University	5				
St. Clair County Community College	5	Lawrence Technological University	3				
Washtenaw Community College	8	Michigan State University	54				
Wayne County Community College	20	Michigan Technological University	10				
West Shore Community College	11	Northern Michigan University	13				
		Northwestern Michigan College	14				
		Northwestern Michigan College - Aero Park	4				
		Oakland University	13				
		Olivet University	3				
		Saginaw Valley State University	10				
		Spring Arbor University	4				
		University of Michigan	31				
		University of Michigan - Dearborn	5				
		University of Michigan - Flint	6				
		Wayne State University	7				
		Western Michigan University	17				
TOTAL TRANSFERS TO MI INSTITUTIONS (3 OR		•	749 <b>29</b>				
*TOTAL TRANSFERS TO OTHER THAN MI INSTITUTIONS (3 OR MORE TRANSERS ENROLLED) - NOT LISTED							
TOTAL TRANSFERS TO INSTITUTIONS (LESS THAN 3 TRANSFERS ENROLLED) - NOT LISTED							
TOTAL TRANSFERS FROM FERRIC STATE			004				

\*Added Fall 2022

Source: National Student Clearinghouse

**TOTAL TRANSFERS FROM FERRIS STATE** 

904

# ENROLLMENT SUMMARY OF STUDENTS BY AGE FALL 2023

#### **Full-Time Students**

	<u>Under</u>	<u>Undergraduate</u>		<u>duate</u>	First Pro	<u>fessional</u>	<u>Doctorate</u>	
Age	Men	Women	Men	Women	Men	Women	Men	Women
Under 18	38	137	0	0	0	0	0	0
18-19	1,166	1,399	0	0	0	0	0	0
20-21	1,079	1,140	4	5	16	44	0	0
22-24	615	552	19	30	95	174	0	0
25-29	115	106	11	14	69	82	0	2
30-34	35	49	3	9	8	13	1	2
35-39	19	32	8	14	1	5	3	1
40-49	11	29	4	10	0	1	12	12
50-64	7	12	1	1	2	0	3	14
65 & Over	0	1	0	0	0	0	0	0
Unknown	0	0	0	0	1	0	0	0
Total	3,085	3,457	50	83	192	319	19	31

#### **Part-Time Students**

	<u>Under</u>	graduate	Gra	<u>duate</u>	First Pro	ofessional	Doc	torate
Age	Men	Women	Men	Women	Men	Women	Men	Women
Under 18	346	407	0	0	0	0	0	0
18-19	76	60	0	0	0	0	0	0
20-21	103	115	0	2	0	0	0	0
22-24	224	220	13	20	2	5	0	0
25-29	149	155	25	49	1	1	0	0
30-34	96	107	8	25	1	0	0	0
35-39	57	58	7	37	0	0	0	0
40-49	70	84	23	40	1	0	0	1
50-64	24	41	5	18	0	0	0	0
65 & over	5	1	0	0	0	0	0	0
Unknown	0	0	0	0	0	0	0	0
Total	1,150	1,248	81	191	5	6	0	1

#### **Average Age**

	<u>Full-Time</u>	Part-Time
Undergraduate Degree Seeking	21	29
Undergraduate Non-Degree Seeking	21	17
Graduate	29	35
First Professional	24	27
Doctorate	47	42
All Students	21	26

Source: Office of Institutional Research & Testing

110 Ferris State University

#### **NCAA Graduation Rates**

#### **Federal Graduation Rate (FGR)**

Cohort Year	<u>2011/12</u>	<u>2012/13</u>	<u>2013/14</u>	<u>2014/15</u>	<u>2015/16</u>	<u>2016/17</u>
Federal Graduation Rate (FGR)	55%	62%	57%	53%	57%	60%

Federal Graduation Rate (FGR): Federally mandated calculation for all schools that offer athletic scholarships. Counts all transfers as academic failures, so essentially measures the percentage of students who complete a BA/BS from their initial school within six years.

#### **DI Graduation Success Rate (GSR)**

Cohort Year	<u>2011</u>	<u>2012</u>	<u>2013</u>	<u>2014</u>	<u>2015</u>	<u>2016</u>
DI Graduation Success Rate (GSR)	95%	89%	87%	87%	88%	N/A

Graduation Success Rate (GSR): Division I rate that accounts for transfers in/out. Also tracks graduation over six years. In addition to accounting for likely transfers in/out, the GSR also includes mid-year enrollees and non-scholarship athletes at Division I schools that do not offer athletics scholarships.

### **DII Graduation Success Rate (ASR)**

Cohort Year	<u>2011/12</u>	<u>2012/13</u>	<u>2013/14</u>	<u>2014/15</u>	<u>2015/16</u>	<u>2016/17</u>
DII Academic Success Rate (ASR)	62%	62%	65%	66%	65%	66%

Academic Success Rate (ASR): The Division II Academic Succes Rate (ASR) is calculated in much the same way as the Division I GSR. The primary difference is: The ASR includes all non-scholarship freshmen ("walk-ons"), whether or not the school or squad offers aid does not matter, and as a result, the ASR counts about 50% more student-athletes than the federal graduation rate.

Source: NCAA.org, Registrar's Office

# **DEGREES**

ACADEMIC YEAR (SUMMER, FALL, SPRING SEMESTERS)

		20	20-2	1		Г		2	021-7	22				20	22-2	2	
ARTS & SCIENCES	CERT			BS	MS	١,	CERT				MS		FRT				MS
*BIOLOGICAL SCIENCES	CLINI	73	חח	<u> </u>	1413	Ť	CLIVI	73	אט	D3	1413	Ť	LIVI	73	מא	<u> </u>	1413
Biology				21	П					2							
Biology - Environmental				5						2							
Biology - Forensic				7						3		-					$\vdash$
Biology - Pre-Dentistry				5						1		-					$\vdash$
Biology - Pre-Medicine				6		H				2		H					
Biology - Pre-Optometry				14						5		H					
Biology - Pre-Pharmacy				16		H				0		H					
Biology - Pre-Physician Assnt.				1						0		H					
Biology - Pre-Phys Therapy				2		H				2		H					
Biology - Pre-Veterinary				4						3		-					$\vdash$
Biotechnology				5		H				3		H					
Pre-Science		16			$\vdash$			1				╟					
TOTAL	0	16	0	86	0		0	1	0	23	0	╟	0	0	0	0	0
TOTAL		10	U	80	U		U		U	23	U		U	U	U	U	U
COLLEGE OF ARTS & SCIENCES					1												$\neg$
		1	1	63		╟				10		⊩					
Integrative Studies  TOTAL	0	1	0	<b>63</b>	0		0	0	0	10 10	0	H	0	0	0	0	0
TOTAL	U	1	U	03	U		U	U	U	10	U		U	U	U	U	U
ENGLISH, LITERATURE, & WORLD LANGUAGES					1												$\overline{}$
	2	1	1	ſ	П	H	1				1	H					1
Creative Writing	3		_			⊩	1		1			H					
English	1		9						1			H					
Journalism	1			_	$\vdash$	H	0			_		H					
Journalism and Technical Communication				2		H		_		2		H					
Liberal Arts		6				H		0				H					
Spanish for the Professions				8		H				0		H					
Tech-Prof Communications	<u> </u>	_	_	5			_	_		2		H	_	_	_	_	
TOTAL	4	6	9	15	0		1	0	1	4	0		0	0	0	0	0
HUMANITIES					1												$\overline{}$
		4	1	3	П	⊩		0		0	1	H					-
Applied Speech Communication		1		5	$\vdash$	⊩		0		1		H					
Communication Studies		1	_	3		H		U	_			H					
History	1		6	_					0	_		H					
Sports Communication	1		_	9	$\vdash$	H	0	_	_	2		H	_	_		_	
TOTAL	1	5	6	17	0		0	0	0	3	0		0	U	0	U	0
	1				1												
MATHEMATICS		1									1	H					
Actuarial Science				7						1		H					
Applied Mathematics				4	$\vdash$	H				1		H					
Applied Mathematics Computer Science	-			8		H	_			1		H					
Computer Science	6	_	_			H	0	_	_	_		ı	_	_			
TOTAL	6	0	0	19	0		0	0	0	3	0		0	0	0	0	0
	Т																—
PHYSICAL SCIENCES		1		_		H			_			ı		-			_
Biochemistry	<u> </u>		1	2	igwdown				0	0							Ш
Chemistry	-		5	<u> </u>	$\sqcup$				0								Ш
Industrial Chemistry				3				_		1							Ш
Industrial Chemistry Technology		5						0									Ш
Natural Science		2						0									Ш
Pre-Pharmacy		33						4									Ш
TOTAL	0	40	6	5	0		0	4	0	1	0		0	0	0	0	0

ACADEMIC YEAR (SUMMER, FALL, SPRING SEMESTERS)

		2020-21							021-2	22	2022-23					
ARTS & SCIENCES	CERT	CERT AS BA BS MS							ВА	BS	MS	CERT	AS	ВА	BS	MS
*SCHOOL OF EDUCATION DEPT																
Adv Stds-Total Qual Mgmt in Ed	1						0									
Biology Education				1						1						
Career and Tech Ed Instructor					5						2					
Career Tech Ed - Post Sec Admn					1						2					
Career Tech Ed - Train Dev					1						0					
Curr Inst - Special Needs Ed					3						1					
Curr Inst - Subject Area					2						1					
Early Childhood Education		9		24				2		14						
Educational Leadership					4						2					
Elementary Education				41						32						
English Education				5						2						
History Education				1						0						
Mathematics Education				1						2						
Pre-Teaching Elementary		3						2								
Pre-Teaching Secondary		5						0								
Pro-Mo-Ted Technical Education				3						1						
Social Studies Education				12						2						
Social Studies Elementary				3						2						
Technical Education				1						0						
TOTAL	1	17	0	92	16		0	4	0	56	8	0	0	0	0	0
<u></u>	<u> </u>															
SOCIAL & BEHAVIORAL SCIENCES									1		1					
Political Science				7						2						-
Psychology		13	_	34				2		12						-
Sociology			2						0							
TOTAL	0	13	2	41	0		0	2	0	14	0	0	0	0	0	0
SOCIAL WORK																
Social Work		13		47	42			4		26	44					
TOTAL	0	13	0	47	42		0	4	0	26	44	0	0	0	0	0
COLLEGE TOTAL	12	111	23	385	58		1	15	1	140	52	0	0	0	0	0

AS (AA, AS, AAS)
MS (MED, MS, MTE, MSW)

<sup>\*</sup>In 2021-2022, degrees were conferred for the School of Education Department in both Arts & Sciences and Arts, Sciences and Education.

ACADEMIC YEAR (SUMMER, FALL, SPRING SEMESTERS)

		20	20-2	1				202	1-22				2	022-2	23	
ARTS, SCIENCES AND EDUCATION	CERT	AS	ВА	BS	MS	П	CERT	AS	ВА	BS	MS	CERT	AS	ВА	BS	MS
*BIOLOGICAL SCIENCES																
Biology										14					19	
Biology - Environmental										5					11	
Biology - Forensic										2					3	
Biology - Pre-Dentistry										0					5	
Biology - Pre-Medicine										12					6	
Biology - Pre-Optometry										12					16	
Biology - Pre-Pharmacy										9					1	
Biology - Pre-Physician Assnt.										2					0	
Biology - Pre-Phys Therapy										3					5	
Biology - Pre-Veterinary										5					2	
Biotechnology										2					8	
Pre-Science								24					26			
TOTAL	0	0	0	0	0		0	24	0	66	0	0	26	0	76	0
COLLECT OF ARTS & SCIENCES	1															
COLLEGE OF ARTS & SCIENCES	1							2		33	-	_	T 7	1	62	
Integrative Studies	0	0	0	0	0	<b> </b>	0	3 <b>3</b>	0	33	0	0	7 <b>7</b>	0	62 62	_
TOTAL	1 0	U	U	U	U		U	3		33	U	U	/	U	62	0
ENGLISH, LITERATURE, & WORLD LANGUAGE	S															
Creative Writing							2					3				
English									2					6		
Journalism and Technical Communication										4					5	
Liberal Arts								2					9			
Spanish for the Professions										3					9	
Tech-Prof Communications										3					2	
Technical Writing CERT										3		2				
TOTAL	0	0	0	0	0		2	2	2	13	0	5	9	6	16	0
	_															
HUMANITIES								_		4	-	⊢-	Ι ο		0	
Applied Speech Communication	-							2	Н	1	ш	_	0	$\vdash$	0 4	
Communication Studies								4	<u> </u>	3	Н	_	8	1	4	
History							1		2	10	ш	_	1	4	12	
Sports Communication	+	_	_	_			1	_	H	10		$\vdash$	٠.	_	12	•
TOTAL	0	0	0	0	0		1	6	2	14	0	0	8	4	16	0
MATHEMATICS																
Actuarial Science										2					4	
Applied Mathematics										1					2	
Applied Mathematics Computer Science										4					2	
Computer Science							1					2				
Pre-Engineering								1					1			
TOTAL	0	0	0	0	0	1	1	1	0	7	0	2	1	0	8	0

**ACADEMIC YEAR (SUMMER, FALL, SPRING SEMESTERS)** 

		20	20-2	1			202	21-22					20	022-2	23	
ARTS, SCIENCES AND EDUCATION	CERT	AS	ВА	BS	MS	CERT	AS	ВА	BS	MS	CI	ERT	AS	ВА	BS	MS
PHYSICAL SCIENCES																
Biochemistry									1						4	
Chemistry								1						2		
Industrial Chemistry									2						4	
Industrial Chemistry Technology							5					2	5			
Natural Science							2						3			
Pre-Pharmacy							31						9			
TOTAL	0	0	0	0	0	0	38	1	3	0		2	17	2	8	0
*SCHOOL OF EDUCATION DEPT																
Art Education						2						0				
Biology Education									2						2	
Career and Tech Ed Instructor	1									1						5
Career Tech Ed - Post Sec Admn										1						1
Chemistry Education															1	
Curr Inst - Special Needs Ed										3						3
Curr Inst - Subject Area										1						1
Early Childhood Education							7		15				2		31	
Educational Leadership										1						4
Elementary Education									24						62	
English Education									3						5	
Mathematics Education									2						4	
Pre-Teaching Elementary							3						1			
Pre-Teaching Secondary							2						9			
Pro-Mo-Ted Technical Education									0						7	
Social Studies Education									5						13	
Social Studies Elementary									2						1	
TOTAL	0	0	0	0	0	2	12	0	53	7		0	12	0	126	14
SOCIAL & BEHAVIORAL SCIENCES																
Political Science									4	П					4	
Psychology							5		25				16		42	
Sociology								3		П					0	
TOTAL	0	0	0	0	0	0	5	3	29	0		0	16	0	46	0
SOCIAL WORK						-										
Social Work	1						20		19	3			30		54	35
TOTAL	0	0	0	0	0	0	20	0	19	3		0	30	0	54	<b>35</b>
COLLEGE TOTAL	0	0	0	0	0	6	111	8	237	10		9	126	12	412	49
COLLEGE TOTAL	U	U	U	٥	J	O	111	0	23/	10		9	120	12	412	47

AS (AA, AS, AAS)

MS (MED, MS, MTE, MSW)

<sup>\*</sup>Department name changed from *Biology* in Fall 2020

<sup>\*</sup>In 2021-2022, degrees were conferred for the School of Education Department in both Arts & Sciences and Arts, Sciences and Education.

ACADEMIC YEAR (SUMMER, FALL, SPRING SEMESTERS)

		202	0-21			202	1-22				202	2-23	
BUSINESS	CERT	AS	BS	MS	CERT	AS	BS	MS	CE	RT	AS	BS	MS
ACCOUNTANCY FINANCE & INFO SYSTEMS													
Accountancy		10	43			7	49				13	38	
Accountancy/Finance			1				5			$\neg$		3	
Advanced Studies in Business Intelligence	10				7					5			
Advanced Studies in Incident Response	3				3				9	9			
Advanced Studies in Investments										1			
Advanced Studies in Project Management	12				6				_	.0			
Cloud Computing					Ť					1			
Computerized Business Apps	2				3					3			
Computer Information Systems		5	28		<u> </u>	5	17				3	24	
Computer Information Technology			15				11			$\neg$	1	10	
Cybersecurity	0				0					2	_		
Digital Forensics/Cybersecurity									_	1			
Finance			15				11					12	
Forensic Accounting	2				3					1			
Information Security and Intelligence		2	20	12		0	28	8		$\neg$	3	29	15
Project Management	5				11		2		1	2		3	
TOTAL	34	17	122	12	33	12	123	8	4	5	20	119	15
CRIMINAL JUSTICE				1	I					_			
Criminal Justice		63	I			66	I		_	$\neg$	58		
		03	16			00	8			$\dashv$	58	8	
Criminal Justice - Corrections Criminal Justice - Generalist			167				219			-		135	
Criminal Justice - Generalist  Criminal Justice - Law Enforcement			27				19			$\dashv$		21	
Criminal Justice - Law Emorcement  Criminal Justice Admin			21	6			19	22		$\dashv$		21	16
TOTAL	0	63	210	6	0	66	246	22	H-,	0	58	164	16
TOTAL	U	03	210	U	U	00	240	22			30	104	10
MANAGEMENT													
Advanced Studies in Design & Innovation Mgt	6		l		4		l			3			
Advanced Studies in Global Logistics	1				0					)			
Advanced Studies in Incident Response	4				0				_	)			
Advanced Studies in Lean System & Leadership	2				3				_	2			
Advanced Studies in Performance Metrics	0				1					2			
BUAD w/Professional Tracks			43		_		40					21	
Business Administration			162				119			$\neg$		128	
Business Administration - Aviation			5				1			$\neg$		1	
Business Admin Legal Studies			1				0					0	
Event Management	2				0					)			
Fleet Management	4				0					1			
General Business		28				37				$\neg$	36		
Human Resource Management	18		12		12		17			9		12	
International Business	2				1					1			
Insurance					1					1			
Leadership and Supervision	17				17				_	2			
Lean Systems	4				2				_	2			
Legal Studies		0				1					0		

ACADEMIC YEAR (SUMMER, FALL, SPRING SEMESTERS)

		202	0-21			202	1-22			202	2-23	
BUSINESS	CERT	AS	BS	MS	CERT	AS	BS	MS	CERT	AS	BS	MS
MANAGEMENT - continued												
Manufacturing Operations	2				1				0			
Masters of Business Administration				35				28				35
Operations Supply Management			4				2				3	
Risk Management & Insurance			2		2		5				4	
Risk Managemet									1			
Small Business Management	7				4				7			
TOTAL	69	28	229	35	48	38	184	28	41	36	169	35
MARKETING					1							
			3		2						1	
Advertising			4				4				9	
Business Data Analytics	1		4		1		4		0		9	
Business to Business Marketing  Data Analytics	0				5				4			
·	- 0		1		3		6		4		0	
Design Digital Marketing	8		1		2		0		2		U	
Digital Marketing	0	4				5				2		
Graphic Communication		4	9		1	5	7		1		7	
Graphic Design			4				4				4	
Graphic Media Management  Marketing	1	19	46		0	18	29		4	10	26	
Marketing Research	2	19	40		0	10	23		0	10	20	
Marketing Sales					$\vdash$				2			
Professional Digital Marketing	0				1				0			
Public Relations			12		1		8		-		5	
Professional Sales			12		_		0		1		,	
User Interface Design									1			
TOTAL	12	23	79	0	13	23	58	0	15	12	52	0
			,,,				50				<u> </u>	
SCHOOL OF DIGITAL MEDIA												
Digital Media		15				15				10		
Digital Animation and Game Design			38				49				39	
Digital Media Software Eng			5				3				6	
Television Digital Media Prod			11				15				17	
TOTAL	0	15	54	0	0	15	67	0	0	10	62	0

ACADEMIC YEAR (SUMMER, FALL, SPRING SEMESTERS)

		202	0-21				202	1-22			202	2-23	
BUSINESS	CERT	AS	BS	MS		CERT	AS	BS	MS	CERT	AS	BS	MS
SPORT, ENTERTAINMENT, & HOSPITALITY													
Club Management	1					0				0			
Event Management						3				1			
Hospitality Management			33					26				23	
Music and Entertainment Business			21					9				8	
Music Industry Management			2					0				0	
Nutrition/Food Service Management	0	0			1	0	0				1		
PGA Golf Management			23		1			14				14	
Professional Brew Management		2			1		1				1		
Professional Tennis Management			7		1			11				3	
Restaurant & Food Industry Management		6			1	1	5			1	6		
Ski Resort Management	1					0				0			
TOTAL	2	8	86	0		4	6	60	0	2	8	48	0

COLLEGE TOTAL 117   154   780   53	98	160	738	58		103	144	614	66
------------------------------------	----	-----	-----	----	--	-----	-----	-----	----

AS (AA, AS, AAS) BS (BS, BAS) MS (MISI, MSCJ, MBA)

**ACADEMIC YEAR (SUMMER, FALL, SPRING SEMESTERS)** 

		202	0-21		1		202	1-22		ĪĪ		2022	-2023	
EDUCATION & HUMAN SERVICES	CERT	AS	BS	MS		CERT	AS	BS	MS	Н	CERT	AS	BS	MS
CRIMINAL JUSTICE														
Criminal Justice		4					0							
Criminal Justice - Corrections			5					0						
Criminal Justice - Generalist			86					3						
Criminal Justice - Law Enforcement				0					0					
Criminal Justice Administration				12					0					
Pre-Criminal Justice			0					0						
TOTAL	0	4	91	12		0	0	3	0		0	0	0	0
SCHOOL OF DIGITAL MEDIA														
Digital Animation and Game Design			1					0						
Digital Media Software Engineering			2					1		וו				
Digital Media		1					0			וו				
Pre-Digital Media		0					0			וו				
Television & Digital Media Production			7					0		וו				
TOTAL	0	1	10	0		0	0	1	0		0	0	0	0
*SCHOOL OF EDUCATION														
Biology Education			0					0						
Career & Technical Education - Instructor				0					0					
Career & Technical Education - Train Dev				0					0					
Curriculum & Instruction - Special Needs Ed				1					0					
Curriculum & Instruction - Subject Area				1					0					
Early Childhood Education		1	10				1	0						
Educational Leadership				1					0					
Elementary Education			1					1						
English Education			0					0						
History Education			0					0						
Mathematics Education			0					0						
Pre-Teaching Elementary		1					0							
Pre-Teaching Secondary		0					0							
Pro-Mo-TEd Technical Education			0					0						
Social Studies & Elementary Education			1					0						
Social Studies Education			0					0						
Technical Education			0					0						
TOTAL	0	2	12	3		0	1	1	0		0	0	0	0
COLLEGE TOTAL	0	7	113	15		0	1	5	0		0	0	0	0

<sup>\*2020-2021</sup> School of Education Department Degrees Conferred are also reflected in Arts & Sciences, 2021-2022 in Arts, Sciences and Education.

AS (AA, AAS) MS (MED, MS, MTE)

ACADEMIC YEAR (SUMMER, FALL, SPRING SEMESTERS)

		202	0-21			202:	1-22				2022	2-23	
ENGINEERING TECHNOLOGY	CERT	AAS	BS	MS	CERT	AAS	BS	MS		CERT	AAS	BS	MS
ARCHITECTURAL TECH & FACILITIES MGMT													
Architectural Technology		21				27					18		
Architecture & Sustainability			10				13					15	
Facility Management	3		9		0		12			0		7	
TOTAL	3	21	19	0	0	27	25	0		0	18	22	0
AUTOMOTIVE													
Automotive Engineering Technology			22				37					23	
Automotive Management			0				1		L			2	
Automotive Management (2+2)			9				4					6	
Automotive Service Technology		6				5					8		
Performance Machining	1				3					0			
Performance Motorsports	19				22					9			
TOTAL	20	6	31	0	25	5	42	0		9	8	31	0
CONSTRUCTION TECHNOLOGY & MGMT													
Building Construction Technology		64				59					38		
Civil Engineering Technology- Highway Emphasis		3				6					6		
Construction Administration	1				0					3			
Construction Management			43				66					51	
TOTAL	1	67	43	0	0	65	66	0		3	44	51	0
								1					
ELECTRONICS/CNS			1				1			1	1		ı
Computer Networks & Systems			2				5		L			4	
Electrical/Electronics Engineering Technology			5				10		L			12	
Industrial Electronics Technology		9				10					9		
TOTAL	0	9	7	0	0	10	15	0		0	9	16	0
UEANN FOLUDATAIT													
HEAVY EQUIPMENT	-				1				╟				I
Electrical Power Generation	5		1.4		1		10		H			0	
Heavy Equipment Service Engineering Tech		47	14			4.5	10				1.6	15	
Heavy Equipment Technology	-	17	1.1			15	10		H		16	1-	_
TOTAL	5	17	14	0	1	15	10	0		0	16	15	0
HVACR													
HVACR Eng Tech and Energy Mgmt			31				34					26	
			_				_					-	
HVACR Technology		29				25					13		

ACADEMIC YEAR (SUMMER, FALL, SPRING SEMESTERS)

		202	0-21				202	1-22			202	22-23	
ENGINEERING TECHNOLOGY	CERT	AAS	BS	MS		CERT	AAS	BS	MS	CER	r AAS	BS	MS
MANUFACTURING ENGINEERING TECH													
Basic CNC Prog & Machine Operations	21					20				19			
Industrial Practices	2					3				3			
Industrial Technology and Management			44					22				16	
Lean Technology						2				5			
Manufacturing Engineering Technology			27					32				43	
Manufacturing Technology		13					15				7		
Product Design	1					2				2			
Quality Leadership	1					0				0			
Quality Technology	43					59				54			
TOTAL	68	13	71	0		86	15	54	0	83	7	59	0
MECHANICAL DESIGN					ŀ				1		_		
CAD Drafting & Tool Design Technology		1			H		1			_	0		
Mechanical Engineering Technology		42	26		ŀ		48	44		_	33	40	
Product Design Engineering Technology			29		L			25				21	
TOTAL	0	43	55	0		0	49	69	0	0	33	61	0
PLASTICS & RUBBER													
Plastics Engineering Technology			21		ľ			35				24	
Plastics and Polymer Engineering Technology		23			ľ		35				15		
Rubber Engineering Technology			4		ı			0				2	
TOTAL	0	23	25	0		0	35	35	0	0	15	26	0
							,						
SURVEYING					L						_		
Advanced Geographic Information Systems	1				L	0				1			
Geographic Information Systems					L					2			
Surveying Engineering			10		L			13				8	
Surveying Technology		11					7				3		
TOTAL	1	11	10	0		0	7	13	0	3	3	8	0
WELDING ENGINEERING TECHNOLOGY													
Welding Engineering Technology			39		-			42			I	44	
Welding Technology		38	- 55		ŀ		53	72			43	+	
TOTAL	0	38	39	0	ŀ	0	53	42	0	0	43	44	0
	•												
COLLEGE TOTAL	98	277	345	0		112	306	405	0	98	209	359	0

ACADEMIC YEAR (SUMMER, FALL, SPRING SEMESTERS)

		2	020-2	21					2021	-22					202	2-23		
HEALTH PROFESSIONS	CERT	AAS	BS	BSN	MS	DNP	CERT	AAS	BS	BSN	MS	DNP	CERT	AAS	BS	BSN	MS	DNP
DENTAL HYGIENE and PUBLIC HEALTH																		
Allied Health Science			1						0					0				
Dental Hygiene		39	16					36	15					39	13			
Public Health			5		7				9		11				4	6		
TOTAL	0	39	22	0	7	0	0	36	24	0	11	0	0	39	17	6	0	0
		•	•	•	•		•	_			•		-			•		
<b>DIAGNOSTIC LABORATORY &amp; THERAPEUTIC</b>	SCI																	
Dental Hygiene															1			
Diagnostic Medical Sonography		20						20						18				
Medical Laboratory Science			16						16						13			
Medical Laboratory Technology		1						0						2				
Molecular Diagnostics			5						0				0					
Nuclear Medicine Technology			13						12						15			
Radiography		30						35						33				
Respiratory Care		11						6						0				
Respiratory Therapy			4						5						9			
Vascular Ultrasound	2						4						0					
TOTAL	2	62	38	0	0	0	4	61	33	0	0	0	0	53	38	0	0	0
HEALTH ADMINISTRATION & HEALTH INFO.																		
Allied Health Science		60	41					41	37					43	54			
Cancer Information Management	2						0						0					
Gerontology	41						40						29					
Health Care Systems Administration			38						27						17			
Health Information Management			13						12						10			
Health Information Technology		9						16						9				
Long Term Care	51						34						41					
Master of Healthcare Administration					12						15						19	
TOTAL	94	69	92	0	12	0	74	57	76	0	15	0	70	52	81	0	19	0
SCHOOL OF NURSING																		
Doctor of Nursing Practice						2						1						3
Master of Science in Nursing					19						34						34	
Nursing				74						54						38		
Nursing Education	3						2						1					
Nursing- B.S.N.				65						53						59		
TOTAL	3	0	0	139	19	2	2	0	0	107	34	1	1	0	0	97	34	3
COLLEGE TOTAL	99	170	152	139	38	2	80	154	133	107	60	1	71	144	136	103	53	3

MS (MPH, MHA, MSN)

ACADEMIC YEAR (SUMMER, FALL, SPRING SEMESTERS)

		202	0-21			202	21-22				20	022-2	23	
KENDALL	CERT	BS	BFA	MFA	CERT	BS	BFA	MFA		ERT	AFA	BS	BFA	MFA
DESIGN STUDIES														
Collaborative Design			2				5						2	
Design											5			
Digital Art and Design			25				17						18	
Digital Media			15				1						1	
Visual and Critical Studies				2	1			2						3
Master of Architecture				6				6						2
Furniture Design			4				5						3	
Graphic Design			27				29						21	
Illustration			24				17						27	
Industrial Design			10				7						5	
Interior Design			18				18						12	
Masters of Arts in Design				4				0						1
Medical Illustration			9				5						3	
Metals/Jewelry Design			1				1						1	
Product Design													1	
TOTAL	0	0	135	12	1	0	105	8		0	5	0	94	6
FINE ARTS/FOUNDATION									L		1			
Art Education			6				6		L				5	
Drawing			4				3						0	
Fashion Studies			3				3						2	
Fine Arts Painting				6				5						3
Fine Arts Printmaking				1				1	L					0
Painting			4				1						2	
Photography			6				15						4	
Printmaking			1				3						0	
Sculpture/Functional Art			1				0						2	
TOTAL	0	0	25	7	0	0	31	6		0	0	0	15	3
	_													
LIBERAL ARTS/SCIENCE/ART HISTORY	+		1	-		ا ر ا						I	ı	-
Art History		0		$\vdash$		1							-	
Art History Studio Option		5				2							-	$\vdash$
Master of Art Education	+			6		Ļ		4		_			<u> </u>	
TOTAL	0	5	0	6	0	3	0	4		0	0	0	0	0
COLLEGE TOTAL	0	5	160	25	1	3	136	18		0	5	0	109	9
			00		-	,		0		•	•		05	

MFA (MA, MARCH, MFA)

ACADEMIC YEAR (SUMMER, FALL, SPRING SEMESTERS)

		202	0-21			202	1-22			202	2-23	
MICHIGAN COLLEGE OF OPTOMETRY	CERT	AA	BS	OD	CERT	AA	BS	OD	CERT	AA	BS	OD
Optometry				37				35				37
Vision Science			21				4				9	
COLLEGE TOTAL	0	0	21	37	0	0	4	35	0	0	9	37

		202	0-21			202	1-22		Ī		202	2-23	
PHARMACY	CERT	AS	BS	Pharm D	CERT	AS	BS	Pharm D		CERT	AS	BS	Pharm D
Pharmacy				137				140					123
COLLEGE TOTAL	0	0	0	137	0	0	0	140		0	0	0	123

		202	0-21			202:	1-22			202	2-23	
PROFESSIONAL & TECHNOLOGICAL STUDIES	CERT	AS	BS	EDD	CERT	AS	BS	EDD	CERT	AS	BS	EDD
Community College Leadership				28				21				38
COLLEGE TOTAL	0	0	0	28	0	0	0	21	0	0	0	38

		202	0-21			202	1-22				202	2-23	
UNIVERSITY COLLEGE	CERT	AS	BS	EDD	CERT	AS	BS	EDD		CERT	AS	BS	EDD
Developmental Program & Curriculum													
General Studies		13				11					7		
COLLEGE TOTAL	0	13	0	0	0	11	0	0	0	0	7	0	0

## **DEGREES CONFERRED AT FERRIS STATE UNIVERSITY**

**ACADEMIC YEAR (SUMMER, FALL, SPRING SEMESTERS)** 

					PROFESSIONAL	<u>-</u>	
	CERTIFICATE	<u>ASSOCIATE</u>	BACHELOR	MASTER	PRACTICE	DOCTORATE	TOTAL
2003 - 2004	217	830	1,410	148	121		2,726
2004 - 2005	245	843	1,403	158	149		2,798
2005 - 2006	259	905	1,615	134	147		3,060
2006 - 2007	327	873	1,639	169	154		3,162
2007 - 2008	264	861	1,839	137	158		3,259
2008 - 2009	292	794	1,952	197	176		3,411
2009 - 2010	283	787	2,004	156	177		3,407
2010 - 2011	247	718	2,199	165	178		3,507
2011 - 2012	298	819	2,310	149	185		3,761
2012 - 2013	249	790	2,359	127	150	5	3,680
2013 - 2014	288	683	2,412	164	178	8	3,733
2014 - 2015	370	695	2,404	144	163	24	3,800
2015 - 2016	441	741	2,600	221	182	11	4,196
2016 - 2017	489	881	2,557	223	182	16	4,348
2017 - 2018	462	839	2,581	158	162	16	4,218
2018 - 2019	427	807	2,487	164	184	29	4,098
2019 - 2020	328	729	2,148	163	163	23	3,554
2020 - 2021	326	732	2,123	189	174	30	3,574
2021-2022	298	758	1,914	198	175	22	3,365
2022-2023	281	635	1,748	183	160	41	3,048

#### APPROVED PROGRAM MAJORS

\* exception for programs with concentration that were built as an individual degree

#### **COLLEGE OF ARTS, SCIENCES AND EDUCATION**

Department	Program	Degree
Arts, Sciences and Education Dean's Office	Integrative Studies	AA
Arts, Sciences and Education Dean's Office	Integrative Studies	BS
Biological Sciences	Biology	BS
Biological Sciences	Biotechnology	BS
Biological Sciences	Pre-Science	AS
Biological Sciences/Physical Sciences	Natural Science	AS
Education	Biology Education	BS
Education	Business Mgmt Marketing & Tech Education	BS
Education	*Career & Technical Education/Instructor	MTE
Education	*Career & Technical Education/Postsecondary Administration	MTE
Education	*Career & Technical Education/Training and Development	MTE
Education	Chemistry Education	BS
Education	*Curriculum & Instruction - Special Education	M.Ed.
Education	*Curriculum & Instruction - Subject Area	M.Ed.
Education	Early Childhood Education	AAS
Education	Early Childhood Education	BS
Education	Educational Leadership	MS
Education	Elementary Education	BS
Education	English Education	BS
Education	Geography Education	BS
Education	History Education	BS
Education	Mathematics Education	BS
Education	Political Sciences Education	BS
Education	Pre-Teaching Elementary	AA
Education	Pre-Teaching Secondary	AA
Education	Social Studies Education	BS
Education	Technical Education - Prof. Modularized Teaching Education	BS
English, Literature, and World Languages	English	ВА
English, Literature, and World Languages	Journalism & Technical Communication	BS
English, Literature, and World Languages	Liberal Arts	AA
English, Literature, and World Languages	Spanish for the Professions	BS
English, Literature, and World Languages	Technical & Professional Communication	BS
Humanities	Communication Studies	AA
Humanities	Communication Studies	BS
Humanities	History	BA
Humanities	Social Justice	BA
Humanities	Sports Communication	BS
Mathematics	Actuarial Science	BS
Mathematics	Applied Mathematics	BS
Mathematics	Applied Mathematics/Computer Science	BS
Mathematics	Pre-Engineering	AS

#### APPROVED PROGRAM MAJORS

#### **COLLEGE OF ARTS, SCIENCES AND EDUCATION Continued**

Physical Sciences	Biochemistry	ВА
Physical Sciences	Biochemistry	BS
Physical Sciences	Chemistry	ВА
Physical Sciences	Industrial Chemistry	BS
Physical Sciences	Industrial Chemistry Technology	AAS
Physical Sciences	Pre-Pharmacy	AS
Social and Behavioral Sciences	Political Science	BS
Social and Behavioral Sciences	Psychology	AA
Social and Behavioral Sciences	Psychology	BS
Social and Behavioral Sciences	Sociology	BA
Social Work	Social Work	AA
Social Work	Social Work	BSW
Social Work	Social Work	MSW

<sup>\*</sup> exception for programs with concentration that were built as an individual degree

#### APPROVED PROGRAM MAJORS

\* exception for programs with concentration that were built as an individual degree

#### **COLLEGE OF BUSINESS**

Department	Program	Degree
Accountancy, Finance, & Information Systems	Accountancy	AAS
Accountancy, Finance, & Information Systems	Accountancy	BS
Accountancy, Finance, & Information Systems	Accountancy/Computer Information Systems	BS
Accountancy, Finance, & Information Systems	*Accountancy/Finance	BS
Accountancy, Finance, & Information Systems	Artificial Intelligence	BS
Accountancy, Finance, & Information Systems	Computer Information Systems	AAS
Accountancy, Finance, & Information Systems	Computer Information Systems	BS
Accountancy, Finance, & Information Systems	Computer Information Technology	AAS
Accountancy, Finance, & Information Systems	Computer Information Technology	BS
Accountancy, Finance, & Information Systems	Finance	BS
Accountancy, Finance, & Information Systems	Information Security & Intelligence	AAS
Accountancy, Finance, & Information Systems	Information Security & Intelligence	BS
Accountancy, Finance, & Information Systems	Information Security & Intelligence	MS
Accountancy, Finance, & Information Systems	Project Management	BS
Criminal Justice	*Criminal Justice/Corrections Option	BS
Criminal Justice	*Criminal Justice/Generalist Option	BS
Criminal Justice	*Criminal Justice/Law Enforcement Option	BS
Criminal Justice	Criminal Justice	AA
Criminal Justice	Criminal Justice Administration	MS
Digital Media	Digital Animation and Game Design	BAS
Digital Media	Digital Media	AS
Digital Media	Digital Media Software Engineering	BS
Digital Media	Professional Esports Production	BS
Digital Media	Television and Digital Media Production	BS
Management	*Business Administration with Professional Tracks	BS
Management	Business Administration	BS
Management	Business Administration	MBA
Management	Business Administration/Aviation	BS
Management	Economics	BS
Management	General Business	AAS
Management	Human Resource Management	BS
Management	Operations and Supply Management	BS
Management	Risk Management and Insurance	BS
Marketing	Business Data Analytics	BS
Marketing	Data Science and Analytics	MS
Marketing	Design	BS
Marketing	Graphic Communications	AAS
Marketing	Graphic Media Management	BS
Marketing	Marketing	AAS
Marketing	Marketing	BS
Marketing	Public Relations	BS
Sport Entertainment and Hospitality Mgmt	Hospitality Management	BS
Sport Entertainment and Hospitality Mgmt	Music and Entertainment Business	BS
Sport Entertainment and Hospitality Mgmt	PGA Golf Management	BS
Sport Entertainment and Hospitality Mgmt	Professional Tennis Management	BS

#### APPROVED PROGRAM MAJORS

#### **COLLEGE OF ENGINEERING TECHNOLOGY**

School	Program	Degree
Automotive and Heavy Equipment	Automotive Engineering Technology	BS
Automotive and Heavy Equipment	Automotive Management	BS
Automotive and Heavy Equipment	Automotive Management 2+2	BS
Automotive and Heavy Equipment	Automotive Service Technology	AAS
Automotive and Heavy Equipment	Heavy Equipment Service Engineering Technology	BS
Automotive and Heavy Equipment	Heavy Equipment Technology	AAS
Built Environment	Architectural Technology	AAS
Built Environment	Architecture & Sustainability	BS
Built Environment	Building Construction Technology	AAS
Built Environment	Civil Engineering Technology - Highway Emphasis	AAS
Built Environment	Construction Management	BS
Built Environment	Facility Management	BS
Built Environment	HVACR Engineering Technology and Energy Management	BS
Built Environment	HVACR Technology	AAS
Design and Manufacturing	CAD Drafting & Tool Design Technology	AAS
Design and Manufacturing	Industrial Technology and Management	BAS
Design and Manufacturing	Manufacturing Engineering Technology	BS
Design and Manufacturing	Manufacturing Technology	AAS
Design and Manufacturing	Plastics & Polymer Engineering Technology	AAS
Design and Manufacturing	Plastics Engineering Technology	BS
Design and Manufacturing	Rubber Engineering Technology	BS
Design and Manufacturing	Welding Engineering Technology	BS
Design and Manufacturing	Welding Technology	AAS
Engineering and Computing Technology	Computer Networks & Systems	BS
Engineering and Computing Technology	Electrical/Electronics Engineering Technology	BS
Engineering and Computing Technology	Industrial Electronics Technology	AAS
Engineering and Computing Technology	Mechanical Engineering Technology	AAS
Engineering and Computing Technology	Mechanical Engineering Technology	BS
Engineering and Computing Technology	Product Design Engineering Technology	BS
Engineering and Computing Technology	Surveying Engineering	BS
Engineering and Computing Technology	Surveying Technology	AAS

<sup>\*</sup> exception for programs with concentration that were built as an individual degree

# APPROVED PROGRAM MAJORS

\* exception for programs with concentration that were built as an individual degree

# **COLLEGE OF HEALTH PROFESSIONS**

Department/School	Program	Degree
Dental Hygiene & Public Health	Dental Hygiene	AAS
Dental Hygiene & Public Health	Dental Hygiene	BS
Dental Hygiene & Public Health	Public Health	BS
Dental Hygiene & Public Health	Public Health	MPH
Diagnostic, Laboratory & Therapeutic Sciences	Diagnostic Medical Sonography	AAS
Diagnostic, Laboratory & Therapeutic Sciences	Medical Laboratory Science	BS
Diagnostic, Laboratory & Therapeutic Sciences	Molecular Diagnostics	BS
Diagnostic, Laboratory & Therapeutic Sciences	Nuclear Medicine Technology	BS
Diagnostic, Laboratory & Therapeutic Sciences	Radiography	AAS
Diagnostic, Laboratory & Therapeutic Sciences	Respiratory Therapy	BS
Health Administration & Health Information	Allied Health Science	AAS
Health Administration & Health Information	Allied Health Science	BS
Health Administration & Health Information	Health Care Systems Administration	BS
Health Administration & Health Information	Health Information Management	BS
Health Administration & Health Information	Health Information Technology	AAS
Health Administration & Health Information	Healthcare Administration	MHA
Nursing	Nursing	DNP
Nursing	Nursing	MSN
Nursing	Nursing	BSN
Nursing	Nursing RN to BSN	BSN
COLLEGE OF PHARMACY		
Program		Degree
Doctor of Pharmacy		Pharm.D
COLLEGE OF PROFESSIONAL AND TECHNOLOGICAL ST	UDIES	
Program		Degree
Community College Leadership		EDD
MICHIGAN COLLEGE OF OPTOMETRY		
Program		Degree
Doctor of Optometry		OD
Vision Science		BS

# APPROVED PROGRAM MAJORS

\* exception for programs with concentration that were built as an individual degree

# KENDALL COLLEGE OF ART AND DESIGN

Program	Degree
Architecture	MArch
Art History	AA
Art History Academic	BA
Art History Studio	BA
Design	AFA
Design	MA
Digital Art & Design	BFA
Fashion Studies	BFA
Fine Arts/Painting	MFA
Graphic Design	BFA
Illustration	BFA
Interior Design	BFA
Life Science & Pre-Medical Illustration	BFA
Photography	BFA
Product Design	BFA
Studio Arts	AFA
Studio Arts	BFA
Visual and Critical Studies	MA

# APPROVED PROGRAM MAJORS

\* exception for programs with concentration that were built as an individual degree

#### **RETENTION & STUDENT SUCCESS**

Program	Degree
Community Leadership	AA
General Studies	AA
Honors Program Associate	AS
Honors Program Bachelor	BS

# **TOTAL NUMBER of DEGREE PROGRAMS OFFERED**

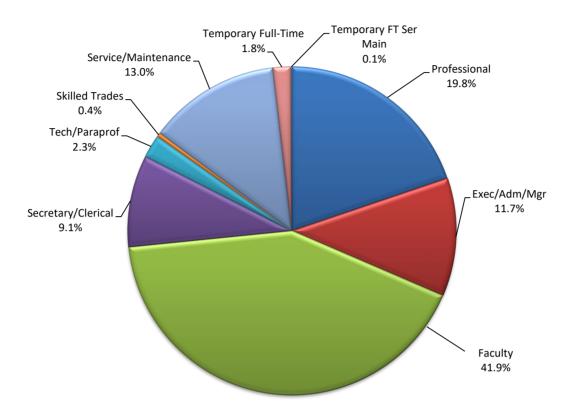
Certificate's	Associate's	Bachelor's	Master's	Doctorial
85	49	113	16	4

Source: Academic Affairs & Kendall College of Art & Design

# FACULTY & STAFF

# UNIVERSITY STAFF BY JOB CATEGORY AND GENDER FALL 2023

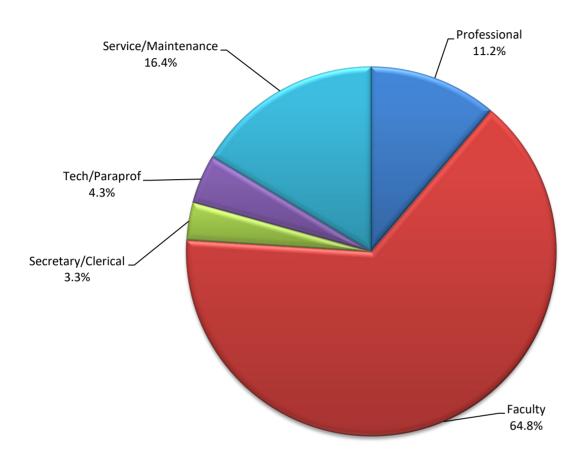
# **FULL-TIME**



JOB CATEGORY	MALE <u>NUMBER</u>	PERCENT	FEMALE NUMBER	PERCENT	TOTAL NUMBER	PERCENT
Professional	101	42.8%	135	57.2%	236	19.8%
Exec/Adm/Mgr	59	42.4%	80	57.6%	139	11.7%
Faculty	265	53.0%	235	47.0%	500	41.9%
Secretary/Clerical	9	8.3%	99	91.7%	108	9.1%
Tech/Paraprof	18	66.7%	9	33.3%	27	2.3%
Skilled Trades	5	100.0%	0	0.0%	5	0.4%
Service/Maintenance	105	67.7%	50	32.3%	155	13.0%
Temporary Full-Time	9	42.9%	12	57.1%	21	1.8%
Temporary FT Ser Main	1	100.0%	0	0.0%	1	0.1%
TOTAL	572	48.0%	620	52.0%	1,192	100.0%

# UNIVERSITY STAFF BY JOB CATEGORY AND GENDER FALL 2023

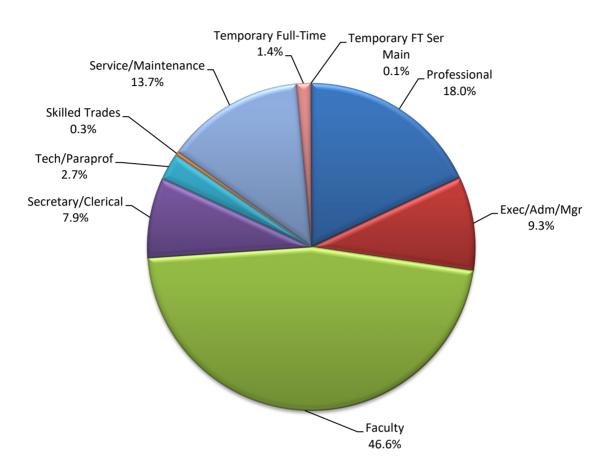
# **PART-TIME**



JOB CATEGORY	MALE NUMBER	PERCENT	FEMALE NUMBER	PERCENT	TOTAL NUMBER	PERCENT
<u>sob GATEGOAT</u>	NONDEN	<u> </u>	HOWBER	<u> </u>	HOMBER	<u> </u>
Professional	16	47.1%	18	52.9%	34	11%
Faculty	75	38.1%	122	61.9%	197	64.8%
Secretary/Clerical	0	0.0%	10	100.0%	10	3.3%
Tech/Paraprof	3	23.8%	10	76.2%	13	4.3%
Service/Maintenance	28	63.8%	22	36.2%	50	16.4%
TOTAL	122	40.1%	182	59.9%	304	100.0%

# UNIVERSITY STAFF BY JOB CATEGORY AND GENDER FALL 2023

# **TOTAL**



JOB CATEGORY	MALE <u>NUMBER</u>	PERCENT	FEMALE <u>NUMBER</u>	PERCENT	TOTAL <u>NUMBER</u>	PERCENT
Professional	117	43.3%	153	56.7%	270	18.0%
Exec/Adm/Mgr	59	42.4%	80	57.6%	139	9.3%
Faculty	340	48.8%	357	51.2%	697	46.6%
Secretary/Clerical	9	7.6%	109	92.4%	118	7.9%
Tech/Paraprof	21	52.5%	19	47.5%	40	2.7%
Skilled Trades	5	100.0%	0	0.0%	5	0.3%
Service/Maintenance	133	64.9%	72	35.1%	205	13.7%
Temporary Full-Time	9	42.9%	12	57.1%	21	1.4%
Temporary FT Ser Main	1	100.0%	0	0.0%	1	0.1%
TOTAL	694	46.4%	802	53.6%	1,496	100.0%

# **FALL FACULTY AND STAFF BY RACE/ETHNICITY AND GENDER**

# **FULL-TIME & PART-TIME EMPLOYEES - 11/1/2023**

	<u>FEMALE</u>	<u>MALE</u>	<b>TOTAL</b>
AMERICAN INDIAN OR ALASKAN NATIVE	3	3	6
ASIAN	16	12	28
BLACK OR AFRICAN AMERICAN	19	21	40
HISPANIC OR LATINO	12	11	23
INTERNATIONAL	5	10	15
NATIVE HAWAIIAN OR PACIFIC ISLANDER	2	1	3
TWO OR MORE RACES	9	8	17
WHITE	733	623	1,356
UNREPORTED	3	5	8
TOTAL	802	694	1,496

The following definitions are used in determining racial/ethnic designations:

#### **American Indian or Alaskan Native:**

A person having origins in any of the original peoples of North and South America (including Central America), and who maintains cultural identification through tribal affiliation or community attachment.

#### Asian:

A person having origins in any of the original peoples of the Far East, Southeast Asia, or the Indian Subcontinent including, for example, Cambodia, China, India, Japan, Korea, Malaysia, Pakistan, the Philippine Islands, Thailand, and Vietnam.

#### **Black or African American:**

A person having origins in any of the black racial groups of Africa.

#### **Hispanic or Latino:**

A person of Cuban, Mexican, Puerto Rican, Central or South American, or other Spanish culture or origin, regardless of race.

#### International:

A person who is not a citizen of the United States, and who is in this country on a temporary basis and does not have a right to remain indefinitely. (Prior to 2015, International Counts were reflected in the actual race/ethnicity, to keep consistent with State/Federal reporting the counts are now reflected in "International").

#### **Native Hawaiian or Pacific Islander:**

A person having origins in any of the original peoples of Hawaii, Guam, Samoa, or other Pacific Islands.

#### White:

A person having origins in any of the original peoples of Europe, the Middle East, or North Africa.

# **FALL STUDENT EMPLOYEE BY RACE/ETHNICITY AND GENDER**

#### PART-TIME STUDENT EMPLOYEES - 11/1/2023

	<u>FEMALE</u>	<u>MALE</u>	TOTAL
AMERICAN INDIAN OR ALASKAN NATIVE	3	8	11
ASIAN	13	6	19
BLACK OR AFRICAN AMERICAN	104	81	185
HISPANIC OR LATINO	58	34	92
INTERNATIONAL	23	38	61
NATIVE HAWAIIAN OR PACIFIC ISLANDER	0	0	0
TWO OR MORE RACES	31	22	53
WHITE	602	439	1,041
UNREPORTED	30	15	45
TOTAL	864	643	1,507

The following definitions are used in determining racial/ethnic designations:

#### **American Indian or Alaskan Native:**

A person having origins in any of the original peoples of North and South America (including Central America), and who maintains cultural identification through tribal affiliation or community attachment.

#### Asian:

A person having origins in any of the original peoples of the Far East, Southeast Asia, or the Indian Subcontinent including, for example, Cambodia, China, India, Japan, Korea, Malaysia, Pakistan, the Philippine Islands, Thailand, and Vietnam.

#### **Black or African American:**

A person having origins in any of the black racial groups of Africa.

#### **Hispanic or Latino:**

A person of Cuban, Mexican, Puerto Rican, Central or South American, or other Spanish culture or origin, regardless of race.

#### International:

A person who is not a citizen of the United States, and who is in this country on a temporary basis and does not have a right to remain indefinitely. (Prior to 2015, International Counts were reflected in the actual race/ethnicity, to keep consistent with State/Federal reporting the counts are now reflected in "International").

#### **Native Hawaiian or Pacific Islander:**

A person having origins in any of the original peoples of Hawaii, Guam, Samoa, or other Pacific Islands.

#### White:

A person having origins in any of the original peoples of Europe, the Middle East, or North Africa.

Source: Office of Student Employment

# **DISTINGUISHED TEACHER AWARD**

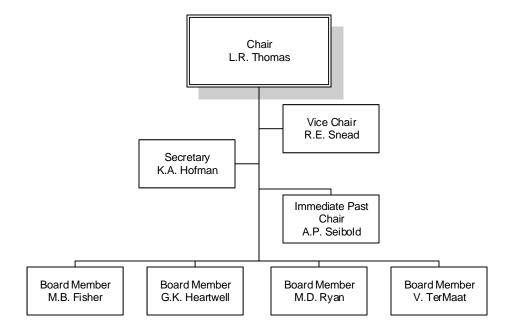
The Ferris State University Academic Senate oversees the selection of the Distinguished Teacher Awards. Teachers receiving this award have been nominated by their peers based on the following criteria: teaching excellence; participation in professional development activities; interest in students outside the classroom/laboratory; and exhibiting distinction as a member of the university community.

YEAR	RECIPIENT	COLLEGE	YEAR	RECIPIENT	COLLEGE
1977	Max T. Yeley	Technology	1998	Walt Hoeksema	Arts & Sciences
1978	Richard L. Shaw	Technology	1998	Mitchell LeClaire	Technology
1979	Joseph J. Mitala	Pharmacy	1999	Maryanne Heidemann	Arts & Sciences
1980	Sidney P. Sytsma	Business	1999	James (Ted) Walker	Arts & Sciences
1981	Richard A. Santer	Arts & Sciences	2000	Daniel E. Noren	Arts & Sciences
1982	Michael D. Ells	Allied Health	2000	Richard J. Pisacreta	Arts & Sciences
1982	Neill H. Nutter	Arts & Sciences	2001	Abdollah Ferdowsi	Business
1983	Herbert L. Carson	Arts & Sciences	2001	J. Randall Groves	Arts & Sciences
1984	Robert E. Friar	Arts & Sciences	2002	Sheila Squicciarini	Allied Health Sciences
1984	Newell H. Johnson	Technology	2003	David Aiken	Arts & Sciences
1985	Julia H. Bonkowski	Allied Health	2003	David Hanna	Technology
1985	James P. Lehnert	Arts & Sciences	2003	Phillip Middleton	Arts & Sciences
1986	Ada Lou Carson	Arts & Sciences	2004	David Pilgrim	Arts & Sciences
1987	Michael C. Cooper	Business	2005	Robert McCullough	Arts & Sciences
1987	Rose Ann Swartz	Business	2005	Fred Heck	Arts & Sciences
1988	Robert C. Ferguson	Arts & Sciences	2006	Pasquale Di Raddo	Arts & Sciences
1988	Garth S. McHattie	Education	2007	Mary Murnik	Arts & Sciences
1989	Mark A. Curtis	Technology	2008	Khagendra Thapa	Technology
1989	James D. Maas	Business	2009	Daniel Adsmond	Arts & Sciences
1990	Marilyn Keigley	Business	2010	Richard Goosen	Engineering Technology
1990	Christine Towner	Allied Health	2011	Greg Gogolin	Business
1991	Roxanne M. Cullen	Arts & Sciences	2012	Clifton V. Franklund	Arts & Sciences
1991	Gary C. Horn	Arts & Sciences	2013	Avesh Raghunandan	Optometry
1992	Bruce L. Beetley	Arts & Sciences	2014	Gary Huey	Arts & Sciences
1992	John H. Landis	Allied Health Sciences	2014	Jennifer Johnson	Arts & Sciences
1993	Doug Fonner	Arts & Sciences	2015	Not Awarded	
1993	Terry Nerbonne	Education	2016	Sharon Colley	Health Professions
1994	Fred Lovgren	Business	2017	John Scott Gray	Arts & Sciences
1994	Edward Stuart	Technology	2018	Deborah Rockman	Kendall
1995	Maude Bigford	Arts & Sciences	2019	Tracy Busch	Arts & Sciences
1995	Judy Schottle	Allied Health Sciences	2020	Lori A. Faulkner	Kendall
1996	Michael Keating	Optometry	2021	Patrick Bishop	Business
1996	Caroline Stern	Arts & Sciences	2022	Eric Warner	Arts, Sciences & Education
1997	J. Randall Vance	Optometry	2023	Joshua Pardon	Business

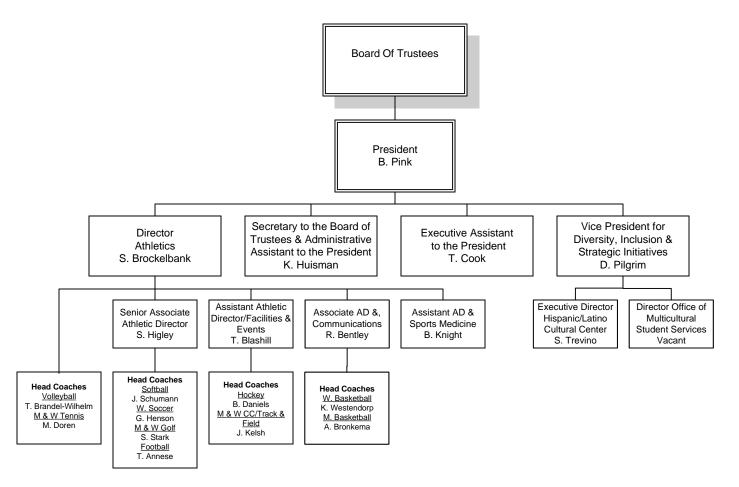
Source: Academic Senate

# ORGANIZATIONAL CHARTS

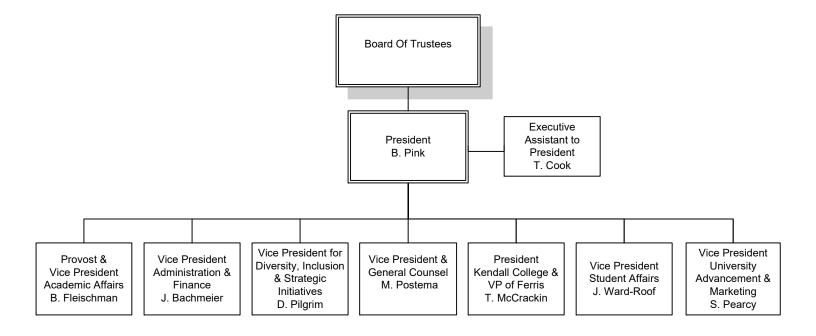
# **BOARD OF TRUSTEES**



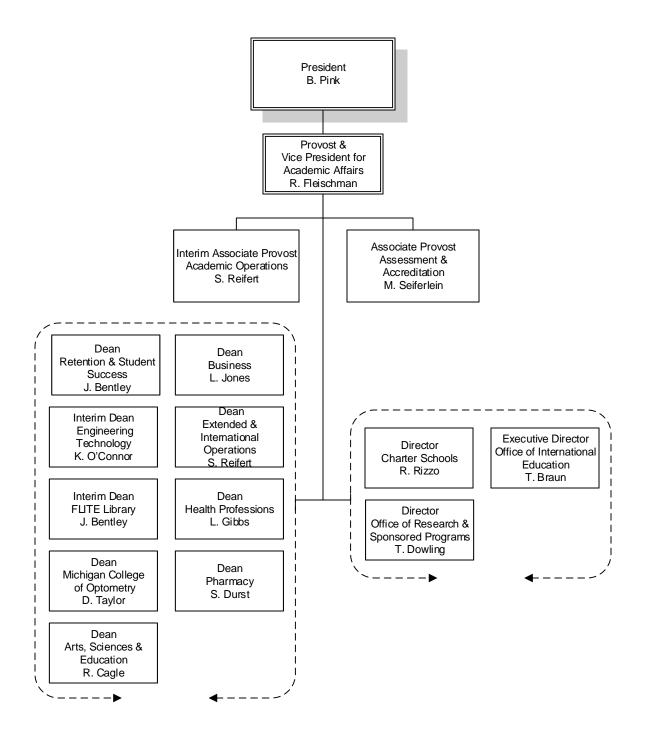
# **EXECUTIVE DIVISION**



# PRESIDENT'S COUNCIL

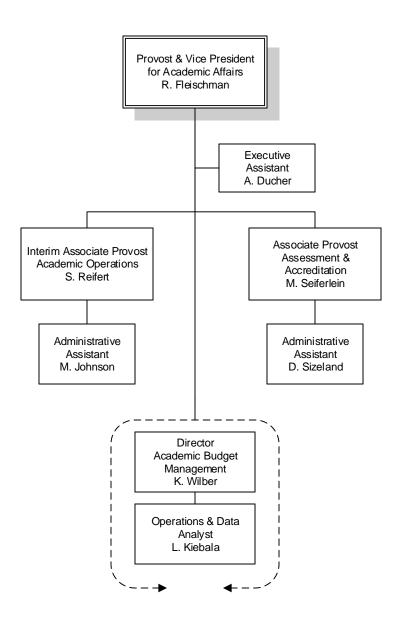


ACADEMIC AFFAIRS DIVISION



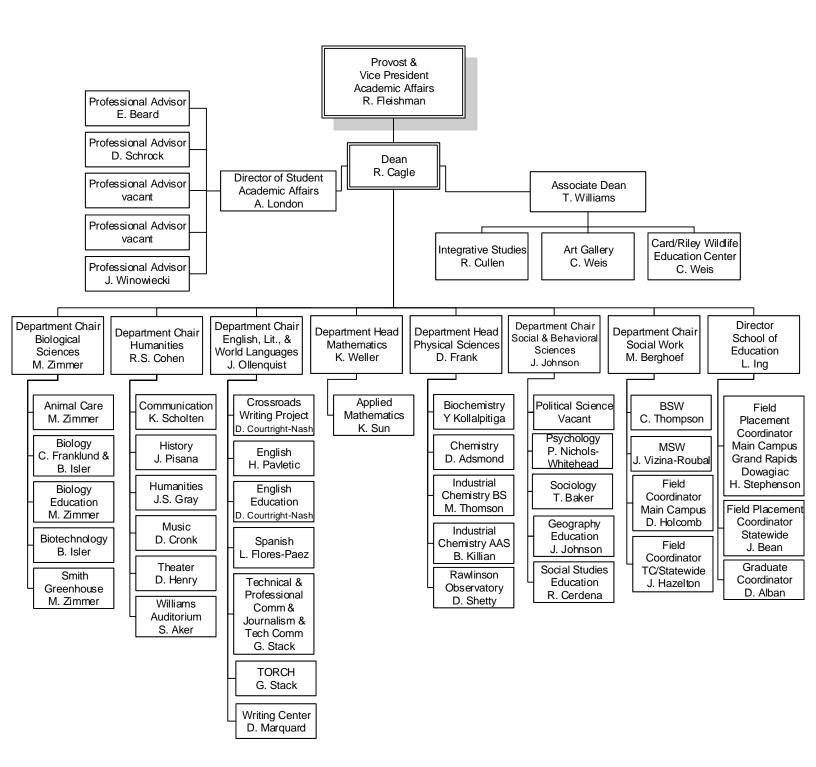
ACADEMIC AFFAIRS DIVISION

# OFFICE OF ACADEMIC AFFAIRS



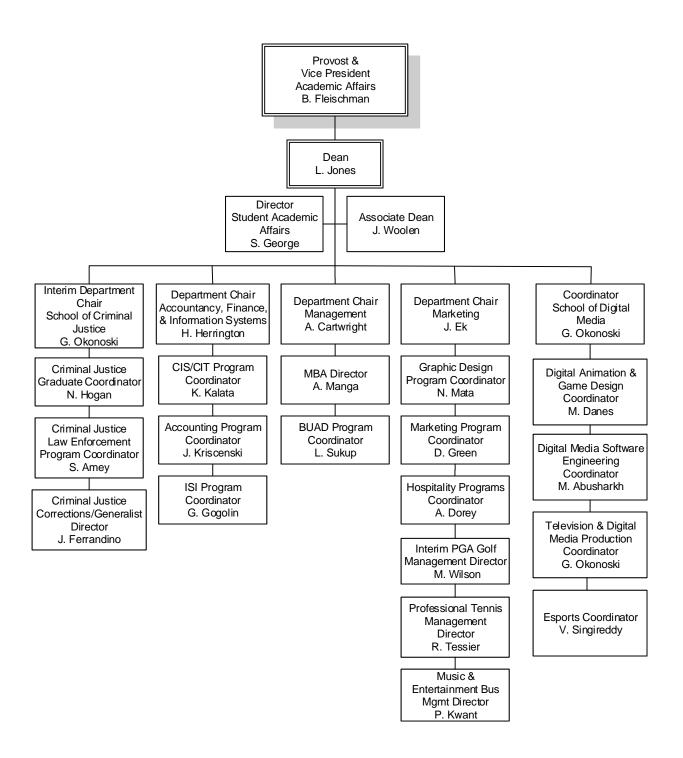
ACADEMIC AFFAIRS DIVISION

# COLLEGE OF ARTS, SCIENCES and EDUCATION



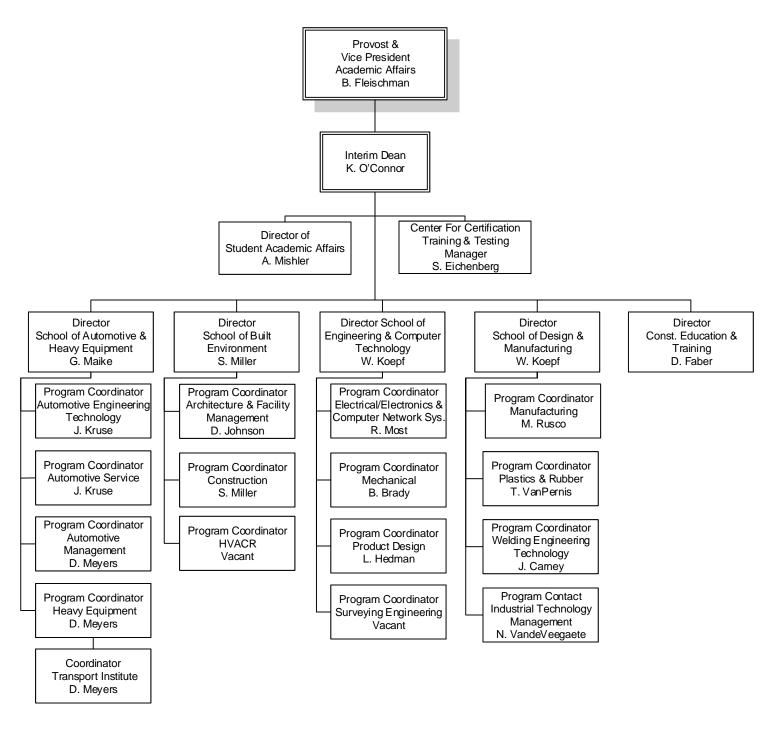
ACADEMIC AFFAIRS DIVISION

# **COLLEGE OF BUSINESS**



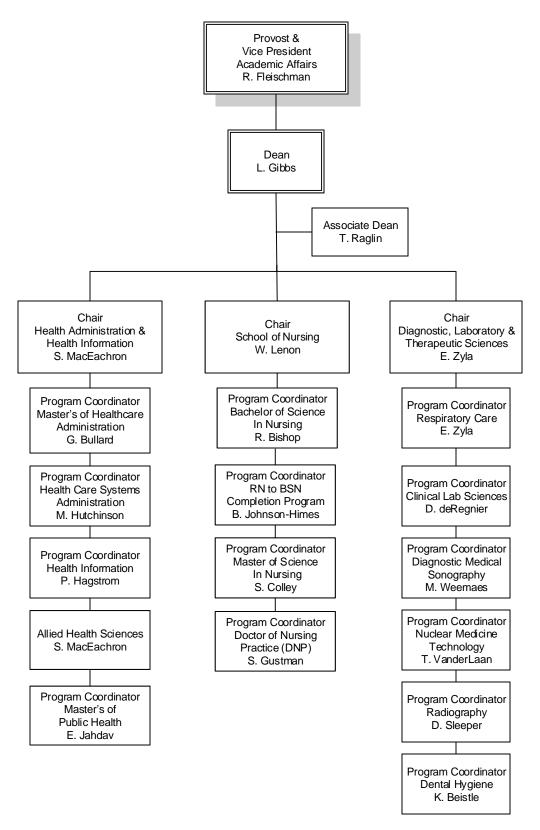
ACADEMIC AFFAIRS DIVISION

# COLLEGE OF ENGINEERING TECHNOLOGY



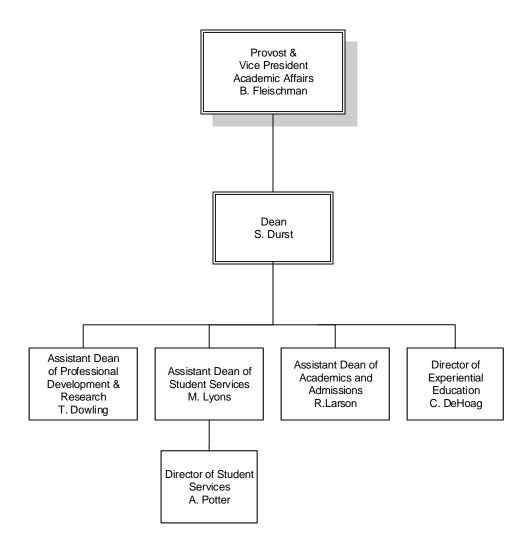
ACADEMIC AFFAIRS DIVISION

#### COLLEGE OF HEALTH PROFESSIONS



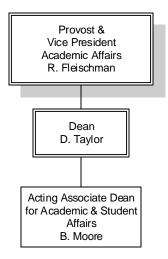
ACADEMIC AFFAIRS DIVISION

# **COLLEGE OF PHARMACY**

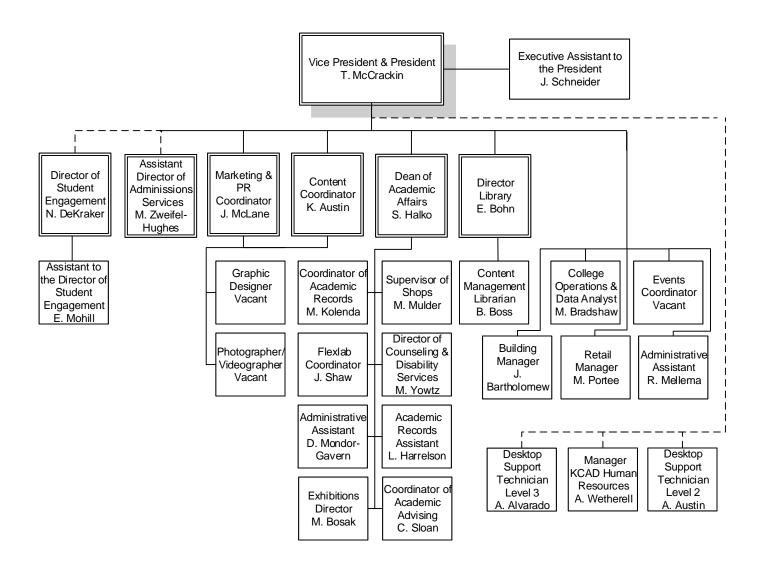


ACADEMIC AFFAIRS DIVISION

# MICHIGAN COLLEGE OF OPTOMETRY AT FERRIS STATE UNIVERSITY

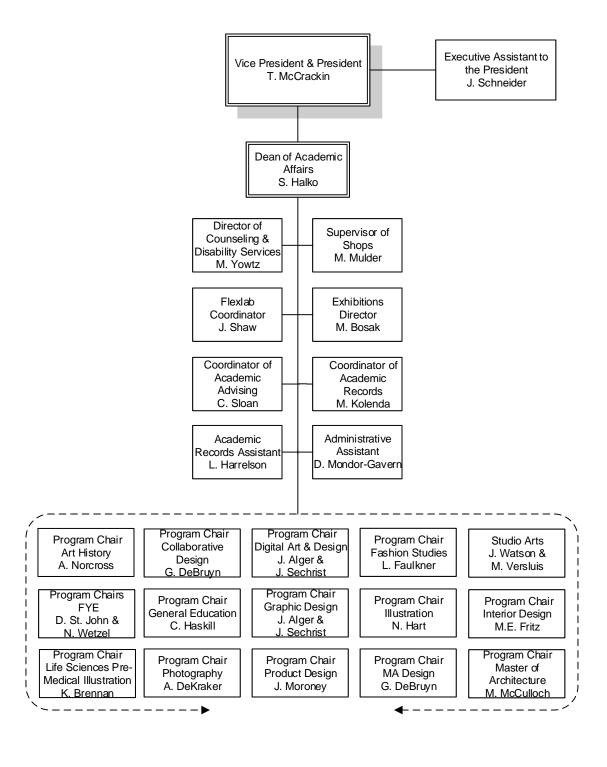


KENDALL COLLEGE OF ART and DESIGN



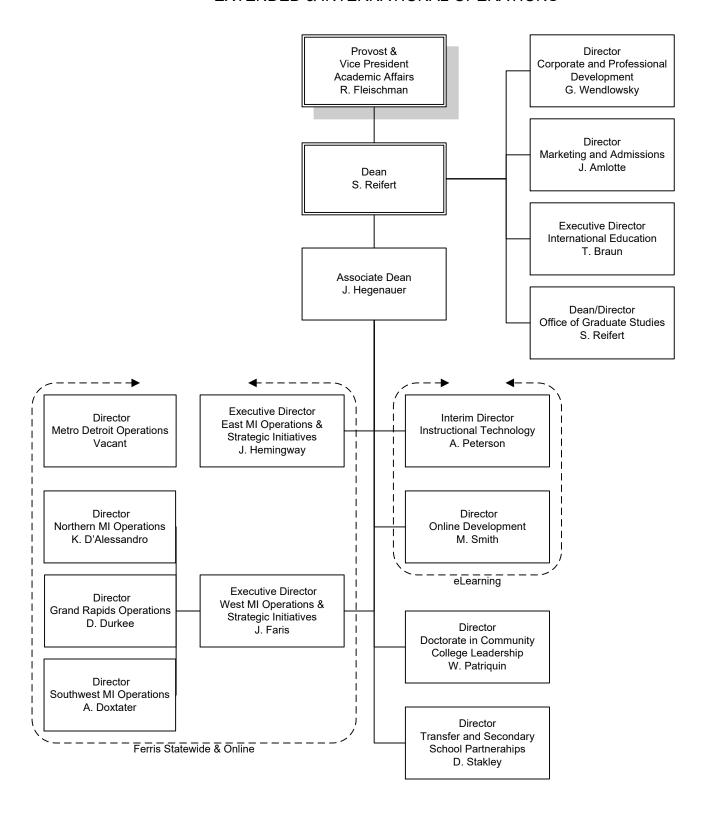
# KENDALL COLLEGE OF ART and DESIGN

#### **ACADEMIC AFFAIRS**



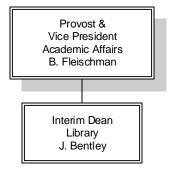
ACADEMIC AFFAIRS DIVISION

# **EXTENDED & INTERNATIONAL OPERATIONS**



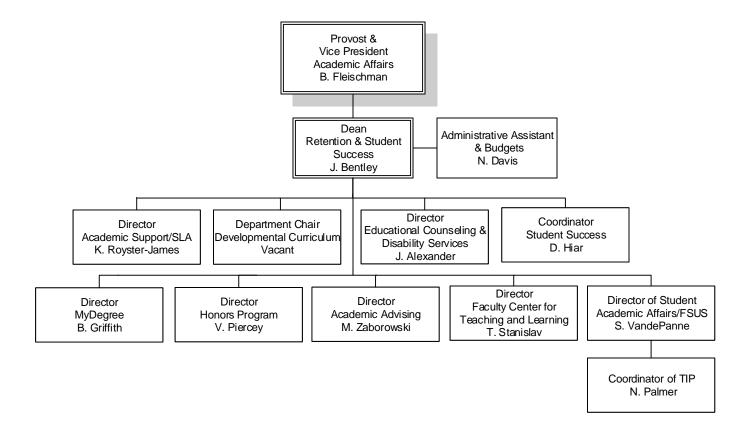
ACADEMIC AFFAIRS DIVISION

# **LIBRARY**

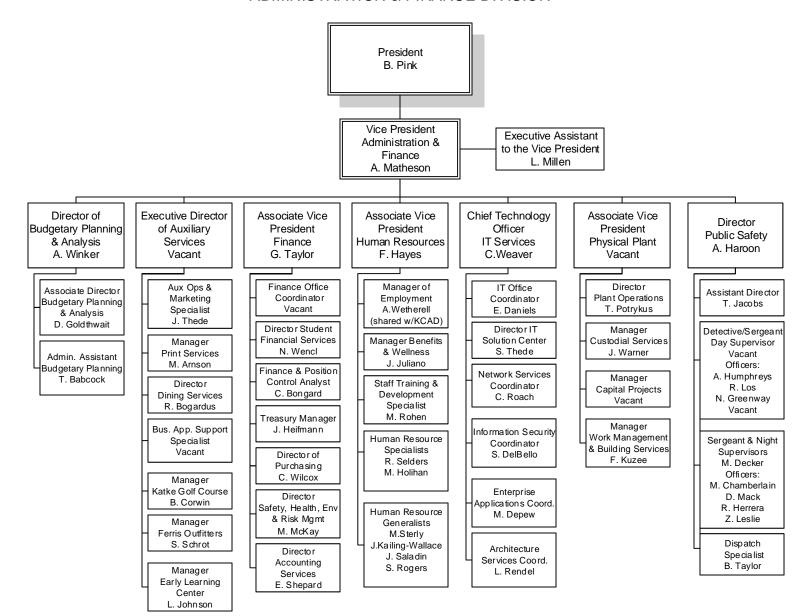


ACADEMIC AFFAIRS DIVISION

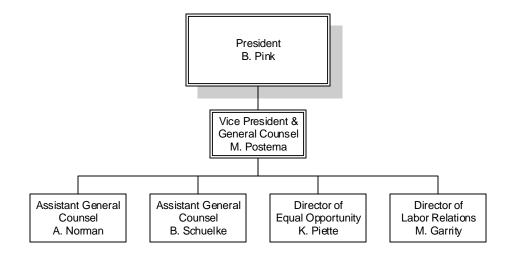
# **RETENTION & STUDENT SUCCESS**



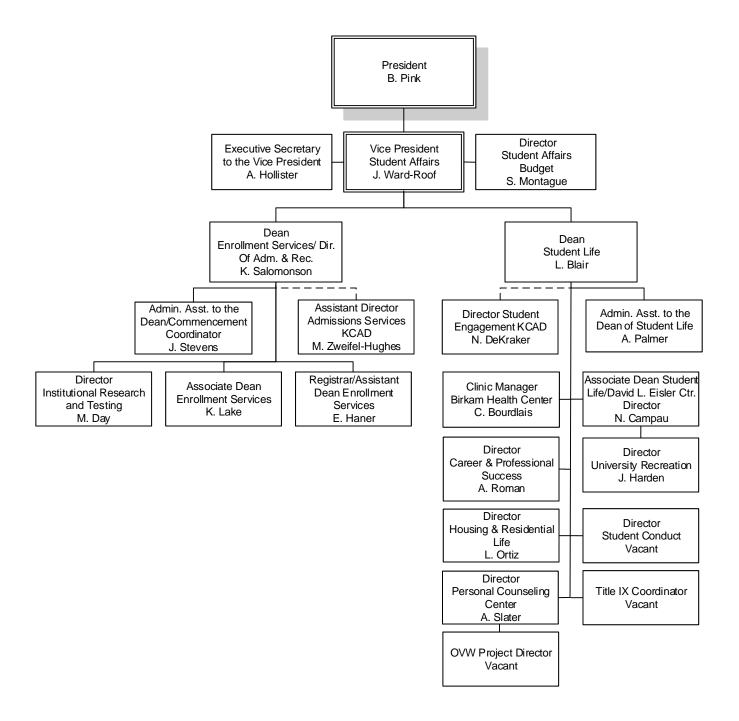
#### ADMINISTRATION & FINANCE DIVISION



# OFFICE OF THE VICE PRESIDENT & GENERAL COUNSEL

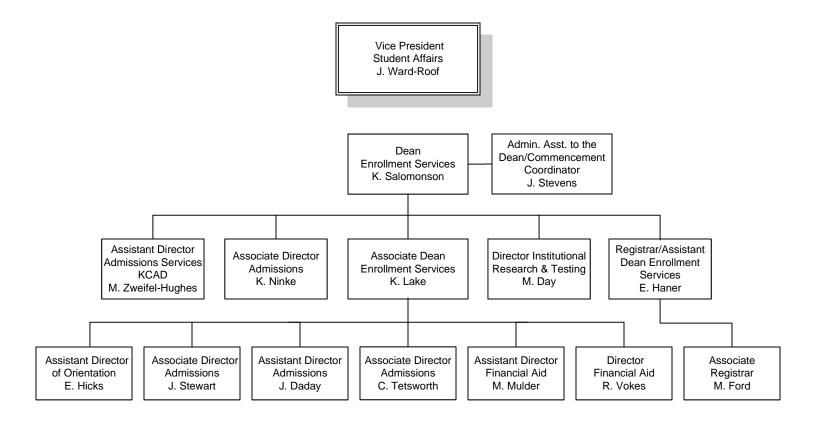


STUDENT AFFAIRS DIVISION



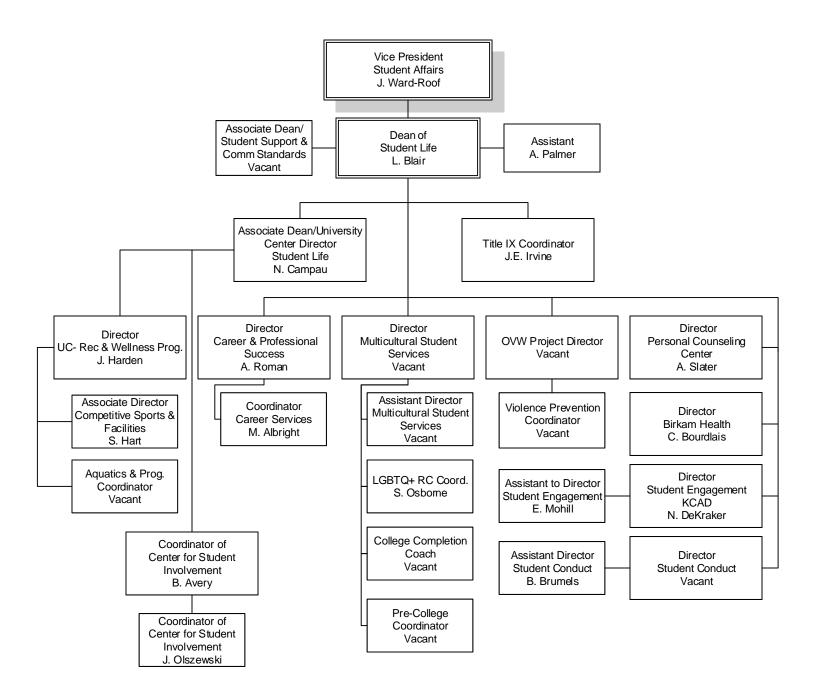
STUDENT AFFAIRS DIVISION

# **ENROLLMENT SERVICES**

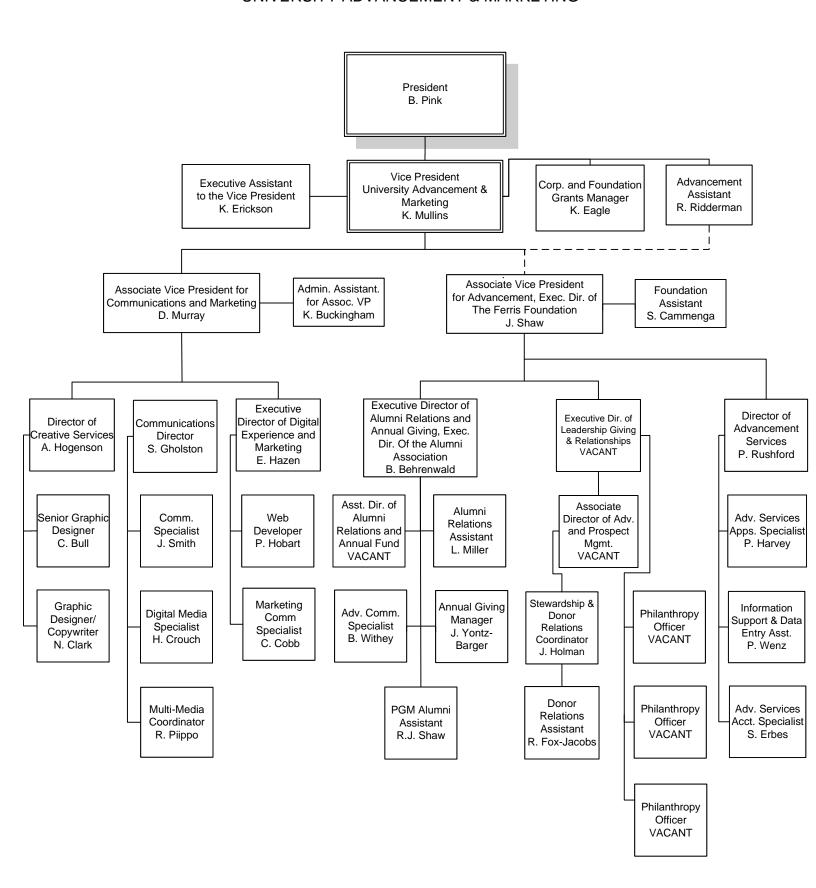


STUDENT AFFAIRS DIVISION

#### STUDENT LIFE



#### **UNIVERSITY ADVANCEMENT & MARKETING**



# <u>ALUMNI</u>

# **ALUMNI BY STATE 2023**

Alabama	313	Missouri	449
Alaska	206	Montana	187
Arizona	1,645	Nebraska	110
Arkansas	181	Nevada	417
Armed Forces California	23	New Hampshire	133
Armed Forces Florida	3	New Jersey	258
Armed Forces New York	53	New Mexico	192
California	2,271	New York	738
Colorado	1,296	North Carolina	1,661
Connecticut	203	North Dakota	74
Delaware	68	Ohio	2,213
District of Columbia	57	Oklahoma	231
Florida	5,027	Oregon	377
Georgia	1,342	Pennsylvania	647
Hawaii	136	Rhode Island	34
Idaho	144	South Carolina	892
Illinois	3,363	South Dakota	90
Indiana	2,375	Tennessee	1,111
lowa	308	Texas	2,390
Kansas	201	Utah	186
Kentucky	439	Vermont	60
Louisiana	135	Virginia	892
Maine	110	Washington	683
Maryland	438	West Virginia	104
Massachusetts	315	Wisconsin	1,723
Michigan	146,423	Wyoming	112
Minnesota	770		
Mississippi	102		
		TOTAL	183,911

Source: University Advancement & Marketing

# **ALUMNI BY COUNTRY 2023**

Canada		Congo	2	Jamaica	3	Puerto Rico	14
Alberta	36	Costa Rica	7	Japan	121	Qatar	1
British Columbia	47	Cote D'Ivoire	1	Jordan	1	Romania	3
Canada	6	Croatia	1	Kenya	17	Russia	2
Manitoba	33	Cyprus	1	Kuwait	13	Saudi Arabia	303
New Brunswick	2	Denmark	3	Latvia	1	Senegal	2
Nova Scotia	3	Dominica	1	Lebanon	6	Serbia	1
Ontario	423	Ecuador	1	Liberia	1	Singapore	2
Quebec	10	Egypt	4	Liechtenstein	1	South Africa	6
Saskatchewan	11	England	8	Malawi	1	South Korea	189
Total Canada	571	Finland	27	Malaysia	26	Spain	15
		France	56	Mali	2	Sri Lanka	5
Afghanistan	2	Gambia	1	Martinique	1	Sudan	1
Africa	6	German Demo. Rep.	3	Mexico	11	Swaziland	4
American Samoa	1	Germany	95	Micronesia	1	Sweden	9
Australia	13	Germany, Fed Rep	2	Morocco	7	Switzerland	7
Austria	7	Ghana	6	Myanmar	3	Syrian Arab Rep.	2
Bahamas	3	Great Britain & N. Ire	1	Nepal	21	Taiwan	19
Bahrain	1	Greece	4	Netherlands	82	Tanzania, United Rep	1
Bangladesh	2	Grenada	1	Netherlands Antille	16	Thailand	58
Barbados	3	Guam	3	New Zealand	4	Trinidad & Tobago	1
Belgium	1	Guatemala	2	Niger	2	Turkey	28
Belize	5	Honduras	4	Nigeria	46	United Arab Emirate	10
Bermuda	1	Hong Kong	9	North Korea	9	United Kingdom	36
Bolivia	2	Hungary	1	Norway	3	Vatican City	1
Botswana	82	Iceland	1	Nor. Mariana Islands	1	Venezuela	4
Brazil	20	India	244	Oman	2	Vietnam	34
British Virgin Islands	2	Indonesia	12	Pakistan	13	Virgin Islands	15
Burkina FASO	1	Iran	1	Panama	2	West Indies Fed.	3
Burma	2	Iraq	1	Papua New Guinea	1	Yemen	1
Cameroon	1	Ireland	1	Peru	2	Yemen, Sanaa	1
China, Peoples Rep.	123	Israel	4	Phillippines	1	Zambia	19
Columbia	12	Italy	2	Portugal	1	Zimbabwe	3

Source: University Advancement &

TOTAL OF ALL COUNTRIES INCLUDING CANADA

2,593

# **ALUMNI BY COLLEGE 2023**

<u>College</u>	Active <u>Alumni</u>	Total <u>Alumni</u>
Arts, Sciences & Education	24,049	29,448
Business	50,096	57,365
Education & Human Services	24,369	25,786
Engineering Technology	35,981	38,571
Health Professions	25,795	26,538
Kendall College of Art and Design	12,153	12,525
Michigan College of Optometry at FSU	2,248	2,344
Pharmacy	7,563	10,630
Professional & Technological Studies	876	879
Retention and Student Success	12,570	12,603
TOTAL	195,700	216,689

Total Donations - Fiscal Year 2023 \$7,492,378

Numbers may be duplicated if a degree was earned from more than one college.

Active Alumni includes everyone except deceased alumni.

Total Alumni includes deceased alumni.

Source: University Advancement & Marketing

## **PLACEMENT RATES**

Categories	<u>2017-18</u>	<u>2018-19</u>	<u>2019-20</u>	<u>2020-21</u>	<u>2021-22</u>
Placement rate includes graduates who are continuing their education or are employed.	91%	91%	85%	91%	92%
Graduates in the job market who found jobs.	89%	93%	88%	90%	91%
Graduates who found jobs, employed in their field.	90%	85%	86%	88%	89%
Response rate of graduates completing the Graduate Follow-Up Survey.	22%	25%	16%	13%	16%

Respondents who are working and continuing their education concurrently are reported in both of these categories. The placement rate includes individuals only once and does not include those not seeking employment.

# **Associate Degree Graduates That Continue Their Education**

Categories	<u>2018-19</u>	2019-20	<u>2020-21</u>	2021-22	<u>2022-23</u>
Associate Degree graduates continuing their education at Ferris State. *	54%	50%	52%	53%	50%
Associate Degree graduates continuing their education in a Bachelor Degree at Ferris State. *	50%	46%	46%	46%	47%

<sup>\*</sup>Based on 4th Day Headcount

Source: Office of Institutional Research & Testing

# **RECIPIENTS OF ALUMNI AWARDS**

Since 1956, Commencement week activities have included the presentation by the Ferris State University Alumni Association of Distinguished Alumni Awards recognizing exceptional career success and noteworthy fidelity and devotion to the University. Recipients from 1971-2023:

<u>1971</u>	1982	1992	2005	2016
Stanley J. Byington	Howard L. Dell	Paul E. Boyer	Dick Dolack	Kevin Cross
Gerald McKessy	Jack M. Newcomb	Richard E. Hurst	Randy Seaman	Mary Garvelink
Raymond Sines	Rena D. Westra	Carolyn C. Kilpatrick	2006	Matt Nawrocki
1972	1983	James Middaugh	Terrence G. Gohl	Jeff Rowe
Clarence Freeman	Douglas W. Call	1993	Ken Lawless	Jon Sprague
Delbert Long	Darnell E. Cole	Eugene A. DeFouw	2007	2017
Ramsay Wardrop	Margaret Ethel Denise	Douglas P. Johnson	Kurt A. Barrett	Billy Hawkins
1973	Elton "Ott" Gingrich	Barbara L. Ottinger	Emily F. Hancock	David Kendall
Bert C. Brennan	1984	Louis M. Sesti	2008	Kimberly Ridings
Albert B. Doherty, III	Richard C. Andersen	<u>1994</u>	Brian F. Barry	Jerome Schwind
John W. Spicer	Edmund D. Farhat	Joseph C. Barney, Jr.	Michael J. Bettiga	<u>2018</u>
Fred A. Westerman	Kenneth J. Hicks	Vernita Burrows	Paul T. Doyle	Mark Beiderwieden
<u>1974</u>	<u>1985</u>	R. Thomas Cook	David L. Stickles	Brendan Locke
Frank Curtis	Jean D. Deupree	Kenneth Hoexum	<u>2009</u>	Linda Meewenberg
Phillip Runkel	Arnold L. Johnson	Robert N. Tenney	Ronald Mahoney	Thomas Norris
Colin Smith	Bruce N. Parsons	<u>1995</u>	Tim Moore	Richard Shaw
<u>1975</u>	<u>1986</u>	William Adrian	Mary Jane Thomson	<u>2019</u>
Rex O. Graff	Richard L. Antonini	Jack Bates	<u>2010</u>	Pamela Curtis
Fred Schnarr	Bertil G. Carlson	John Bradac	Raymond Baker	Kathy Pawlicki
Chester I. Williams	Kenneth L. Cook	Lawrence Marfechuk	Brent Knight	Randy Phelps
<u>1976</u>	Jack D. Lewis	Ronald Snead	James Rhodes	Luke Wyckoff
S. John Byington	<u>1987</u>	<u>1996</u>	Mark Swan	<u>2020</u>
Gerald L. DeHaan	Roger W. Anderson	David V. Dellar	John Trestrail III	Steven Frederickson
Clare G. Johnson	Maurice Q. Bectel	<u>1997</u>	<u>2011</u>	Omar Ha-Redeye
H. James Renaud	H. Kearney Walters	John Wheeler	Richard L. Antonini II	Kurt Hofman
<u>1977</u>	<u>1988</u>	<u>1998</u>	John Matlock	Dr. Andrea McNab
James R. Hess	Marjorie L. Fleming	Steve Harvey	Curt McAllister	Thomas McNally
Florence I. Holden	Gordon E. Kamstra	<u>1999</u>	<u>2012</u>	Dr. Barbara Horn Thompson
Robert J. Norsworthy	Charles E. Lippert	Jerry Woodcock	Karl Huffman	<u>2021</u>
<u>1978</u>	George H. Ryan, Sr.	<u>2000</u>	Ron Nichols	John Garvelink
Ruth Gibson Butler	<u>1989</u>	Daniel F. Niccolai	George Nicolas	Joseph Pistrui
Leonard W. Gopp	Albert J. Coudron	<u>2001</u>	Terrence Rollins	Lewis Roubal Jr.
Robert C. Redman	Kenneth W. Kirk	Robert S. Buckingham	Hazel Seaba	Jennifer Jones Wheeler
<u>1979</u>	George J. Menoutes	John D. Chinonis	Teresa Szymanski	<u>2022</u>
Peggy A. Frazier	Jerry R. Tubbs	Robyn D. Myers	<u>2013</u>	Raymond Cross
Thomas P. Scholler	<u>1990</u>	Robert K. Scranton	Terry Berden	Gregory Downing
Lee A. Westberg	Philip E. Hoffman	<u>2002</u>	Mike Suman	Raymond Gant
<u>1980</u>	Dennis B. Lerner	John C. Bond	<u>2014</u>	Alan Morin
E. Elaine Davies	Roger G. Stoll	Joseph J. Corcoran II	Matthew Bissett	Edward Peters III
Kuno Hammerberg	Clinton L. Swinehart	James B. Meyer	Steven London	<u>2023</u>
John F. Mangrum	<u>1991</u>	<u>2003</u>	Vivian Pickard	Kim Herremans
<u>1981</u>	Darroll Z. Howard	William J. Buckingham	Andrew Young	Shane Napper
Alvin L. Burridge	Jane Reagan Jones	Suzette Compton	<u>2015</u>	Mike Van Diepenbos
Floyd E. Curtis	Kenneth E. McCourt	<u>2004</u>	Denise Beachy	Gary Waters
Avis J. Ericson		Mark E. Alley	David Friar	Keith Winn
		Stephen R. Ehardt	Kenneth Friar	
		Dr. Gary Kadlec	Carolyn 'Carrie' Germain	
		Dieboud Course	A may / Duna no	

## Richard Sauve The Pacesetter Award recognizes alumni who have been in the job field up to 13 years with exceptional success. Recipients are:

Amy Proos

2005	<u>2009</u>	<u>2013</u>	<u>2017</u>	<u>2021</u>
Mark Guindon	Scott French	Shaun Phillips	Carlvin Dorvilier	Paola Mendivil
Michael Pung	Kathy LeMieux	Heather Schalk	Scotty Kehoe	Kevin Simon
<u>2006</u>	Mimi Miles	Douglas Searles	Javier Olvera	LyAshia Webb
William Davis	<u>2010</u>	<u>2014</u>	<u>2018</u>	Maurice Webb
Michael Travis	James Maher	Mark Langowski	Michael DeBolt	<u>2022</u>
<u>2007</u>	<u>2011</u>	David Stevens	Kristin O'Brien	Elizabeth Albright
Keith Guy	Jason Mitchell	<u>2015</u>	Elizabeth Wirgau	Samuel Callen
Barbara Horn	Ryan Pohl	Emily Coles	<u>2019</u>	Jason Williamson
Michael Moll	Corey Wiggins	Kristian Schroder	Candice Colby-Scott	2023
Scott Seifferlein	<u>2012</u>	<u>2016</u>	Michael Crowe	Farah Jalloul
2008	Jessica Wortley Adler	Jonathan Barrera Mikulich	<u>2020</u>	Robbie Rankey
Michael J. Oxner	David Cox	Michael Noble	Anthony Iracki	Joshua Solas
	Recco Richardson		Dr. Jacqueline Morse	
			Dr. Tuan Tran	

Source: University Advancement and Marketing

# FINANCIAL AID

# FINANCIAL AID APPLICANTS & AID AWARDED

# **Total Eligible, Total Receiving Aid and Aid Totals**

		Total Fall Undergrads in	Number of Students	Percent of Total	Fall
Aid Year	Applications Received	an Aid Eligible Program	Receiving Any Aid	Receiving Any Aid	Undergrads Total Aid
17-18	26,242	11,525	9,665	83.9	133,350,000
18-19	25,633	10,971	9,056	82.5	124,850,000
19-20	24,258	10,358	8,754	84.5	122,549,000
20-21	22,579	9,538	7,997	83.8	108,301,000
21-22	20,243	8,765	7,352	83.9	102,062,000
22-23	20,927	8,357	7,209	86.3	109,904,000
23-24*	19,215	8,070	7,025	87.1	113,462,000

# Type of Aid Awarded

	Pell	Grant	Need-Based Aid		-Based Aid Tuition Incentive Program	
Aid	Student	Percent of	Student	Percent of	Student	Percent of
Year	Count	Total	Count	Total	Count	Total
17-18	4,718	40.9	7,163	62.2	1,417	12.3
18-19	4,333	39.5	6,539	59.6	1,580	14.4
19-20	4,001	38.6	6,050	58.4	1,715	16.6
20-21	3,481	36.5	5,413	56.8	1,685	17.1
21-22	3,206	36.2	4,841	55.2	1,580	18.0
22-23	3,053	36.5	4,141	49.6	1,638	19.6
23-24*	3,091	38.3	4,273	52.9	1,698	21.0

# <u>First Generation Students</u> (<u>Degree seeking undergraduates in aid eligible major</u>).

	First Generation College Students			
		Percent of	Percent	
Aid	Student	Total Under-	Receiving	
Year	Count	grad Students	Any Aid	
17-18	2,749	24	96.1	
18-19	2,492	23	95.6	
19-20	2,290	22	96.1	
20-21	2,100	22	94.4	
21-22	1,845	21	94.5	
22-23	1,756	21	95.7	
23-24*	1,636	20	96.2	

<sup>\*23-24</sup> statistics are preliminary, and will be finalized next year.

Source: The Financial Aid Office

# **FINANCIAL AID DISBURSEMENTS 2023-2024**

	<u>Under</u>	graduate	<u>Gra</u>	<u>duate</u>	Ī	<u>otal</u>
	Student		Student		Student	
<b>Fund Source</b>	Count	Paid	Count	Paid	Count	Paid
Federal	5,702	\$52,236,933	669	\$18,056,733	6,371	\$70,293,666
State	1,953	\$14,000,466	4	\$40,622	1,957	\$14,041,088
Institutional	5,577	\$30,506,100	144	\$1,007,718	5,721	\$31,513,818
Private *	1,443	\$4,665,495	310	\$855,670	1,753	\$5,521,165
Other	871	\$10,385,713	81	\$1,394,655	952	\$11,780,368
<b>GRAND TOTAL</b>		\$111,794,707		\$21,355,398		\$133,150,105

<sup>\*</sup> Includes scholarships that students bring with them (e.g. Lion's Club, Boy Scouts, etc.)

# **STUDENT LOAN DEBT**

Graduating Cohort	Student Count	Total Cumulative Loan Debt	Cumulative Federal Loan Debt	Percent Borrowers	Percent Federal Borrowers
2017-2018	876	36,525	27,860	76	75
2018-2019	841	34,589	26,823	74	73
2019-2020	737	34,640	25,180	73	72
2020-2021	652	31,010	23,830	76	75
2021-2022	487	31,500	22,850	70	68
2022-2023	631	31,720	21,990	72	71

Cumulative Loan Debt of Students Graduating with a Bachelor's Degree as reported on the Peterson's Annual Survey of Undergraduate Financial Aid.

Average debt includes only students who borrowed.

Includes only students who entered Ferris as FTIACs, and maintained enrollment until graduation with a first bachelor's degree.

Does not include parent loans.

## THREE-YEAR OFFICIAL COHORT DEFAULT RATE

Entered	
Repayment	*Default Rate
Fiscal Year 2016	7.0%
Fiscal Year 2017	7.2%
Fiscal Year 2018	5.3%
Fiscal Year 2019	1.6%
Fiscal Year 2020	0.0%

Percent of borrowers who defaulted within 3 years of entering repayment (US Dept of Educ)

Source: The Financial Aid Office

<sup>\*</sup> Fiscal Year 2019/2020 Default Rate is artificially reduced on account of the suspension of required payments due to COVID-19.

# **BUDGET**

# FERRIS STATE UNIVERSITY FY 2023-2024 GENERAL FUND OPERATING BUDGET

(AMOUNTS IN MILLIONS)

# **REVENUES**

STATE APPROPRIATIONS	\$59.6
TUITION/FEES	\$134.2
OTHER REVENUES	\$3.4
TOTAL REVENUE	\$197.2
<b>EXPENDITURES</b>	
COMPENSATION	\$134.8
OPERATING EXPENSE	\$34.1
STUDENT ASSISTANCE	\$28.3
TOTAL EXPENDITURES	\$197.2

\$0

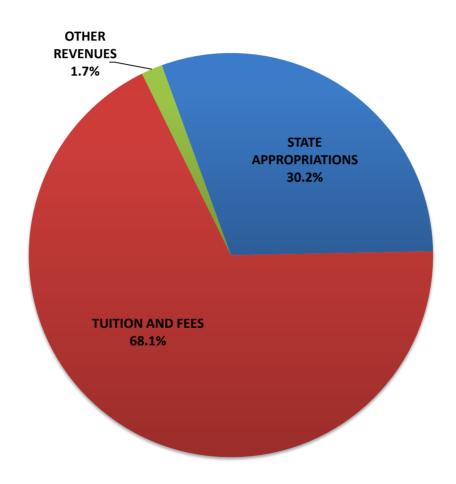
**REVENUE/EXPENDITURE NET** 

Source: Office of Budgetary Planning & Analysis, General Fund Operating Budget FY 23/24

# FERRIS STATE UNIVERSITY FY 2023-24 REVENUE SUMMARY

(AMOUNTS IN MILLIONS)

	AMOUNT	PERCENT
STATE APPROPRIATIONS	\$59.65	30.2%
TUITION AND FEES	\$134.2	68.1%
OTHER REVENUES	\$3.4	1.7%
TOTAL	\$197.2	100.0%

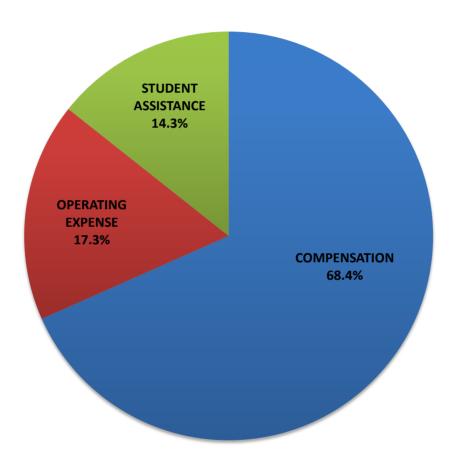


Source: Office of Budgetary Planning & Analysis, General Fund Operating Budget FY 23/24

# FERRIS STATE UNIVERSITY FY 2023-24 EXPENDITURE SUMMARY

(AMOUNTS IN MILLIONS)

	AMOUNT	PERCENT
COMPENSATION	\$134.8	68.4%
OPERATING EXPENSE	\$34.1	17.3%
STUDENT ASSISTANCE	\$28.3	14.3%
TOTAL	\$197.2	100.0%



Source: Office of Budgetary Planning & Analysis, General Fund Operating Budget FY 23/24

# **FACILITIES**

# FERRIS STATE UNIVERSITY PLANT OPERATIONAL SERVICES

## STATEMENT OF FACILITIES AT THE BIG RAPIDS CAMPUS

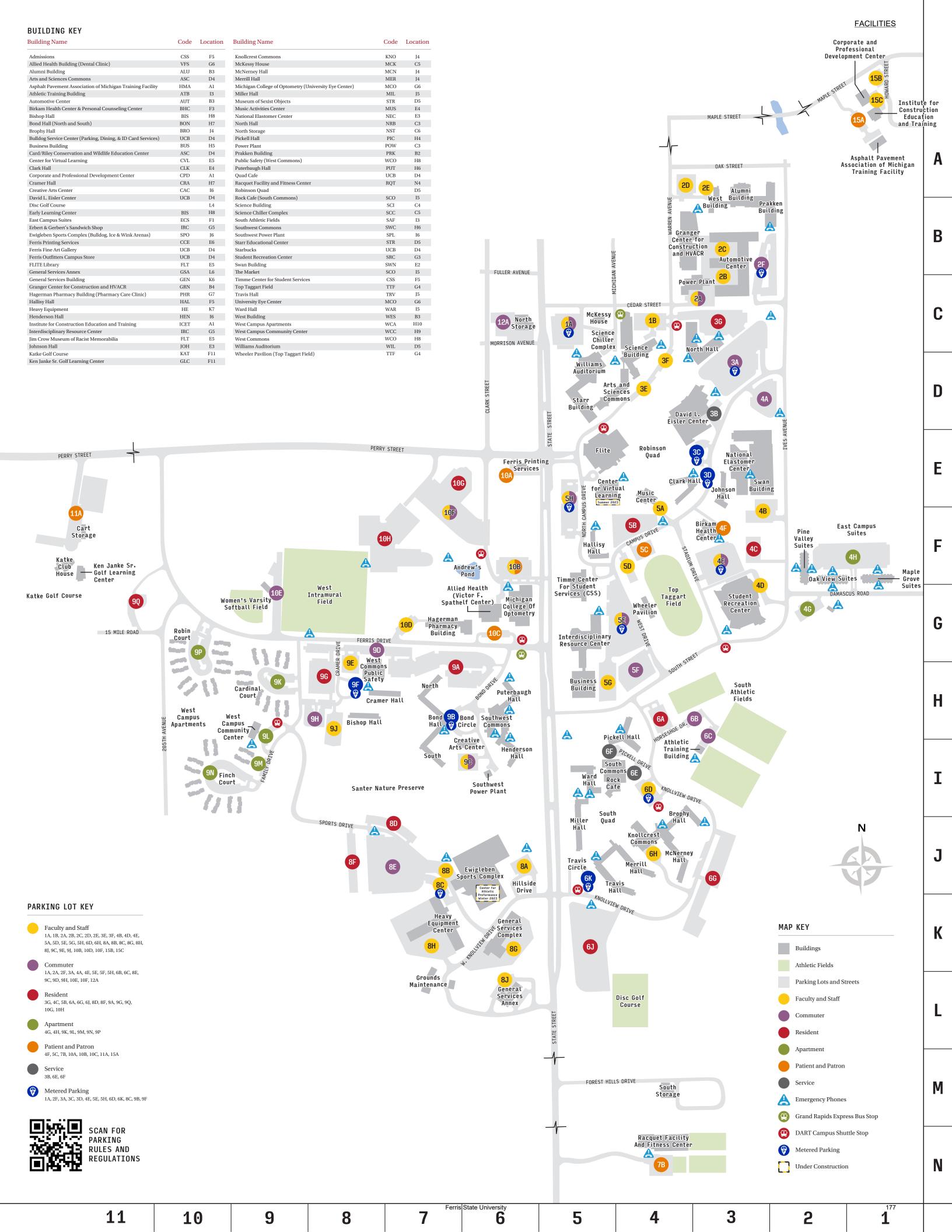
NUMBER OF BUILDINGS	GENERAL FUNDED FACILITIES	SQUARE FEET	CUBIC FEET	YEAR CONSTRUCTED OR IMPROVED
1.00	ALUMNI BUILDING	34,600	510,000	1929
1.00	ASPHALT PAVEMENT ASSOCIATION OF	4,470	41,573	2020
1.00	MICHIGAN TRAINING FACILITY	4,470	41,575	2020
1.00	ARTS/SCIENCE COMMONS	79,259	1,054,984	1996-99
1.00	ATHLETIC TRAINER BUILDING	756	6,297	2017
1.00	AUTOMOTIVE CENTER	77,000	1,235,400	1956-88
1.00	BISHOP HALL	50,900	480,600	1968-87
1.00	BUSINESS BUILDING	90,600	700,000	1970
1.00	CARRILON TOWER	100	4,900	1968
1.00	CENTER FOR VIRTUAL LEARNING	59,810	4,900	2023
1.00	CREATIVE ARTS	7,200	93,900	1965
1.00	DEPARTMENT OF PUBLIC SAFETY	400	3,200	1959-83-99-03
1.00	ELASTOMER/PLASTICS CENTER	43,392	5,200 510,555	1939-63-99-63
0.67	EWIGLEBEN SPORTS COMPLEX	92,572	1,592,386	1974-82-99-22
1.00	FLITE LIBRARY	173,484	2,081,800	2001
1.00	GENERAL SERVICES ANNEX	15,282	320,922	2005
1.00	GENERAL SERVICES ANNEX GENERAL SERVICES BUILDING	28,571	518,885	1984-88-05
3.00	GENERAL SERVICES BUILDING GENERAL SERVICES GROUNDS			1964-66-05
1.00		7,232 75,298	80,856	1962-03
0.50	GRANGER CENTER (CTC) HEALTH CENTER (50%)	9,200	1,358,200 91,250	1959-67
1.00	HEAVY EQUIPMENT TECHNOLOGY	52,000	1,188,000	1939-07
				1969-2008
1.00	INSTRUCTIONAL RESOURCE CENTER	61,425	683,800	
1.00	JOHNSON HALL	33,600	328,600	1959
1.00	MCKESSY BARN	2,000	36,000	1989
1.00	MCKESSY HOUSE	2,800	23,000	1989-97
1.00	MICHIGAN COLLEGE OF OPTOMETRY	86,104	11,193,520	2010
1.00	MUSIC CENTER	10,000	137,900	1962
1.00	NORTH STORAGE FACILITY	10,711	152,900	2001
1.00	PARSON'S FIRING RANGE	576	4,608	2018
1.00	PHARMACY BUILDING	62,200	1,214,300	1972
1.00	POWER PLANT	19,900	421,900	1955-88
1.00	PRAKKEN BUILDING	42,100	503,900	1952
1.00	SCIENCE BUILDING SCIENCE CHILLER COMPLEX	109,148	1,697,000	1955-67-97-99
1.00		3,200	57,600	2010
1.00	STARR BUILDING	86,400	1,607,200	1962-96
1.00	STUDENT RECREATION CENTER	123,854	2,584,688	1962-99-2018
1.00	SWAN BUILDING	220,634	3,095,864	1966-88-2004-2018
1.00	TIMME CENTER FOR STUDENT SERVICES	59,179	752,227	1967-02
1.00	TOP TAGGART WHEELER PAVILION	10,593	152,000	2001
1.00	VFS ALLIED HEALTH BUILDING	67,400	1,493,800	1979
1.00	WEST BUILDING	23,700	292,500	1952-85
1.00	WEST COMMONS	19,800	269,300	1968
42.17	TOTAL GENERAL FUNDED	1,957,450	38,576,315	

# FERRIS STATE UNIVERSITY PLANT OPERATIONAL SERVICES

## STATEMENT OF FACILITIES AT THE BIG RAPIDS CAMPUS

				YEAR
NUMBER		SQUARE	CUBIC	CONSTRUCTED
OF BUILDINGS	NON-GENERAL FUNDED FACILITIES	FEET	FEET	OR IMPROVED
2.00	BOND HALL	90,500	820,400	1966
1.00	BROPHY HALL	47,000	482,750	1962
1.00	CLARK HALL	41,500	360,900	1960
1.00	COPY CENTER PERRY STREET	2,070	30,015	2006
3.00	CORPORATE & PROF DEVELOP CTR	16,836	192,612	1985-87
1.00	CRAMER HALL	91,700	824,700	1969
1.00	EARLLY LEARNING CENTER	10,000		2023
3.00	EAST CAMPUS SUITES	107,910	971,190	2011
1.00	HALLISY HALL	44,700	406,000	1958
0.50	HEALTH CENTER (50%)	9,200	91,250	1959-67
1.00	HENDERSON HALL	44,900	405,500	1965
0.33	ICE ARENA	69,460	980,570	1974-99
1.00	KATKE GOLF CART STORAGE	2,800	27,600	1984
1.00	KATKE GOLF CLUB HOUSE	5,700	57,000	2000-2019
1.00	KATKE GOLF MAINTENANCE BLD.	3,200	44,800	1974
1.00	KEN JANKE, SR. GOLF LEARNING CENTER	9,555	112,842	2019
1.00	KNOLLCREST COMMONS	11,094	292,860	1961
1.00	MCNERNEY HALL	47,000	482,750	1962
1.00	MERRILL HALL	51,700	515,050	1961
1.00	MILLER HALL	47,382	444,245	1963
1.00	NORTH HALL	124,019	1,775,047	2017
1.00	PICKELL HALL	50,400	468,600	1964
1.00	PUTERBAUGH HALL	46,400	436,400	1965
1.00	RACQUETBALL FACILITY	50,884	1,244,000	1980-87-01
1.00	SOUTH COMMONS ROCK	34,020	418,937	1963-64-94-09
1.00	SOUTHWEST COMMONS	19,500	253,600	1965-86
1.00	SOUTHWEST POWER PLANT	2,200	33,200	1964
1.00	TRAVIS HALL	51,700	515,050	1961
1.00	UNIVERSITY CENTER	142,779	1,443,705	2015
1.00	WARD HALL	41,320	407,260	1963
34.00	WEST CAMPUS APTS.	267,944	5,419,036	1995; 2016
1.00	WEST CAMPUS COMMUNITY BLDG.	5,785	52,000	1996
1.00	WOMEN'S SOFTBALL FACILITY	1,008	25,200	2001
69.83	TOTAL NON-GENERAL FUNDED	1,592,166	20,035,069	
112.00	GRAND TOTAL	3,549,616	58,611,384	

Source: Facilities Management



# **Driving Directions to Big Rapids Campus**

**Driving from East** (Detroit): Take I-96 West to Grand Rapids. Take US-131 North to Big Rapids, Exit 139. Turn right and follow Perry Street 1.7 miles to the last stop light which is State Street (Business Loop-131). Proceed straight through the stoplight into the main campus.

**Driving from East** (Flint): Take I-69 West to Lansing. Take I-96 West to Grand Rapids. Take US-131 North to Big Rapids, Exit 139. Turn right and follow Perry Street 1.7 miles to the last stop light which is State Street (Business Loop-131). Proceed straight through the stoplight into the main campus.

**Driving from East** (Mt. Pleasant): Take M-20 West to Big Rapids, turn south (left) on State Street. Follow State Street (which is Business Loop-131) and stay in the left lane. You will drive past Burger King (which is on your right). Turn left at the next stoplight (Perry Street), which is the main entrance to campus.

**Driving from North** (Cadillac): US-131 South to Big Rapids, Exit 139. Turn left and follow Perry Street 1.7 miles to the last stop light which is State Street (Business Loop-131). Proceed straight through the stoplight into the main campus.

**Driving from North** (Old US-131): Continue on Old US-131 (which is State Street), stay in the left lane. You will drive past Burger King (which is on your right). Turn left at the next stoplight (Perry Street), which is the main entrance to campus.

**Driving from South** (Grand Rapids and Kalamazoo): US-131 North to Big Rapids, Exit 139. Turn right and follow Perry Street 1.7 miles to the last stop light which is State Street (Business Loop-131). Proceed straight through the stoplight into the main campus.

**Driving from West:** Take M-20 East to Stanwood and then US-131 North to Big Rapids, exit 139. Turn right and follow Perry Street 1.7 miles to the last stop light which is State Street (Business Loop-131). Proceed straight through the stoplight into the main campus.

# MICHIGAN PUBLIC UNIVERSITIES

# **ENROLLMENT MICHIGAN PUBLIC UNIVERSITIES**

	Fall 2019	<u>Fall 2020</u>	<u>Fall 2021</u>	<u>Fall 2022</u>	Fall 2023*
Central Michigan University	19,431	17,344	15,465	14,594	14,411
Eastern Michigan University	17,814	16,324	15,370	14,048	13,352
Ferris State University	12,472	11,165	10,361	10,072	9,918
Grand Valley State University	24,033	23,350	22,406	21,648	22,269
Lake Superior State University	1,984	1,909	1,812	1,655	1,669
Michigan State University	49,809	49,695	49,659	50,023	51,316
Michigan Tech University	7,041	6,875	7,009	7,074	7,320
Northern Michigan University	7,732	7,368	7,214	6,970	7,197
Oakland University	19,013	18,552	17,170	16,108	15,922
Saginaw Valley State University	8,265	8,030	7,523	7,147	6,743
University of Michigan - Ann Arbor	48,090	47,907	50,278	51,225	52,065
University of Michigan - Dearborn	9,195	8,783	8,331	8,224	8,037
University of Michigan - Flint	7,297	6,829	6,418	5,985	6,130
Wayne State University	26,844	26,251	24,931	23,788	23,702
Western Michigan University	21,470	20,490	19,038	17,835	17,559
Totals	280,490	270,872	262,985	256,396	257,610

Note: Fall numbers are from MASU Enrollment Report. Previous Fall numbers are updated annually to match the MASU Enrollment Report.

Source: Budget Office

These numbers represent total headcount.

<sup>\*</sup>Enrollment numbers are Preliminary and will be finalized next year.

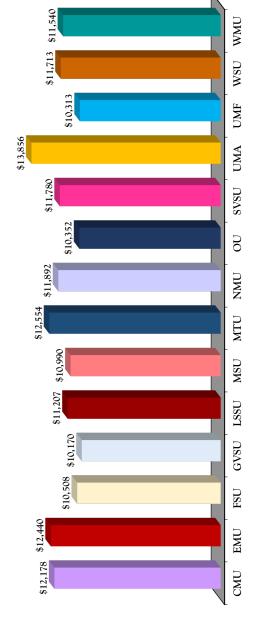
# BUDGETARY PLANNING AND ANALYSIS SUMMARY OF 2023-24 TUITION & FEES AND ROOM & BOARD MICHIGAN PUBLIC UNIVERSITIES

	<u>FY-24</u> TUITION	TUITION RANK	FY-24 ROOM & BOARD	ROOM & BOARD RANK	FY-24 TOTAL COST	TOTAL COST RANK
Central Michigan University	\$14,190	12	\$12,178	4	\$26,368	5
Eastern Michigan University	\$15,510	4	\$12,440	3	\$27,950	3
Ferris State University	\$14,596	8	\$10,508	11	\$25,104	11
Grand Valley University	\$14,628	7	\$10,170	14	\$24,798	12
Lake Superior University	\$14,378	11	\$11,207	9	\$25,585	8
Michigan State University	\$16,051	3	\$10,990	10	\$27,041	4
Michigan Tech University	\$18,392	1	\$12,554	2	\$30,946	2
Northern Michigan University	\$13,577	14	\$11,892	5	\$25,469	10
Oakland University	\$15,225	5	\$10,352	12	\$25,577	9
Saginaw Valley University	\$12,240	15	\$11,780	6	\$24,020	14
University of Michigan	\$17,228	2	\$13,856	1	\$31,084	1
University of Michigan - Dearborn	\$14,944	6	\$0	N/A	N/A	N/A
University of Michigan - Flint	\$14,190	12	\$10,313	13	\$24,503	13
Wayne State University	\$14,547	10	\$11,608	8	\$26,155	7
Western Michigan	\$14,594	9	\$11,713	7	\$26,307	6
UNWEIGHTED AVERAGE	\$14,953		\$11,540		\$26,493	

Note: FTIAC rates.

Source: MASU Tuition & Fees Report, State Universities of Michigan

# Annual Room and Board Costs FY 2024



	FY '24	12,178	12,440	10,508	10,170	11,207	10,990	12,554	11,892	10,352	11,780	13,856	10,313	11,713	11,540
	FY '23	11,248	11,660	10,268	9,700	10,776	10,990	12,058	11,450	10,852	11,392	13,171	9,823	11,420	11,102
Five Year Trend	FY '22	10,792	11,174	10,128	009'6	10,488	10,676	11,655	11,072	10,639	11,606	12,592	9,445	10,992	10,884
Five Ye	FY '21	10,676	10,540	9,219	9,360	10,282	10,474	11,314	11,072	10,639	10,438	12,034	9,234	10,696	10,567
	FY '20	10,328	10,486	10,044	9,240	10,230	10,474	11,004	10,774	10,430	10,030	11,996	9,116	10,391	10,567
		CMU	EMU	FSU	GVSU	NSS7	MSU	MTU	NMU	ОО	SVSU	UMA	UMF	WSU	WMU

Source: Office of Budgetary Planning & Analysis/MASU Tuition & Fees Report

Note: Based on FTIAC Tuition Rates

17,228 14,944 14,190

16,736

14,320

11,565

10,814 15,948

10,814 15,558

SVSU

14,547

14,925

14,293 13,434

13,766

13,017

WMU

12,892

12,892

13,552

13,304 12,406 13,766 13,017

UMD

UMF

UMA

15,225 12,240

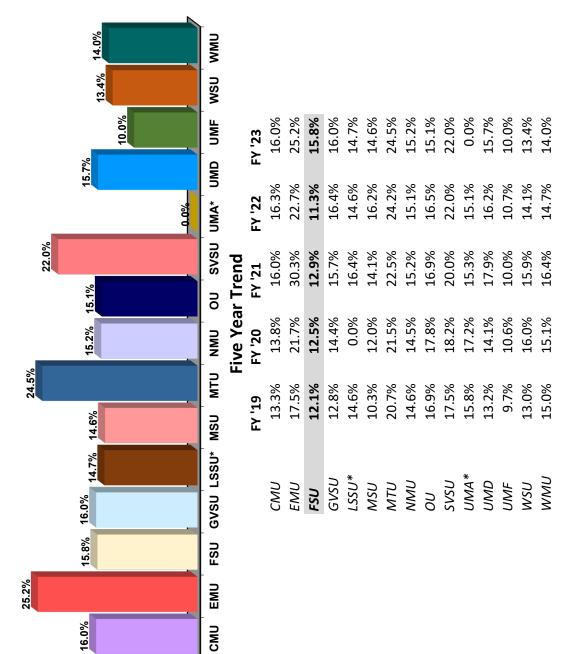
14,573

14,025 11,130 16,178 13,816

13,463

13,463

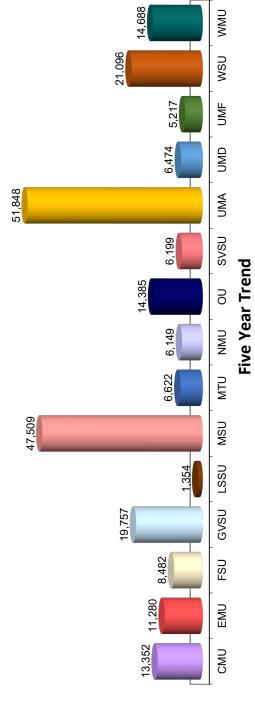
Financial Aid as a Percent of Total General Fund Spending FY 2023



Source: Office of Budgetary Planning & Analysis

<sup>\*</sup>LSSU - Data for FY20 not available \*UMA - Data for FY23 not available

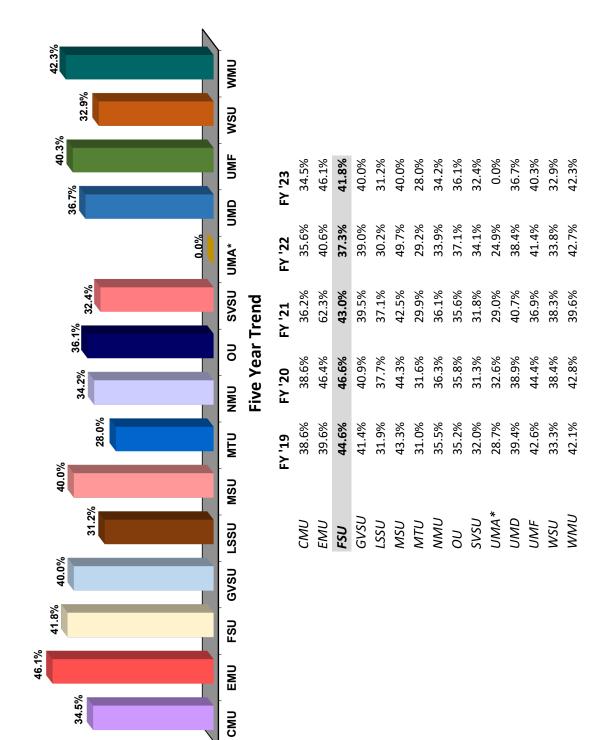
# Full-Year Equated Students FY 2023



	17	יני אם	<u>.</u> 7	ני אַ	CC \7
	F1 13	LI 20	L1 71	77 11	67 17
CMU	18,706	17,104	15,583	13,993	13,352
EMU	15,163	14,133	13,079	12,199	11,280
FSU	10,760	10,196	9,295	8,608	8,482
GVSU	22,442	21,992	21,177	20,341	19,757
NSS1	1,749	1,622	1,516	1,460	1,354
MSU	46,261	47,923	47,970	47,253	47,509
MTU	6,654	6,571	6,380	6,619	6,622
NMU	6,768	6,816	6,509	6,374	6,149
no	17,349	17,349	16,650	15,229	14,385
SVSU	7,422	7,233	6,885	6,482	6,199
UMA	47,661	49,264	49,577	51,260	51,848
UMD	7,164	7,153	6,950	6,571	6,474
UMF	6,106	6,085	5,884	5,478	5,217
WSU	22,847	23,200	22,806	21,587	21,096
WMU	19,059	18,464	17,064	15,549	14,688
Totals	256,111	255,105	247,326	239,003	234,412

Source: Office of Budgetary Planning & Analysis All years adjusted based on current HEIDI data.

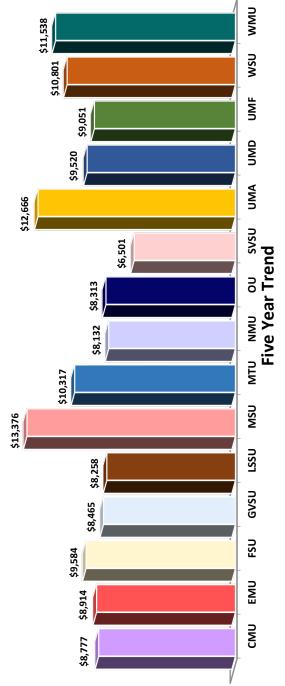
Instruction as a Percent of Total General Fund Spending FY 2023



Source: Office of Budgetary Planning & Analysis

<sup>\*</sup>UMA - Data for FY23 not available

Instructional Cost (Spending) per Student FY 2023



	FY '19	FY '20	FY '21	FY '22	FY '23
CMU	\$7,483	\$7,925	\$7,651	\$8,614	\$8,777
EMU	\$7,727	\$8,002	\$8,211	\$8,471	\$8,914
FSU	\$8,725	\$9,573	\$9,144	\$9,614	\$9,584
GVSU	\$7,617	\$7,598	\$7,736	\$7,948	\$8,465
nss1	\$6,962	\$7,357	\$7,218	\$7,964	\$8,258
MSU	\$13,640	\$13,421	\$12,164	\$13,859	\$13,376
UTM	\$9,687	\$10,159	\$9,858	\$9,945	\$10,317
NMO	\$7,143	\$7,512	\$7,720	\$7,673	\$8,132
OO	\$6,780	\$6,883	\$2,088	\$8,020	\$8,313
SVSU	\$5,595	\$5,692	\$5,720	\$6,342	\$6,501
UMA	\$13,214	\$14,274	\$14,070	\$11,770	\$12,666
UMD	\$8,566	\$8,571	\$8,294	\$8,860	\$9,520
UMF	\$8,111	\$8,404	\$7,699	\$8,345	\$9,051
WSU	\$10,115	\$9,930	\$10,107	\$10,677	\$10,801
WWU	\$60'6\$	\$9,379	\$8,595	\$10,665	\$11,538

Source: Office of Budgetary Planning & Analysis

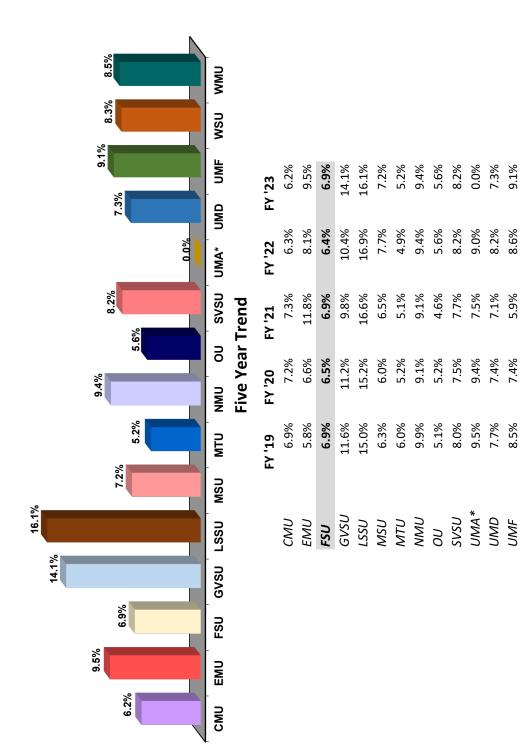
8.7%

8.1%

NMU

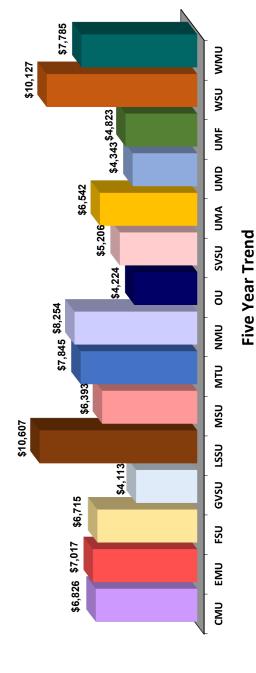
WSU

Plant Spending as a Percent of Total General Fund Spending FY 2023



Source: Office of Budgetary Planning & Analysis

# State Appropriations per FYES FY 2023



# FY '23 FY '22 **FY '21** \$5 968 FY '20 FY '19

\$7,785	\$7,295	\$6,841	\$6,082	\$5,834	WMU
\$10,127	\$9,519	\$9,270	\$8,768	\$8,857	WSU
\$4,823	\$4,417	\$4,230	\$3,927	\$3,866	UMF
\$4,343	\$4,047	\$3,937	\$3,681	\$3,640	UMD
\$6,542	\$6,365	\$6,768	\$6,552	\$6,731	UMA
\$5,206	\$4,789	\$4,648	\$4,259	\$4,115	SVSU
\$4,224	\$3,547	\$3,333	\$3,080	\$3,045	no
\$8,254	\$7,741	\$7,796	\$7,176	\$4,098	NMU
\$7,845	\$7,761	\$8,270	\$7,696	\$7,510	MTU
\$6,393	\$5,759	\$6,258	\$6,026	\$6,188	MSU
\$10,607	\$9,840	\$9,748	\$8,854	\$8,027	NSS1
\$4,113	\$3,648	\$3,604	\$3,337	\$3,212	GVSU
\$6,715	\$6,568	\$6,250	\$5,496	\$5,111	FSU
\$7,017	\$6,419	\$6,161	\$5,488	\$5,077	EMU
\$6,826	\$6,463	\$2,968	\$5,217	\$4,675	CMC

Source: Office of Budgetary Planning & Analysis

Previous years adjusted as state number fluctuates annually.

12.0 WSU WMU 11.2 14.9 UMF 13.8 OMD Student-to-Faculty Ratio FY 2023 UMA 17.5 SVSU 14.9 0 15.6 MTU NMU 13.4 16.2 MSU 1.3 rssu 15.5 GVSU 16.1 FSU 13.5 EMU 13.0 CMU

		Five Year Trend	r Trend		
	FY '19	FY '20	FY '21	FY '22	FY '23
CMU	15.4	14.9	14.4	12.2	13.0
EMU	14.5	14.2	13.4	13.3	13.5
FSU	15.6	15.6	16.1	15.7	16.1
GVSU	16.8	17.4	16.8	16.0	15.5
NSS7	13.3	12.2	11.2	11.1	11.3
MSU	15.5	16.2	16.1	16.2	16.2
MTU	12.9	12.7	12.6	10.4	13.4
NMU	17.2	17.3	16.7	15.6	15.6
OO	18.0	17.9	17.6	15.4	14.9
SVSU	16.3	21.0	18.2	17.2	17.5
UMA	11.2	11.4	11.5	9.8	11.8
UMD	14.8	14.4	14.9	14.3	13.8
UMF	14.2	14.9	16.0	15.1	14.9
WSU	12.3	12.3	12.1	10.7	11.2
WWC	13.2	13.1	13.7	12.4	12.0

Source: Office of Budgetary Planning & Analysis

Ratio is now based on Students (FYES) to All Faculty (previously used instructional faculty only).

### Ferris State University Non-Discrimination Statement

Ferris State University does not discriminate on the basis of race, color, religion or creed, national origin, sex, sexual orientation, gender identity, age, marital status, veteran or military status, height, weight, protected disability, genetic information, or any other characteristic protected by applicable State or federal laws or regulations in education, employment, housing, public services, or other University operations, including, but not limited to, admissions, programs, activities, hiring, promotion, discharge, compensation, fringe benefits, job training, classification, referral, or retention. Retaliation against any person making a charge, filing a legitimate complaint, testifying, or participating in any discrimination investigation or proceeding is prohibited.

Students with disabilities requiring assistance or accommodation may contact Educational Counseling & Disabilities Services at (231) 591-3057, ECDS@Ferris.edu in Big Rapids (including statewide students) or the Director of Counseling and Disability Services for Kendall College of Art and Design (KCAD) at (616) 451-2787 ext. 1136, MarieYowtz@Ferris.edu in Grand Rapids. Employees and other members of the University community with disabilities requiring assistance or accommodation may contact the Human Resources Department, 420 Oak St., Big Rapids, MI 49307 or call (231) 591-2150, HumanResources@Ferris.edu.

Inquiries and complaints of disability discrimination may be addressed to the Director of Accessibility, 820 Campus Dr., Big Rapids, MI 49307 or by telephone/email at (231) 591-3057, JulieAlexander@Ferris.edu or to the Director of Equal Opportunity, 120 East Cedar St., Big Rapids, MI 49307 or by telephone/email at (231) 591-2152, EqualOpportunity@Ferris.edu.

Inquiries and complaints regarding the accessibility of this website may be addressed to the Director of Accessibility, 820 Campus Dr., Big Rapids, MI 49307 or by telephone/email at (231) 591-3057, JulieAlexander@Ferris.edu.

Individuals with complaints of sex discrimination, including sexual harassment, may address those complaints to the Title IX Coordinator, 805 Campus Dr., Big Rapids, MI 49307 or by telephone/email at (231) 591-5916, TitleIX@Ferris.edu or to the Director of Equal Opportunity, as above.

Other inquiries or complaints of discrimination may be addressed to the Director of Equal Opportunity, as above.

### References

Ferris State University Board Policy Part 7. Equal Opportunity and Non-Discrimination Policy, Subpart 7-3 Policy on Non-Discrimination. Non-Discrimination Grievance Procedures Updated July 01, 2021