

School Leader: Jessica Rice Grades Served: PreK-8 Year Opened: 1999

Current Charter Contract Term: 2016-2018 Educational Service Provider: The Leona Group

Resident District: Detroit Public Schools Community District

2016-17 Total Revenue: \$3,503,886 2016-17 Total Expenditures: \$3,213,210 2016-17 Fund Balance \$605,220

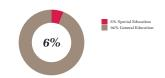
Mission Statement

JPA will educate children safely, vigorously and competitively, creating success in a global society.

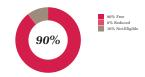
Ethnicity



General & Special **Education Status**



Free & Reduced Price **Lunch Eligibility**



English Language Learners (ELL)



M-STEP Proficiency

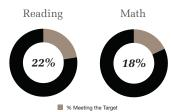
		Prior Year 2015-2016	Current Year 2016-2017		
Grade 3	ELA	10.3%	10.5%	9.9%	44.1%
	Math	0.0%	15.4%	12.3%	46.8%
Grade 4	ELA	11.8%	4.9%	10.4%	44.2%
	Math	6.7%	2.4%	8.5%	42.0%
Grade 5	ELA	16.0%	9.1%	14.2%	51.1%
	Math	4.0%	0.0%	0.0%	35.0%
Grade 6	ELA	4.0%	8.0%	9.4%	43.6%
	Math	4.0%	4.0%	0.0%	34.2%
Grade 7	ELA	52.9%	18.2%	11.9%	44.8%
	Math	23.5%	4.5%	5.8%	36.2%
Grade 8	ELA	21.1%	37.9%	16.1%	48.0%
	Math	0.0%	6.9%	6.8%	33.5%
Grade 11	ELA (SAT)			37.0%	60.3%
	Math (SAT)			13.2%	36.8%

MAP Growth Percentiles

	Conditional Growth Percentile READING MATH			
Grade 2	92.0	99.0		
Grade 3	81.0	75.0		
Grade 4	78.0	99.0		
Grade 5	96.0	99.0		
Grade 6	89.0	72.0		
Grade 7	99.0	98.0		
Grade 8	54.0	48.0		

NWEA MAP Achievement

Average NWEA MAP achievement percentile ranking for all students grades 2 through 8



SAT Total Score

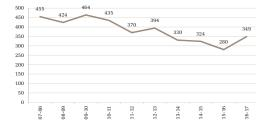


Charter Contract Compliance

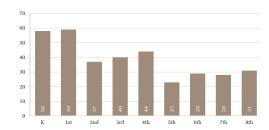
Overall 99%

Board 100% Academy 98%

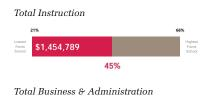
Enrollment by Year



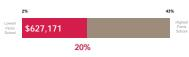
Number of Students in Each Grade



Academy Spending, as a Percent of Total Expenditures







Board Meetings, Attendance, & **Position Vacancies**

Board Meetings



Board Attendance



Board Position Vacancies

1 VACANCY DURING 2016-2017