February 2001

Dear Colleague:

Who let the FACTS out?? Institutional Research and Testing!!

The *Ferris State University Fact Book 2000-01* has been "unleashed" for you, the students, faculty, staff, alumni, and friends of the University, who seek accurate information about Ferris. This project was conducted as a service to the University community by the Office of Institutional Research and Testing in the Division of Student Affairs. This tenth edition is a document that is designed to answer the most frequently asked questions about FSU.

It is with pleasure that we share the information with you. We encourage you to review this work and solicit your suggestions for improvement of future issues. We are currently in the process of putting this year's *Fact Book* on the Internet.

Our appreciation is extended to the many offices that assisted us with the development of the information. Special thanks goes to Nina Worth for her assistance in putting together this *Fact Book*.

Kristen Salomonson Assistant Dean of Enrollment Services

Mitzi A. Day Senior Research Analyst Institutional Research and Testing

Ferris State University Division of Student Affairs Office of Institutional Research and Testing Big Rapids, MI 49307 (231) 591-3801

TABLE OF CONTENTS

GENERAL INFORMATION

Mission Statement	1
History/Campus Size/Academic Divisions	1
Location/Educational Programs/Admissions	2
Accreditation	3
Student Costs	5
Financial Aid/Housing/Career Resources	6
Career Services/Edu. & Career Counseling/Computing & Telecomm. Facilities	7
Student Affairs/Athletics/Sports/Cultural Events	8
International Affairs/University Center for Extended Learning	9
Technology Transfer Center	10
Ferris-Grand Rapids/Campus Media	11
Library	
Points of Interest	14
Gifts to the University	18
Ferris State University Calendar	
Telephone Numbers (frequently used)	20
	21
MAGB Ferris State Faculty Honored	28
MAGB Ferris State Student Recipients	29

STUDENTS/ENROLLMENT

Enrollment of Resident Students by County	. 1
Enrollment of Non-Resident Students by State	. 2
Total Headcount Enrollment, Fall 1970-2000	
FYES Enrollment Per FTE Faculty	. 4
5-Year Enrollment by College	. 5
Percent of Students by College	. 6
Enrollment Summary	
Comparative Enrollment Report by College	
SCH/FTE/FYES	
Total Headcount Enrollment Compared to FTE	
Ethnic Distribution	
Ethnic Distribution by College	.12
Enrollment by Program (Allied Health Sciences)	.13
Enrollment by Program (Arts & Sciences)	
Enrollment by Program (Business)	.18
Enrollment by Program (Education)	.22
Enrollment by Program (Optometry/Pharmacy)	.24
	.25
Enrollment by Program (University College)	.28
	.29

TABLE OF CONTENTS

DEGREES

Degrees Conferred by Program (Allied Health Sciences)	1
Degrees Conferred by Program (Arts & Sciences)	2
Degrees Conferred by Program (Business)	3
Degrees Conferred by Program (Education)	5
Degrees Conferred by Program (Optometry/Pharmacy)	6
Degrees Conferred by Program (Technology)	7
Degrees Conferred at FSU	9
Approved Programs1	10

FACULTY/STAFF

Full-time University Staff by Job Category & Sex	1
Part-time University Staff by Job Category & Sex	
Total University Staff by Job Category & Sex	
Workforce Summary	
Distinguished Teacher Awards	

ORGANIZATIONAL CHARTS

Board of Trustees	1
Board of Trustees/Executive Division	2
Academic Affairs Division	3
Office of Academic Affairs	4
Academic Affairs Division/College of Allied Health Sciences	5
Academic Affairs Division/College of Arts & Sciences	6
Academic Affairs Division/College of Business	7
Academic Affairs Division/College of Education & Human Services	8
Academic Affairs Division/Library and Instructional Services	9
Academic Affairs Division/Michigan College of Optometry at F.S.U.	10
Academic Affairs Division/College of Pharmacy	11
Academic Affairs Division/College of Technology	12
Academic Affairs Division/University Center for Extended Learning	13
Academic Affairs Division/University College	
Administration and Finance Division	
External Affairs Division	16
Ferris State University-Grand Rapids	17
Student Affairs Division	18
Student Affairs Division/Enrollment Service	19
University Advancement and Marketing Division	20

TABLE OF CONTENTS

ALUMNI

Alumni Listing by State	. 1
Alumni by College	. 2
Placement Rates	
Annual Salaries for Associate Degree Graduates for 1998-99	. 4
Annual Salaries for Doctorate, Master, and Bachelor Degree	
Graduates for 1998-99	. 5
Recipients of Alumni Awards	. 6
•	

BUDGET

Summary of 2000-2001 Tuition/Fees & Room/Board	. 1
FY 2000-2001 General Fund Operating Budget	
Revenue Summary	
Expenditure Summary	. 4

FACILITIES

Summary of Facilities Owned or Rented by FSU (General Fund) 1	
Summary of Facilities Owned or Rented by FSU (Non-General Fund) 2	
Ferris State University Campus Map 3	5

General Information

MISSION STATEMENT

Ferris State University will be a national leader in providing opportunities for innovative teaching and learning in career-oriented, technological and professional education.

HISTORY

Ferris State University is recognized for its career-oriented educational programs that are designed to meet the technology and work force demands of business and industry, the health-care professions, and society in general through applied research and practical education. Founded in 1884 on the concept of providing students with marketable skills, Ferris was established by Woodbridge N. Ferris (1853-1928), a distinguished Michigan educator and politician who served two terms as the state's governor and was elected a United States senator. Ferris was a private institute until 1950, when it joined the state higher education system. The college obtained university status in 1987.

CAMPUS SIZE	880 acres
ACADEMIC DIVISIONS	College of Allied Health Sciences
	College of Arts and Sciences
	College of Business
	College of Education
	Michigan College of Optometry at F.S.U.
	College of Pharmacy
	College of Technology
	University College

LOCATION

The Ferris State University campus is located in Big Rapids, a west central Michigan city of approximately 12,600 in the vacation-recreation region. The campus is readily accessible by the US-131 expressway and state highway M-20. Big Rapids is 55 miles north of Grand Rapids and within 200 miles of Chicago and Detroit.

In an effort to keep pace with changing needs and advances in technology, the Ferris campus has been updated and renovated over the years. The 600 acres of rolling hills along the western bank of the Muskegon River is dotted with 114 modern campus buildings.

EDUCATIONAL PROGRAMS

Ferris offers more than 100 educational programs through the Colleges of Allied Health Sciences, Arts and Sciences, Business, Education, Pharmacy, Technology, Michigan College of Optometry at Ferris State University, and University College. These offerings lead to bachelor and associate degrees and certificates and master degrees in Information Systems Management, Career and Technical Education and Criminal Justice. Doctorate degrees in Optometry and Pharmacy are also offered.

Each college encompasses a cluster of related programs that are targeted to prepare students for specific careers. The colleges operate in facilities that have been specially designed and equipped to support their missions.

Ferris is a national leader in the development of the concept of laddering, which enables students to advance their careers by building on previous training. For example, an individual who has gained employment after completing a two-year degree may later seek career advancement by returning to Ferris and earning a bachelor degree. This concept also permits students to readily transfer into Ferris programs.

ADMISSIONS

Keeping with the educational philosophy of its founder, Ferris State University is able to accept most mature and serious-minded applicants. Admission to certain programs, however, depends on the consideration of the applicant's appropriate qualifications for each program. For specific program requirements, please refer to the University catalog.

FERRIS STATE UNIVERSITY ACCREDITATION

Accreditation/Approval Agencies	Academic Program/Service Area	
American Council on Pharmaceutical Education	Pharmacy, 1939/1991-92 B.S. 1993-94 Pharm.D. (began 1990)	
Council on Optometric Education	Optometry, 1999	
American Dental Association/Commission on Dental Accreditation	Dental Hygiene, 1967/1992/1999	
National Environmental Health Sciences Protection Accreditation Council	Industrial and Environmental Health, 1972/1990	
Committee on Allied Health Education and Accreditation	Medical Record Administration, 1978/1993 Medical Record Technology, 1975/1993	
National Accreditation Agency for Clinical Sciences	Medical Laboratory Technology,1978/1994 Medical Technology, 1978/1994	
Joint Review Committee on Education Programs in Radiologic Technology	Radiography, 1972/1992/1997	
Joint Review Committee on Educational Programs in Nuclear Medicine Technology	Nuclear Medicine Technology A.A.S. 1976/ 1992/1997/2003 B.S. 1978/1992/1997/2003	
Commission on Opticianry Accreditation	Opticianry, 1992	
Michigan Board of Nursing	Nursing - A.A.S. Degree, 1969/1992/2000	
National League for Nursing Accrediting Commission	Nursing - B.S.N. Degree, 1988/1997/2005	
State Board of Accountancy	Accountancy (approved by State Licensing Bureau)	
American Bar Association	Legal Assistant, 1978/1988/1995	
Accreditation Board for Engineering and Technology	Surveying Engineering, 1987/1993 Electrical/Electronics Engr. Tech. 1995 Mechanical Engineering Tech. 1997	

ACCREDITATION CONT.

State Approval Agency for the Department of Education and the Dept. of Veterans Affairs, Michigan Department of Education	Education and Training of Veterans Annual review/approval for veteran benefits		
Michigan Department of Education/Michigan State Board of Education	Teacher Education (approved by State, not accredited)		
American Council for Construction Education	Construction Management, 1993		
Michigan Commission on Law Enforcement Standards	Criminal Justice – Law Enforcement Specialist		
Michigan Corrections Officers' Training Council	Criminal Justice - Corrections		
Bureau of Regulatory Services Division of Tot's Pl Child Day Care Licensing	ace (child care center)		
Council on Social Work Education	Social Work, 1989/1995		
American Chemical Society/Chemical Technology Program Approval Service	Industrial Chemistry Technology, 1996		
International Facility Management Association	Facilities Management, 1996		
Committee on Accreditation for Respiratory Care	Respiratory Care, 1975/1991/1997		
Association of Collegiate Business Schools and Programs	College of Business Programs (candidate for accreditation 1998)		
NAMBI (National Affiliated Music Business Institutions)	Music Industry Management		
NAMM (International Music Products Assoc.)	Music Industry Management		
Accrediting Council for Collegiate Graphic Communications	Printing and Digital Graphic Imaging (candidate 1999) Printing Management (candidate 1999)		
National Automotive Technician Education Foundation	Auto Service, GM, Ford, Chrysler (candidate 1999)		
National Recreation and Parks Association/ American Alliance for Leisure and Recreation Accreditation Council	Recreation Leadership and Management		

Source: Academic Affairs

STUDENT COSTS

The average annual cost for a Michigan resident to attend Ferris (based upon 2000-01 rates), including tuition, room and board, fees, estimated academic and personal expenses, is \$12,314.

2000-01 Costs	Semester	Year
Undergraduate (Michigan resident)		
Tuition (12-16 credit hours)	\$2,142.00	\$4,284.00
Room and Board (19 meal plan)	\$2,629.00	\$5,258.00
Sub Total	\$4,771.00	\$9,542.00
Books and Supplies (estimate)	\$410.00	\$820.00
Personal Expenses (estimate)	\$800.00	\$1,600.00
Refundable Fees*	\$51.00	\$102.00
Non-Refundable Fees**	\$125.00	\$250.00
Total Expenses (estimated)	\$6,157.00	\$12,314.00

*If requested, the Racquet Facility fee, Student Activity fee and Health Center fee will be deleted from the student's account. Cash refunds will only be granted for the Racquet Facility fee and the Student Activity fee if the student's account is paid in full.

**Computing fee charged to freshmen and sophomore students only. Part-time students are charged \$10.00 per credit hour.

Undergraduate (non-resident)

- ··· · · · · · · · · · · · · · · · · ·		
Tuition & Fees	\$4,538.00	\$9,076.00
Undergraduate (non-resident MSE	EP)*	
Tuition & Fees	\$3,213.00	\$6,426.00
Part-time Student (1-11 credit hours)		
Michigan Resident	\$180 per credit hour	
Non-Resident	\$380 per credit hour	
Non-Resident MSEP*	\$265 per credit hour	
Graduate Student		
Michigan Resident	\$250 per credit hour	
Non-Resident	\$495 per credit hour	
Non-Resident MSEP*	\$375 per credit hour	

*Students are eligible for the MSEP (Midwest Student Exchange Program) rate if they live in one of the following states: Illinois, Indiana, Kansas, Minnesota, Missouri, Nebraska, Ohio, Wisconsin. Not available for students enrolled in Doctor of Optometry, Doctor of Pharmacy, or Professional Golf Management and Professional Tennis Management.

Professional Tuition

(Doctor of Optometry & Doctor of Pharmacy)

Michigan Resident	\$4,720.00/semester	\$9,440.00/year*	
Non-Resident	\$9,400.00/semester	\$18,800.00/year*	
*NOTE: The tuition for fourth professional year students in the Doctor of Optometry program is			
\$14,160 for Michigan residents, \$28	,200.00 for non-residents.	The year runs all three semesters.	

Family Apartments	12 month contract
One Bedroom	\$5,433.00
Two Bedroom	\$6,052.00
Two Bedroom (townhouse)	\$6,671.00
Three Bedroom (townhouse)	\$7,290.00
Alternate Meal Plan	

Room and Board (12 meal plan) \$5,006.00 Other meal plans available for non-traditional and deluxe halls.

FINANCIAL AID

More than 70 percent of the students presently enrolled at Ferris State receive some type of financial aid through federal, state and Ferris programs, including scholarships, grants, loans and student employment. Ferris State University awards more than \$45 million in student aid annually.

Most financial aid is based on need and is intended to assist students whose families cannot pay all or perhaps any of the college costs. Information on financial aid programs may be obtained by contacting the Office of Scholarships and Financial Aid at 1-800-940-4AID.

HOUSING

Ferris State University residence halls provide students with the convenience and opportunity to pursue their studies in an environment that supports the academic mission of the University. Various halls are designed to cater to specific interests and needs. Among them are halls for non-traditional students, a substance free hall, smoke free halls, private room halls, apartment style hall, and Honors Halls. All residence halls offer challenge and a variety of growth experiences including considerable employment opportunities.

Special services within the halls include computer labs and individual student rooms that have Ethernet connections for computer use, University cable service including the RHA movie channel, washers and dryers, cooking capabilities, direct long distance dialing, front service desk and night security. Social, recreational and educational programming are routinely provided. Each hall has a hall director and student resident advisors.

The University apartments consist of the west campus townhouses, and the east and south complexes. The west campus complex has 150 two bedroom and 50 three bedroom unfurnished townhouses which are designed to provide a family atmosphere to students with families. Handicapped accessible townhouses are also available in which the entire living area is on the ground floor, including laundry facilities with full basement

The east and south complexes consist of 188 one and two bedroom units. They are designed for single students and have laundry facilities in each building.

All apartments provide computer network connections to access the Internet, library and the University mainframe. Telephone and cable television and cable television connections are also provided. A community center in the center of the west campus complex houses a computer lab, meeting rooms and a large multipurpose room where educational, social and children's programs are held.

CAREER RESOURCES AT FSU

A Ferris State University career-oriented education is complemented by comprehensive career resources available from the Educational and Career Counseling Center, staffed with educational counselors, and the Career Services office, staffed with job search specialists. Students may register for CARE 102, *Career & Educational Planning*, or two UNIV 290 courses, *Job Search Success and Exploring Leadership*.

CAREER SERVICES

The Career Services Office assists students with their career development and job search utilizing the web. The office maintains a career and employer library for students exploring career options and employment opportunities. Career Connections, a state-of-the-art internet-based software package gives students/alumni their own personal web site to create/upload their resume to forward to Career Services for inclusion in a candidate database. Students/alumni can view job postings, sign up for on-campus interviewing on line or view their own schedule of events to keep on track with their job search. There is a whole array of other career-related information on the Career Services web site accessible at <u>www.ferris.edu</u>

Career Services hosts over 200 employers per year for on-campus recruiting and 400+ attend the biannual job fairs held each year. Annual studies of employed alumni indicate that 92% are employed in occupations related to their major field of study at Ferris and 98% of graduates are working or continuing their education. Ninety-seven percent of graduates seeking employment found jobs. All seven colleges had a 96% or higher placement rate. A Career Success Conference held each semester, classroom presentations, walk-in resume review hours, career consultations, and mock interviews help give students both immediate and comprehensive assistance in meeting their career goals.

EDUCATIONAL AND CAREER COUNSELING

Educational counselors provide information on all academic programs in Ferris' eight colleges. These counselors are located in the Educational and Career Counseling Center, and in the colleges of Allied Health Sciences, Arts and Sciences, Business, Education & Human Services, and Technology.

In addition to providing academic counseling, the Educational and Career Counseling Center (ECCC) offers assistance in making career choices. Finding the right career depends on several factors. Two strong factors are personality and interests. Students can receive information in these areas by taking the Myers Briggs Type Inventory and the Strong Interest Inventory through the ECCC in STARR 313. A licensed counselor interprets the results with the student and provides information on careers that are aligned with the student's personality and interests.

Career undecided students also benefit from UNIV 102, Career and Educational Planning, offered by the faculty of University College.

COMPUTING AND TELECOMMUNICATIONS FACILITIES

A high-speed, wide-area network provides broad campus access to academic servers, the Internet, and other computing resources such as The Timme Library. The University has installed Ethernet connections in each of the 3,000 residence hall rooms and student apartments on campus. Every residence hall is equipped with a computer lab. In addition, there are large computing laboratories available to students in various locations on the Ferris State University campus. The Ferris Digital Initiative Technology Fee provides for installation of a network card for on-campus students, copies of Microsoft Office and Front Page, and checkout of selected Microsoft programs. The Instructional Technologies Department provides media support for classroom instruction and facilitates distance learning activities to off-campus locations. The Telecommunications Department offers a variety of voice, video and data services. The University's IBM enterprise server supports online processing for academic and administrative users. Lotus Notes electronic mail and calendar service is available to faculty and staff. Imail electronic mail is offered to students on and off campus. The Ferris Web site (http://www.ferris.edu) provides information about the University and is used to support student Web services.

STUDENT AFFAIRS

The division of Student Affairs provides a variety of services for students through the following departments: Birkham Health Center, Career Services, Counseling Center, Enrollment Services, Minority Affairs, Rankin Student Center, Student Leadership & Activities and University Recreation. All of these departments work with students to enhance their university experience.

The Office of Student Leadership & Activities helps students use and grow their talents through campus and community involvement. To keep students involved and connected to the University, there are more than 200 registered student organizations (RSOs), including sports clubs, Greek-letter organizations, religious groups, academic societies and professional associations. The Student Volunteer Center refers hundreds of Ferris students each year to area agencies seeking volunteers. A variety of leadership programs are offered throughout the year to help students develop marketable leadership and management skills.

ATHLETICS

The Ferris State University Bulldogs are members of the National Collegiate Athletic Association (NCAA). Varsity teams compete in the Central Collegiate Hockey Association (NCAA Division I) in ice hockey and the Great Lakes Intercollegiate Athletic Conference (NCAA Division II) in all other sports.

Ferris students participate in 15 varsity sports: golf, tennis, basketball, track, cross country, softball, soccer and volleyball for women; golf, tennis, basketball, track, cross country, hockey and football for men.

INTRAMURAL AND RECREATIONAL SPORTS

Annually, more than half of the student body participates in organized recreational sports activities, including extensive intramural and club sport programs. Other students participate in informal recreation activities. Ferris provides ample facilities for athletics and recreation, including a Student Recreation Center with pool, weight room, basketball and volleyball courts and indoor track; a golf course; a sports complex including full and half-size ice rinks, additional basketball and volleyball courts; racquetball courts and indoor and outdoor tennis courts.

CULTURAL EVENTS

Concerts by Ferris State Music Center organizations such as the West Central Concert Band, Chamber Orchestra, Jazz Ensemble, Concert Choir, and Ferris Wheels (men's glee club), and productions of the University Theater are augmented by appearances of professional music, drama and dance organizations and other performing arts groups.

The Ferris Art Gallery features exhibits of paintings, prints, photography, sculpture and crafts, as well as special exhibits featuring leading Michigan artists, FSU faculty and students.

The Arts and Lectures Committee offers a schedule of lectures, concerts and films, while Entertainment Unlimited and the Music Industry Management Association present pop/rock and comedy concerts and other events of a contemporary nature.

The Center for International Education's "International Festival of Cultures" brings the world to Big Rapids with students, faculty, staff, and community members presenting cultural displays, performances, and food from more than fifty countries worldwide.

INTERNATIONAL AFFAIRS

The Office of International Affairs is located on the third floor of Bishop Hall. It is responsible for the administration of international programs. The office has four primary areas: 1) the Intensive English Program which provides international students with training in English to prepare them for entering the University; 2) Study Abroad and International Exchange Programs, allowing Ferris students to study in destinations throughout the world; 3) advising of all international students, and assisting departments in bringing international scholars to campus; 4) recruitment and admissions of all international students.

UNIVERSITY CENTER FOR EXTENDED LEARNING

Emerging technologies, the rapid proliferation of knowledge, and a global economic environment characterized by continuous change, make lifetime access to the most current education and training opportunities critical for individuals and industries throughout Michigan. The mission of the *University Center for Extended Learning* (UCEL) is to facilitate the rapid transfer of knowledge and technology from the university to the workplace and to provide first-class education and training to location-bound and non-traditional students throughout the state. The objective of UCEL is to provide the people of Michigan with marketable and updated skills for a changing society.

UCEL strives to realize its mission and objective by supporting and working with faculty in the development of innovative courses and workshops, utilizing distance learning technologies and other means for delivering the latest information to those who need it, and by forging educational partnerships with business and industry. UCEL programs extend a wide range of opportunities:

- Off-campus credit courses and degree programs are offered at strategic sites throughout the state via a variety of delivery methods, including courses via the Internet, and are designed to meet needs of the adult learner. These programs are administered through regional centers in Traverse City, Flint, Dowagiac/Niles and Muskegon.
- Conferences and professional development programs offer opportunities for continuing education and professional growth to individuals of all ages and backgrounds.
- The Technology Transfer Center provides business and industry with innovative, customized training in new and emerging technologies. These custom programs allow for flexibility in content as well as delivery to best meet the needs of business.
- Non-credit programs provide high quality, innovative, cost-effective and customer-focused training and consulting solutions to meet the management and professional needs of business, industry, non-profit organizations, and government agencies throughout Michigan.
- The authorization of Charter Schools around the state helps educate the young students of Michigan.

TECHNOLOGY TRANSFER CENTER

Ferris State University's Technology Transfer Center (TTC) has been involved in partnerships to help businesses with solutions to training and industrial process needs since 1984. Over 1,000 companies have taken advantage of the skills and facilities offered.

TTC is known for its ability to partner with business and industry to tackle issues related to custom training, process consulting, certification, and assessment. Through the establishment of custom workshops and public institutes, training and certification needs can be solved at company, state and national levels. Work is accomplished by contracting with the TTC to create the proper partnership between the company, Ferris State University faculty and staff, outside res ources, and students to complete the project goals.

TTC offers custom assessment and technical training solutions to company-specific product, process, and equipment to provide business and industry a return on investment of training dollars. Training can be delivered at the training facilities located at the main complex in Big Rapids, or at the company's plant site.

TTC facilities are air conditioned and equipped with audiovisual equipment. Computers and related equipment may be provided. Training on hundreds of technical topics is provided. Training may also involve participant assessment and certification as required. TTC has invested in the future of training by creating the capacity for development of computer interactive training for business and industry (custom CD-ROM, interactive television or internet delivery as well as traditional lecture/lab).

In order to keep costs down (through long term delivery methods) and keep training value high (while providing a customized training program) TTC creates custom or standard training modules. These modules utilize computer interactive theoretical training combined with hands -on applied training. This type of training has been successfully completed for Evart Products-Textron to teach plastic injection mold operation, D-M-E Company, Inc. to teach injection mold base technology, custom automated production line training for FIAMM Technologies Incorporated, and Rubber Processing Operator Training nationally for the Rubber Manufacturers Association.

New trends in industry show that the new workforce requires more technical training and employers want to pay for skill, not time-in-task. Therefore, certification tools have become an important part of TTC's offerings. A good example of certification is the national training and assessment program developed for the Rubber Manufacturers Association, Molding Operator training packages.

In the area of grant writing services, TTC has been successful in helping gain support for industrial and business projects. In the past ten years, TTC has managed over \$2.5 million in grants. Through the State Workforce Commission-Economic Development Job Training Grants, seven companies have obtained a total of over \$750,000 in grants to provide needed training to upgrade their workforce. The providing of delivery services has also been completed in many community college held grants.

The Technology Transfer Center provides custom and institute-based training and certification, grant writing services, computer interactive training and multimedia services, and manufacturing consulting and assessments to meet the needs of business and industry.

The Technology Transfer Center is located at 1020 East Maple Street near the Big Rapids Industrial Park. Phone 231-591-5800, Fax 231-796-1448.

FERRIS-GRAND RAPIDS

Ferris-Grand Rapids campus includes the Applied Technology Center at 151 Fountain St. NE and the Kendall/Ferris building at 17 Fountain St. NW. Both facilities are conveniently located in downtown Grand Rapids.

The ATC offers 170,000 square feet of instructional and office space including computer, computer aided design, electronics, manufacturing, materials testing, plastics and heating, air conditioning and refrigeration labs. In addition, the ATC houses an auditorium, banquet and teleconferencing facilities.

In 1996 the Board of Trustees of Kendall College of Art and Design voted to merge Kendall with Ferris State University. This decision initiated a greater commitment on behalf of Ferris to expand programming in Grand Rapids and resulted in the purchase of an additional facility at 110 Ionia NW. Kendall College of Art and Design educates its students to be leaders in the arts. It provides a dynamic learning environment that prepares its students to be "working artists" and to achieve professional careers in art and design.

In 1999 Ferris-Grand Rapids established The College of Professional and Technological Studies (CPTS) to provide greater flexibility in developing academic programs that meet the needs of business, industry and the community at large. CPTS will offer career-focused baccalaureate and masters degrees, professional development certificates, standard college and customer responsive courses, customized training courses, distance learning courses, and prior learning assessment services to advance students' career goals.

The Kendall/Ferris building offers classrooms, gallery space, and IBM and MAC computer lab facilities and houses the Kendall/Ferris bookstore and programs of Kendall College of Art and Design.

Today Ferris-Grand Rapids offers more than 25 professional development certificate, associate, bachelor and master degree programs and serves as a model for Ferris' growth across the State of Michigan.

CAMPUS MEDIA

Ferris offers students a variety of media, including a campus newspaper and local cable system (Channel 7). *The Torch*, which is published twice weekly, informs students of University news, events, and other related campus issues. FSU-TV Cable 7 serves the campus and community with educational and public service television programming. The *FYI* is an internal newsletter published weekly for faculty and staff with limited student distribution, and the *Crimson & Gold*, published three times yearly, is aimed at keeping alumni and other key audiences informed. Some of the colleges and programs on campus also publish their own alumni publications.

FERRIS LIBRARY FOR INFORMATION, TECHNOLOGY, AND EDUCATION (FLITE)

The centrality and prominence of the Ferris Library for Information, Technology, and Education (FLITE) places Library and Instructional Services (LIS) in the academic spotlight at Ferris State University. This new, state-of-the-art library and digital information center enhances the LIS mission to gather, organize, preserve, and provide access to information resources needed by students, faculty, and administrative staff. FLITE takes full advantage of advanced technologies to expand opportunities for teaching and learning.

FLITE contains instructional suites equipped with computers and sound and projection equipment to supply LIS faculty the tools for delivering instruction utilizing digital technologies. Through its instructional programs, LIS teaches students information seeking skills and critical thinking necessary to evaluate the burgeoning mass of available information resources. The LIS information literacy program starts with the basics in Ferris State University Seminar (FSUS) courses and provides instruction in specialized library use and research to classes upon request of instructors.

FLITE offers both traditional and electronic reference resources and services. Many of the University's digital resources are available on the LIS web site at http://www.ferris.edu/library/. The web site provides links to the library's online catalog as well as many electronic databases. The LIS local area network offers access to locally mounted CD-ROM products. Most CD-ROM databases are accessible in computer labs, residence halls, and campus offices.

Students enrolled in off-campus courses have access to FLITE's resources and services, including direct document delivery of materials held. To serve remote students more efficiently, LIS attempts to make digital resources available via the web whenever possible. Off-campus students can receive personal assistance from subject specialist librarians. Reference questions can be submitted electronically through an online form on the LIS web site or by email addressed to netref@ferris.edu.

As part of the FLITE project, LIS is currently implementing a new integrated library system from Innovative Interfaces, Inc. to replace the current online catalog. FSU's catalog database also includes holdings of other area libraries that belong to the FerrisNet library consortium. Following implementation of the new system, the holdings of the library at Kendall College of Art and Design will be added to the catalog database.

In addition to LIS, FLITE houses the Instructional Technologies Center and the Center for Teaching, Learning, and Faculty Development. Collectively, these three units represent a broad spectrum of information and instructional resources. The three units work collaboratively to provide teaching faculty with one stop access to information specialists and media development personnel who can assist in locating information for course content and creating instructional materials in a variety of multimedia formats.

In addition to approximately 146 networked computers in public areas and 90 computers in the instructional studios, students have access to a multimedia laboratory designed for experimenting with new technologies. An adaptive technology laboratory facilitates the learning and research needs of students requiring special accommodations. Among its many customer service oriented attributes, FLITE contains an extended hours study area, a family study room for visitors accompanied by children, and a food court.

FLITE will open March 12, 2001.

Library and Instructional Services (LIS) 1999-00 Statistics

Services

Hours open 92/week	
Attendance	195,329
Library Instruction Sessions	157
Students Participating in Sessions	3,655
Reference Questions	18,557
Interlibrary Borrowing	1,670
Interlibrary Lending	5,127
Materials Requests for off-campus students	319

Access/Holdings

Book Titles	198,148
Periodical Subscriptions (print and microform)	2,524
Periodical titles available in all formats including databases	ca. 10,000
U.S. Documents (print and microform)	69,810
Electronic Databases	88
New Monograph Titles Purchased	3,962
Archival Holdings (linear feet)	891.1
Public Computer Workstations	41

Source: LIS

POINTS OF INTEREST

Alumni Building (1929) - The oldest building on campus and the only building to survive the fire in 1950. Classrooms and faculty offices for the College of Arts and Sciences are in this building. It also houses the UCEL office, Communications Center and Institutional Research and Testing offices.

Arts and Sciences Commons (1996) - This building houses faculty and administration offices for the College of Arts and Sciences and the University College, the academic support center, the Writing Center, the Card Wildlife Education Center, the MOISD Math/Science/Technology Center, and a number of computer laboratories. It also contains art works by Michigan artists and "The Visionary," a major mural by resident artist Robert Barnum.

Automotive Center (former Technical and Applied Arts Center) (1956) - Comprises the instructional and lecture facilities for Automotive Services, Automotive Body and Auto and Heavy Equipment Management.

Business Building (1970) - Houses the auditorium, classrooms and offices of the College of Business. Extensive terminal and mainframe computer facilities include one of the state's largest "library concept" microcomputer laboratories used for educational purposes.

Bishop Hall/College of Education (1967) - Built as a residence hall, it was remodeled in 1986 to house the College of Education administrative offices and classrooms and the Intensive English program. It also houses the office of the President, Academic Affairs, and Budgetary Planning.

Construction Technology Center (1962) - Provides lecture facilities for the Energy Systems Technology and Construction Engineering Technology program areas.

Creative Arts Center (1965) - This building houses the studios, classrooms, and faculty offices needed for the Studio Arts in the College of Arts and Sciences.

Ewigleben Sports Complex/Ice Arena - Comprises two indoor ice rinks and a recreational wing with facilities for intercollegiate hockey, recreational hockey and skating, basketball, and volleyball, all completed in 1975. An addition completed in 1981 includes a combative room, fitness and sports medicine facilities and a mini-arena.

G. Mennon Williams Auditorium (1962) – This facility houses FSU's theater program and also serves as the major multipurpose auditorium for the FSU campus. With seating for 1,799, Williams Auditorium hosts musical, dramatic, cultural, and convocation events throughout the year. It also is available for public rental use when scheduling allows.

Heavy Equipment Center (1987) - A 52,000-square-foot building accommodating students in the heavy equipment and auto programs. The HEC building is the largest facility in the country dedicated to training heavy equipment and heavy duty engine technicians.

Holiday Inn Hotel and Conference Center (1993) - The facility is located adjacent to the Katke Golf Course and overlooks the campus. The complex houses 16,772 square feet of meeting facilities, 118 guest rooms, banquet facilities and a restaurant. The conference facilities are used for continuing education activities, conferences and workshops.

Instructional Resource Center (1969) - Contains large lecture halls, distance learning room, and media services for the whole campus.

Katke Golf Course (1975) - Katke is a full service 18-hole championship golf course that measures 6,729 yards from the back tees, 6,108 from the middle tees and 5,344 from the forward tees. The state-of-the-art practice facility includes 100,000 square feet of grass teeing space, six target greens, a large short game area that includes a 10,000 square foot practice putting green, chipping area and bunker for greenside or fairway bunker shots. The practice facility is encompassed by a 3-hole practice course that includes two par 4's measuring 325 yards each and a 150 yard par 3. Our full service clubhouse sits atop the highest point in Mecosta County. The clubhouse facilities include the Founders Grille restaurant, a 1000 square foot multi-purpose room for meetings or small parties, men's and women's locker rooms and a golf shop stocked complete with all of your golfing needs. A staff of PGA Golf Professionals is available to provide tournament services, golf clinics, private video lessons and club fittings by appointment. The golf course is conveniently located adjacent to the Holiday Inn Hotel and Conference Center.

Michigan Art Walk (1996) - The Ferris Renaissance is a 20-year vision for aesthetically improving the Ferris State University campus. The Michigan Art Walk is one component of Ferris Renaissance whereby original pieces of art work created by Michigan artists are installed throughout campus and linked by a meandering pathway, ultimately reaching into the Big Rapids community. The inaugural sculpture of the Michigan Art Walk, by Ann Arbor-based artist Barron Naegel, was installed in the fall of 1996. Also installed as part of Ferris Renaissance in the fall of 1996 were a wall sculpture by Daniel Roache, under the auspices of the Presidential Art Collection, and the main panel of Robert Barnum's "The Visionary," which depicts the history of Ferris State University. Ferris Renaissance continued with the unveiling of "Escape," an outdoor sculpture by R. Farrington Sharp, on October 17,1997. The side panels of "The Visionary" were unveiled on February 20, 1998, completing Barnum's triptych. "Totem Stack," a sculpture by Ferndale artist Albert Young, was unveiled on May 7, 1998. "Muse" by Irina A. Koukhanova, was dedicated on November 19, 1998, and sculptor Fritz Olsen's "Ripples" was unveiled November 19, 1999. "Bench With Three Deep Seats," Lois Teicher's functional piece dedicated on June 14, 2000, is the latest addition to the Michigan Art Walk.

Music Center (1962) – The Music Center is located at the heart of the campus at the foot of the Carillon Clock Tower on the south end of the quad "green space" and just north of Top Taggart Field (football stadium). This facility offers rehearsal and practice space for all varieties of ensembles. The band room can accommodate groups of up to 100 musicians and the Choral Room provides room for 60 musicians. Private practice rooms are available and are ideal for individual practice or small groups of 2-3 persons. Each practice room contains an acoustic piano. The Humanities Department maintains these instruments (regular tuning, etc.) as a service to currently enrolled students. The piano lab has 12 stations (full size keyboards) that are used for group instruction and practice for those enrolled in music classes. The music faculty and ensemble director's offices are also in the Music Center.

National Elastomer Center for Rubber and Plastics Technology (1998) - This state-of-the-art facility was opened in September 1998, the only one of its kind in the nation. Elastomers are a combination of rubber and plastic compounds used in a variety of applications in the automotive, defense, appliance and other industries.

Pennock Hall/Michigan College of Optometry (1968) - Built as a residence hall, it was renovated in 1977 to serve as the permanent home for the Michigan College of Optometry at F.S.U.

Pharmacy Building (1972) - Designed to house all operations of the College of Pharmacy, including specialized laboratories and the model pharmacy, and also contains an antique pharmacy exhibit.

Presidential Art Collection (1996) - Daniel Roache was chosen as the first contributor for a collection featuring commissioned works by Michigan artists honoring Ferris presidents. His aluminum, wall-mounted sculpture representing the seven academic colleges hangs in the Williams Auditorium lobby. A bronze bust of President Byron Brophy by sculptor James S. Hopfensperger was dedicated on April 30, 1999. It is on display in the Timme Library.

Racquet Facility (acquired in 1980) - The facility contains tennis and racquetball courts and weight lifting and aerobics facilities for intramural and intercollegiate athletics and is open to the general public.

Rankin Center (1957) - Remodeled and updated in 1987, it is the hub of campus, housing the James L. Lundberg Bookstore, recreational facilities, offices for the student newspaper, student government and various other student organizations, catering/booking offices and the Ferris Art Gallery. On the administrative side, there are offices for minority affairs, student judicial services, student activities, career services, personal counseling, the vice president for student affairs and the dean of student life. Additional services include three dining facilities, meeting rooms and a large ballroom/banquet room.

Science Building - Originally built in 1956, remodeled and expanded in 1967, completely renovated in 1997, this building provides teaching auditoria, classrooms, and science laboratories for the College of Arts and Sciences, as well as the Rawlinson Observatory and Shattner Greenhouse.

Victor F. Spathelf College of Allied Health Sciences (1979) - This four-level structure contains the specialized classrooms, laboratories and offices for the students, faculty and administration of the College of Allied Health Sciences.

Starr Building (1961) - FSU's largest general classroom building, Starr was built in 1961 and completely renovated in 1995. It provides classrooms for the College of Arts and Sciences and University College, student lounges and study rooms, and the Educational and Career Counseling Center.

Student Convocation Center/Wink Arena (1999) – The 42,000 square foot facility, located adjacent to the Ewigleben Ice Arena, seats 2,400, including prime sections of chair-back seating. The building complex features an expanded lobby that adjoins the Ice Arena with a new pro shop, concession stands, and a display for the Bulldog Hall of Fame. This new center serves as the home for the FSU men and women's basketball programs, and is also used for commencement exercises, major concerts, and special events.

Student Recreational Center (1998) - The former HPE/Wink Arena building was remodeled and reopened August 30, 1998. The facility gives students, faculty and staff a modern gymnasium, weight room, aerobic room, exercise machines and elevated track. A student lounge, indoor swimming pool, spa, and 40-foot climbing wall was completed in 1999.

Swan Technical Center (1966) - Many College of Technology department offices, classrooms, and laboratories designed specifically for engineering technology instruction are located in this building.

Technology Transfer Center (TTC) (donated in 1984 by Hitachi Metals International) - This 9,000-square-foot building, located off-campus on Big Rapids' east side, contains a fully equipped multi-media computer laboratory, classrooms, a conference room and offices (for more information see page 10).

Timme Library (1967) - The Abigail S. Timme Library, which bears the name of a Ferris alumna and benefactress, is a 57,000 square foot, three-level building situated in the heart of campus. As the campus information resource center, the Library offers information/reference/research assistance, instruction, onsite collections, Internet/Web access and other services. The Timme building will be converted into the Center for Student Services when FLITE (Ferris Library for Information, Technology, and Education) is completed in 2001.

Ferris Library for Information, Technology, and Education (FLITE)(2001) - Located in the heart of the recently redesigned main campus, FLITE combines the collections and services of the former Timme and Health Science Libraries and houses the Center for Teaching, Learning, and Faculty Development and the Instructional Technologies Center. At 173,000 sq. ft., FLITE is nearly three times the size of the former Timme Library and features a variety of public work and study spaces, total seating capacity of 1,300, shelving for 440,000 items, and over 600 active ports for computer connectivity. FLITE is a Patent and Trademark Depository Library for western lower Michigan, one of three such sites in the state. Additionally, FLITE is a depository for U.S. Bureau of the Census and State of Michigan publications. FLITE will open March 12, 2001.

Tot's Place (instituted 1987) - Located on the first floor of Bishop Hall, Tot's Place is the laboratory for the child development program. Tot's Place provides childcare for children of students and faculty/staff as well as Big Rapids community residents.

GIFTS TO THE UNIVERSITY

Directed by the Ferris faculty and staff, private giving to the University in fiscal year 2000 totaled \$12,640,450 including cash contributions of \$2,673,428 and in-kind gifts of \$9,967,023.

Contributions may be made in many ways:

- Phoenix Society: \$100,000 in cash or in-kind gifts or \$150,000 in irrevocable deferred giving (individuals or companies)
- Old Main Society: \$50,000 cash or \$75,000 in irrevocable deferred giving (individuals only)
- Founder's Club: \$25,000 in cash or pledge to be paid over 10 years, or \$75,000 irrevocable deferred gift
- Presidents Club: \$10,000 in cash or in-kind gifts payable over a 10-year period, or a \$35,000 life insurance policy, charitable remainder trust or by other irrevocable deferred arrangements (individuals only)
- Annual giving clubs: Dean's Club (\$500-\$999) with funding designated to a specific College or program
- Bulldog Club: Gifts designated to support athletic programs. Top Dog (\$1,000), Coach (\$500), Captain (\$250), Booster (\$100), Friend (\$50)
- Gifts from alumni and parents
- Gifts from business and industry, including cash, equipment and materials
- Gifts and grants from foundations
- Matching gifts (companies or corporate foundations match their employees' gifts to Ferris from a one-to-one to a four-to-one ratio)
- Gifts in memory or in honor of individuals
- Gifts through naming Ferris State University as a beneficiary in estate plans

FERRIS STATE UNIVERSITY CALENDAR

Fall Semester, 2000

Aug. 23-25	Registration
Aug. 28	Classes begin
Sept.4	Labor Day - no classes
Sept. 5	Classes resume
Oct. 18	Mid-term warnings due
Oct. 30	Last day for approved unqualified W grade
Nov. 23	Thanksgiving recess begins
Nov. 27	Classes resume
Dec. 8	Last day of classes
Dec. 11	Examination week begins
Dec. 15	Last day of examination week
Dec. 16	Fall Commencement

Winter Semester, 2001

Jan. 3-5	Registration
Jan. 8	Classes begin
Jan. 15	Martin Luther King Day - no classes
Mar. 3	Spring recess begins
Mar.12	Classes resume
Apr.12	Easter recess begins
Apr. 16	Classes resume
Apr. 27	Last day of classes
Apr. 30	Examination week begins
May 4	Last day of examination week
May 5	Spring Commencement

Summer Semester, 2001

May 14	Registration
May 15	Classes begin
May 28	Memorial Day - no classes
May 29	Classes resume
July 4	Independence Day recess - no classes
Aug. 8	Last day of summer semester classes

TELEPHONE NUMBERS (frequently used)

The telephone number for the Ferris State switchboard is (231) 591-2000; the telephone operator can assist you. Most colleges, departments and offices also have their own numbers. Some frequently called numbers are listed below:

Academic Deans Offices

College of Allied Health Sciences	591-2270
College of Arts and Sciences	591-3661
College of Business	591-2420
College of Education & Human Services	591-3646
Michigan College of Optometry at F.S.U	591-3700
College of Pharmacy	591-2254
College of Technology	591-2890
University College	591-2428

Student Services

Admissions	591-2100
Institutional Research & Testing	591-3628
Business Office	591-2125
Career Services	591-2685
Financial Aid	591-2110
Orientation	591-2105
Registrar	591-2790
Residential Life (Housing)	
Birkam Health Center	

General

Alumni Relations	591-2345
Athletic Department	591-2860
Library	591-3602
University Center for Extended Learning	591-2340
Public Safety	591-5000
Rankin Student Center	591-5916
Student Activities	591-5936
University Advancement & Marketing	591-3815

EDUCATIONAL GRANTS AND SCHOLARSHIPS

FEDERAL

The Federal Pell Grant The Supplemental Educational Opportunity Grant

STATE

The Michigan Educational Opportunity Grant Program The Michigan Adult Part-Time Grant Program

INSTITUTIONAL

Founder's Scholarship President's Scholarship Dean's Scholarship Valedictorian/Salutatorian Award

GRANTS AND SCHOLARSHIPS

1968 Football Scholarship Alumni Scholarship American Society for Quality Control Scholarship Amerikam Scholarship Andersen Consulting Exe. in Education Architectural Building Products Scholarship ASHRAE - American Society of Heating, Refrigeration & Air Cond. Engrs. The Blanche E. Arnold Scholarship Athletic Grants (Individual Sports) Automotive Service Industry Association Scholarship Fund The W.J. Beegle Memorial Scholarship Helen Bennett Memorial Award The P. Berry Intensive English Scholarship **Owen Bieber Scholarship Thomas Bingman Memorial Scholarship** J. L. Bishop Surveying Scholarship George Marcus Bowlby Scholarship for Non-traditional Students **Dick Brammer Scholarship** Robert J. Brauer Memorial Accountancy Award Curtis Brown Scholarship R.C. Burtch Surveying Scholarship Col. of Business Student Emergency Loan Fund College of Business Memorial Scholarship Fund Robert Byrd Scholarship Cap Reg. Comm. Fund Scholarship Cascade/Paragon Scholarship John Celestino Endowed Scholarship Brian Chapman Memorial Professional Golf Management Scholarship

GRANTS AND SCHOLARSHIPS CONT.

Chrysler Apprentice Scholarship The Elizabeth Claucherty Endowed Scholarship Gilbert Cobb Scholarship Computer Information Systems Faculty Award (CIS) Frances Carnahan Chapman-Margaret Carnahan Court Scholarship Creswell, Mary Scholarship Cummings Scholarship Daudi Book Scholarship Davenport, O. Foundation Stanley J. Dean Memorial Delta Dental Scholarship The William E. Dengler Memorial Pharmacy Scholarship Dental Hygiene Alumni Scholarship **Disabled Student Scholarship** Wm. J. Donahue Vocal Music Endowment Paul Douglas Teacher Scholarship Awards DOW-Industrial Chemistry Technology Scholarship J. P. Draugalis Endowment Gregory Dreuth Memorial Scholarship Dykstra Food Service Scholarship EDS Automotive/Heavy Equipment Management Ewigleben, Esther Memorial Scholarship Ewigleben International Student Endowed Scholarship The Dean and Mrs. Ben Fairman Scholarship Fund Steven Falcone Memorial Scholarship Award The Federated Garden Clubs of Michigan Scholarship Mary C. Feindt Surveying Scholarship Ferris Grants-in-Aid The C. Jerry Ford and Mary E. Ford Memorial Scholarship FSU Scholarship FSU Dining Service Scholarship Farmers Insurance Group Fenn & Associates Finishmaster Automotive/Heavy Equipment Scholarship Fonte, J. Prof. Tensch Ford Motor Company Scholarship D. Froelich Memorial Scholarship The Ernie Fuller Scholarship W.S. Garrison Living Scholarship Harold E. Glass Pharmacy Student Assistance Fund Golf Manufacturers and Distributors Association Scholarship The James A. Gould Memorial Pharmacy Student Assistance Fund Governors Career Scholarship Grand Rapids Mech. Cont. Association Susan Greene Memorial Scholarship

GRANTS AND SCHOLARSHIPS CONT.

Edward M. Griffin Memorial Education Scholarship HS Die Engineering, Inc. **Charles Hampton Scholarship** Ed Harris Memorial Scholarship Mary Ann Hashimi Endowment Heat, Vent, Air, Refrigeration Scholarship Alan A. Heisler Memorial Scholarship (CIS Development-College of Business) The Kurt Helthaler Endowed Memorial Opthalmic Dispensing Award Willis J. Heyl Award in Pharmacognosy Hoexum Scholarship Orville C. Hoffman, Jr. Endowed Scholarship George N. Holcomb Memorial Scholarship Fund Home Builders of Mecosta County Hospitality Management Scholarship Hurst Mechanical, Inc./Refrigeration Engineering, Inc. Scholarship Independent Printing Co., Inc. Annual Scholarship Insurance Scholarship Intensive English International Association of Plastics Dist. Scholarship Chas. Jehnsen Heavy Equipment Endowment Jordan, R & A Scholarship The Jerry Jourdain Endowed Memorial Scholarship W. C. Judson Endowed Scholarship J.M. Juran Scholarship Victoria Kam Scholarship Gordon Kamstra Memorial Endowed Scholarship Dee Kap Memorial Scholarship Karlis K. Kazerovskis Endowed Scholarship The Fred W. Kellogg Scholarship Kelso-Battle Scholarship King, M.L./Alpha Phi Scholarship Charles J. Kodis Advanced Indust'l Automation Korean Students Scholarship The Maude Korstange Scholarship Richard S. Labroff Endowed Scholarship Marty Lass Golf Scholarship Jack and Karen LeBarre Scholarship Lewis & Lewis Surveying Scholarship Thomas F. Love Endowed Swimming Scholarship The Ruby MacNeill Endowed Memorial Scholarship Donald and E. Lyle Magee Scholarship Dr. Mijay Mahida Surveying Scholarship Marriott Golf Scholarships Minnie Mould Marsh Endowed Scholarship

GRANTS AND SCHOLARSHIPS CONT.

Stephen Edward Martin Memorial Award The Julia B. McCormick Scholarship Fund McCree, W. Supplement Scholarship McNaughton/McKay Scholarship Mechanical SVC Cont-Am Scholarship Meijer Inc. Pre-Senior Scholarship Award Michigan Air Conditioning Scholarship Michigan Construction Equipment Dealers Association Scholarship Michigan Dairy/Kroger Scholarship Michigan Mech Cont. Association Scholarship Mid Michigan Engineering & Survey Co., Inc. Scholarship Mid Michigan MSCA Scholarship Minority Student Academic Opportunity Moffett, R. FFA Scholarship M.O.I.S.D. Scholarship Colonel Charles A. Mount and Dorothy Mount Memorial Scholarship National Service Education Scholarship Jack M. Newcomb The Nordman Foundation Scholarship North American Heating and Air Conditioning Association Scholarship Outer Drive Hospital Auxiliary Scholarship **Outside Scholarship Outside Scholarship YR-00** P & S Local 190 Scholarship Warren C. and Beverly A. Parker Scholarship Endowment R. Parks & M.L. King Scholarship The Perialas Challenge PGA Foundation Scholarship for Minority Students Pharmacists Mutual Scholarship Award Popovich Academic Scholarship Prakken Scholarship The David P. Prior Scholarship The Allen Puterbaugh Scholarship RC/FSU Dist. Alumni Scholarship Mylo Ragan Endowed Scholarship Ed Redwood Scholarship Geff Reinke Endowed Scholarship Reith Riley Construction Scholarship **Thomas Reuther Scholarship** W. Ritchie Cr VICA Scholarship **Rite-Aid Junior Scholarship Award** Rought Surveying Scholarship Rowe Inc. Scholarship Joseph D. Sasaki Scholarship Fund

GRANTS AND SCHOLARSHIPS CONT.

Bill & Lynne Scheible Scholarship H. & B. Schwarzbach Scholarship Jim Shane Scholarship Mike Shira Health Systems Management Scholarship Shopko Pharmacy Scholarship Award Norm Sievert Memorial Scholarship Sloan Transportation Products Heavy Equipment Scholarship John R. Smith Memorial Endowed Leadership Scholarship Victor & M. Spathelf Scholarship Special Ability-Based Scholarship M.G. Stauffer & PW Scholarship Walter J. Stevenson Scholarship Fund Harry S. Swartz Pharmacy Administration Award Ronald Keith Strohkirch Memorial Scholarship George Storm Memorial Tech'l Teacher Ed. Anne Szabunia Memorial Scholarship Fred E. Taylor Endowed Scholarship Jon C. and Margaret A. Taylor Student Assistance Fund Tech Edu Scholarship Tenth Congressional District Scholarship Thapa K. Surveying Scholarship Toyota Higher Ed Program C. Alan Tressler Memorial Scholarship Fund Daniel Tyler Scholarship Upper Division Academic Scholarship Urban Land Consultants Scholarship Dr. Robert VanHoven Memorial Award The Helen Ferris Vartan Scholarship Fund Vision Service Plan Academic Achievement Vision Service Plan Scholarship The Dr. Andrea L. Warfield Memorial Endowed Scholarship Weeks-Lakin Optometry Scholarship Dieter H. Weiss Award J. J. Wheeler Scholarship Dean A. Whitehead Memorial Scholarship Robert F. Williams Scholarship Wollin Products Scholarship Zakov Family Endowed Scholarship

INSTITUTIONAL LOANS

Roger Allen Student Assistance Fund Allied Health Loan Alumni Loan Roy Alvarado Memorial Loan Fund Walter Armbruster Memorial Loan Fund Asian Student Loan Bernice Behrens Student Assistance Fund G. Berden Loan Glenn C. Bond Memorial Loan Fund Steve Bordano Memorial Loan Fund Alden W. Brown Student Loan Fund Fern & William Brown Loan Fund A.G. Buchman Student Loan Fund Robert and Gertrude Burns Memorial Loan Fund College of Business Memorial Loan Fund **Bush Memorial Loan Fund** Addie & Earl Campbell Memorial Loan Fund **Carlisle Memorial Fund** Carr/South Emergency Loan Claus Grad. Loan Perry E. Converse Memorial Pharmacy Student Loan Fund Lynn H. Cook Memorial Loan Fund Lee W. Cookson Memorial Loan Fund Cronk Loan Cummings Loan Matilda Ann Dell Pharmacy Student Loan Fund Lowell DeMoss Memorial Student Loan Fund David M. Denbrock Memorial Loan Fund **Discretionary Loan Fund** Emergency Loan Ewigleben R & E Loan Richard Faber Loan Carlton G. Ferris Student Loan Fund M. Lewis Fishman Memorial Loan Fund Walter H. Gillette Memorial Loan Fund Graphic Art Loan Fund Clyde C. Heinonen Memorial Loan Fund Kurt Hellthaler Loan Fund Fern R. Holden Student Loan Fund Regina L. Stevenson Holt Memorial Loan Fund Ansel C. Hook Memorial Nancy Ingall Memorial Loan Fund Jordan, R & A Loan Karlis K. Kazerovski Endowment Loan Richard S. Labroff Loan Will Lane Pharmacy Student Assistance Fund

INSTITUTIONAL LOANS CONT.

Louis E. Legg Student Assistance Fund Lithocrafters and Bookcrafters Loan Fund Henry Lowsma Memorial Loan Fund Geraldine Travis MacGregor Memorial Loan Fund Herbert H. Martz Student Assistance fund for Pharmacy Students Gerrit Masselink Memorial Loan Fund Earl H. McCormick Memorial Loan Fund Michigan Association of Educational Secretaries Memorial Loan Fund Michigan Construction Equipment Dealers Association Scholarship Michigan State Federation of Women's Clubs Student Loan Fund William C. Moore Memorial Loan Fund Richard J. and Marion Morlev Memorial Loan Fund James Morton Memorial Loan Fund Northern Michigan Road Commissioners Association Loan Fund Charles S. Neithercut Student Loan Fund College of Optometry Student Emergency Loan Fund Arthur E. Ormsbee Memorial Loan Fund Jay Oviatt Pharmacy Student Loan Fund Helena E. Paris Loan Fund Perry Drug Stores, Inc. Loan Fund College of Pharmacy Student Emergency Loan Fund Dr. Ralph Pino Memorial Loan Fund Francis R. Piper Loan Fund **Orval Plank Memorial Loan Fund** Leon Probst Memorial Loan Fund Dean Donald Rankin Loan Fund Redman Agency Inc. Student Loan Fund **Residential Life Scholarship** Dr. P & L Scholler Fund V.R. Sines Memorial Fund Max E. Smith Memorial Loan Fund Ronald M. Solomon Memorial Loan Fund Victor and Mercedes Spathelf Scholarship Special Loan Fund Kenneth Spoerk Memorial Loan Fund Raymond W. Starr Student Loan Fund Fred W. Swan Memorial Student Assistance Fund Augusta Taisev memorial Loan Fund Abigail Timme Endowed Student Loan Fund Townsend and Buttum, Inc. Student Loan Fund Rueben E. & Gertrude A. Trippensee Memorial Loan Fund Alma Lidell Tufveson Memorial Loan Fund Roy Clark Vandercook Memorial Loan Fund William C, Wolfinger Memorial Loan Fund Wolverine Club Student Loan Fund R.M. Wylie Student Loan Fund

MICHIGAN ASSOCIATION OF GOVERNING BOARDS

The Michigan Association of Governing Boards (MAGB), is an organization of the governing bodies of the thirteen state-supported colleges and universities of Michigan. Since 1982, the MAGB has been hosting an awards convocation and dinner to honor students and faculty of member institutions for scholarly activity and public service.

Ferris State Faculty Honored Include:

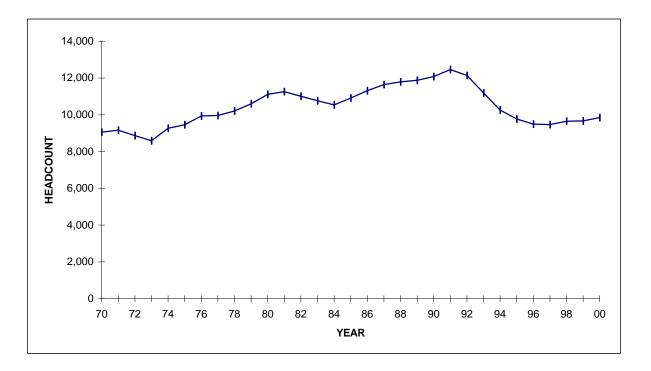
4000		0.1
1982	Gerald E. Lowther	Optometry
1982	Richard A. Santer	Arts & Sciences
1983	Herbert L. Carson	Arts & Sciences
1983	Nancy P. Uniacke	Optometry
1984	Everett J. Nienhouse	Arts & Sciences
1984	Ann Marie Remp	Business
1985	Ada Lou Carson	Arts & Sciences
1985	Robert E. Friar	Arts & Sciences
1986	Mary L. McCorriston	Arts & Sciences
1986	Michael E. Ryan	Arts & Sciences
1987	Charles R. Hurt	Arts & Sciences
1987	Mark L. Pletz	Optometry
1988	Robert J. Krueger	Pharmacy
1988	Rose Ann Swartz	Business
1989	Richard Pisacreta	Arts & Sciences
1989	Katherine Manley	Education
1990	Robert C. Ferguson	Arts & Sciences
1990	J. James Saladin	Optometry
1991	John P. Caserta	Arts & Sciences
1991	Gary C. Horn	Arts & Sciences
1992	Phillip Sterling	Arts & Sciences
1992	Elizabeth Turpin	Arts & Sciences
1993	Mark Curtis	Technology
1993	Marilyn Gillette	Arts & Sciences
1994	Lynn Bartholome	Arts & Sciences
1994	Michael P. Keating	Optometry
1995	Adnan Dakkuri	Pharmacy
1995	Chryl Irvine	Arts & Sciences
1996	Susan Fogarty	Allied Health Sciences
1996	Khagendra Thapa	Technology
1997	Olukemi Adewusi	Arts & Sciences
1997	David Russell	Arts & Sciences
1998	Mary Murnik	Arts & Sciences
1998	David Pilgrim	Arts & Sciences
1999	Walter Hoeksema	Arts & Sciences
1999	Caroline Stern	Arts & Sciences
2000	Sandra J. Balkema	Arts & Sciences
2000	Mohammed El-Saidi	Business

MICHIGAN ASSOCIATION OF GOVERNING BOARDS CONT.

Ferris State Student Recipients:

1982 1982	Pamela Sue Fitch Steven Mark Harvey	Allied Health Business	
1983	Douglas Totten	Optometry	
1983	Beth Trombley	Pharmacy	
1984	Michele Behne	Arts & Sciences	
1984	Kevin Lokar	Arts & Sciences	
1985	David Gough	Business	
1985	Kathleen Spuller	Arts & Sciences	
1986	Bradford Krueger	Arts & Sciences	
1986	Diedre Nordlund	Pharmacy	
1987	Ann Marie Wilson	Pharmacy	
1987	Mark Swan	Optometry	
1988	Earl Heron	Technology	
1988	Patricia Hoard	Optometry	
1989	Lee Peplinski	Optometry	
1989	Lisa Kluetz	Pharmacy	
1990	Mary Jo Horn	Optometry	
1990	David J. Miller	Pharmacy	
1991	Alan R. Hopkins	Technology	
1991	Brenda L. Spedowski	Business	
1992	Jane A. Tughan	Allied Health Sciences	
1992	Thomas C. Dowling	Pharmacy	
1993	Steven Frederickson	Technology	
1993	Ann Marie Boyke	Optometry	
1994	Jennifer Pisano King	Arts & Sciences	
1994	Chris Vsetula	Technology	
1995	Anthony Hatfield	Business	
1995	Leslie Hatfield	Business	
1996	Susan Essebaggers	Pharmacy	
1996	Brook Ward	Allied Health Sciences	
1997	Kathy Baker	Technology	
1997	Jeremy B. Thompson	Technology	
1998	Dan K. Roberts	Education	
1998	Melissa Joy Ryba	Arts & Sciences	
1999	Tony L Ferrante	Technology	
1999	Cynthia L. Bultman	Education	
2000	Christina Root	Business	
2000	Gary C. Rasmussen	Education	

Students/Enrollment

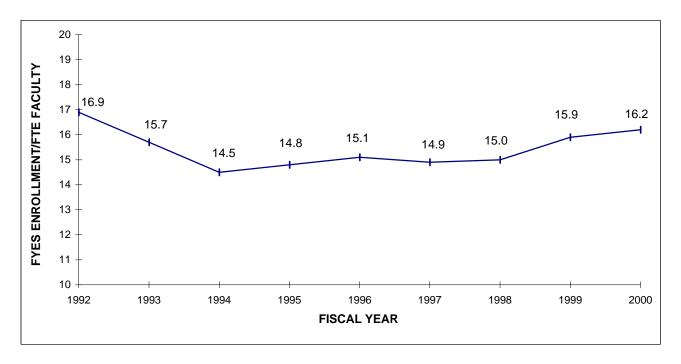


TOTAL HEADCOUNT ENROLLMENT

FALL ENROLLMENT 1970 - 2000

1970	9,057	1985	10,909
1971	9,161	1986	11,310
1972	8,864	1987	11,643
1973	8,584	1988	11,792
1974	9,264	1989	11,878
1975	9,460	1990	12,076
1976	9,934	1991	12,461
1977	9,965	1992	12,134
1978	10,208	1993	11,188
1979	10,596	1994	10,258
1980	11,112	1995	9,767
1981	11,261	1996	9,495
1982	11,008	1997	9,468
1983	10,767	1998	9,651
1984	10,540	1999	9,668
		2000	9,847

Source: Office of Institutional Research and Testing



FULL YEAR EQUATED STUDENT (FYES) ENROLLMENT PER FULL TIME EQUATED (FTE) FACULTY 1992 to 2000

STUDENT - FACULTY RATIO

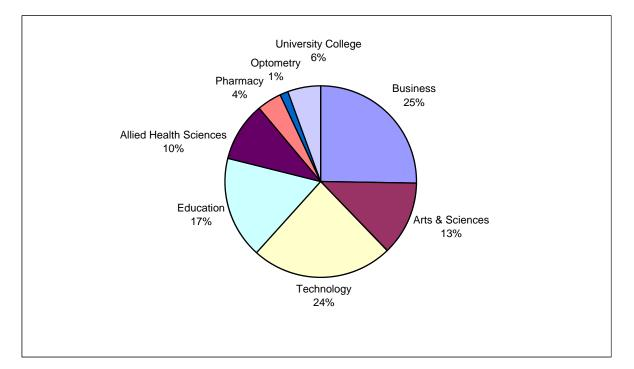
	FYES	<u>FTE</u>
1992	10917	647.00
1993	9868	629.43
1994	8973	619.37
1995	8434	569.80
1996	8229	543.23
1997	8164	547.29
1998	8227	546.70
1999	8517	537.07
2000	8793	541.55

Source: State of Michigan HEIDI Database, Budget Office

5-YEAR ENROLLMENT BY COLLEGE FALL SEMESTER

COLLEGE	1996-97	1997-98	1998-99	1999-00	2000-01
ALLIED HEALTH SCIENCES	1,498	1,361	1,282	1,146	982
ARTS & SCIENCES	1,787	1,315	1,328	1,346	1,236
BUSINESS	2,136	2,208	2,360	2,419	2,484
EDUCATION	1,234	1,338	1,432	1,575	1,689
MICHIGAN COLLEGE OF OPTOMETRY	152	152	152	123	131
PHARMACY	450	431	427	437	412
TECHNOLOGY	2,238	2,204	2,234	2,224	2,356
UNIVERSITY COLLEGE	0	459	436	398	557
TOTAL	9,495	9,468	9,651	9,668	9,847

Source: Fall Semester Enrollment Report, Office of the Registrar



PERCENT OF STUDENTS BY COLLEGE FALL SEMESTER 2000

STUDENT ENROLLMENT BY COLLEGE

ALLIED HEALTH SCIENCES	982
ARTS & SCIENCES	1,236
BUSINESS	2,484
EDUCATION	1,689
MICHIGAN COLLEGE OF OPTOMETRY	131
PHARMACY	412
TECHNOLOGY	2,356
UNIVERSITY COLLEGE	557
TOTAL	9,847

Source: Fall Semester Enrollment Report, Office of the Registrar

Ferris State University Fact Book

ENROLLMENT SUMMARY

FALL 2000

	FULL-TIME	PART-TIME	<u>TOTAL</u>
UNDERGRADUATE STUDENTS	7365	1870	9235
GRADUATE STUDENTS	103	216	319
FIRST PROFESSIONAL STUDENTS	290	3	293
ALL STUDENTS	7758	2089	9847
FTIAC'S * (INCLUDED WITH UNDERGRADUATES)	2171	156	2327

* IPEDS FTIACS include students who enrolled in summer and continued into fall

	MEN	WOMEN	<u>TOTAL</u>
TOTAL FULL-TIME	4470	3288	7758
TOTAL PART-TIME	966	1123	2089
TOTALS	5436	4411	9847

COMPARATIVE ENROLLMENT REPORT BY COLLEGE

COLLEGE	<u>MEN</u>	<u>WOMEN</u>	2000 <u>TOTAL</u>	1999 <u>TOTAL</u>
ALLIED HEALTH SCIENCES	101	881	982	1,146
Bachelor Degree	49	273	322	468
Associate Degree	52	571	623	670
Undeclared Major	0	2	2	6
Certificate	0	35	35	2
ARTS & SCIENCES	445	791	1,236	1,346
Bachelor Degree	141	360	501	463
Associate Degree	226	325	551	560
Undeclared Major	78	106	184	323
BUSINESS	1,465	1,019	2,484	2,419
Masters Degree	94	52	146	125
Bachelor Degree	1,194	733	1,927	1,857
Associate Degree	147	198	345	344
Undeclared Major	15	25	40	38
Certificate	15	11	26	55
EDUCATION	762	927	1,689	1,575
Masters Degree	56	56	112	159
Bachelor Degree	432	507	939	760
Associate Degree	201	258	459	541
Undeclared Major U.G. Undeclared Major Grad.	14 14	20 10	34 24	29 30
Spec. Stu. (non-degree cert.)	37	47	24 84	56
	54	77	131	123
O.D. Degree	54	77	131	123
-				
PHARMACY Pharm D Degree	181 55	231 106	412 161	437 40
Bachelor Degree	126	125	251	397
-				
	2,124	232	2,356	2,224
Bachelor Degree	972 1 105	107 112	1,079 1,217	1,008
Associate Degree Undeclared Major	1,105 27	6	34	1,164 29
Certificate	20	6	26	29
	304	253	557 557	398
Associate Degree	304	253	557	398
TOTAL	5,436	4,411	9,847	9,668

Source: Fall Semester Enrollment Report, Office of the Registrar

SCH/FTE/FYES

Student Credit Hours (SCH) Produced By Student Level

Undergrad	Graduate	1st Prof	Total
115,598.5	734.0	2,739.0	119,071.5
114,110.0	1,317.0	2,616.0	118,043.0
115,270.5	1,470.0	2,751.0	119,491.5
115,032.5	1,797.0	3,062.0	119,891.5
116,193.0	1,983.0	5,204.0	123,380.0
	115,598.5 114,110.0 115,270.5 115,032.5	115,598.5734.0114,110.01,317.0115,270.51,470.0115,032.51,797.0	115,598.5734.02,739.0114,110.01,317.02,616.0115,270.51,470.02,751.0115,032.51,797.03,062.0

Full-Time Equated Student (FTE) By Student Level

Fall Semester	Undergrad	Graduate	1st Prof	Total
1996	7,458	61	150	7,669
1997	7,362	110	145	7,617
1998	7,436	123	151	7,710
1999	7,669	150	163	7,982
2000	7,746	165	292	8,203

Note: Undergraduate calculation change. President's Council, State of Michigan definition prior to Fall 1999: Undergrad FTE = Undergrad SCH divided by 15.5, beginning Fall 1999 Undergrad FTE = Undergrad SCH divided by 15.

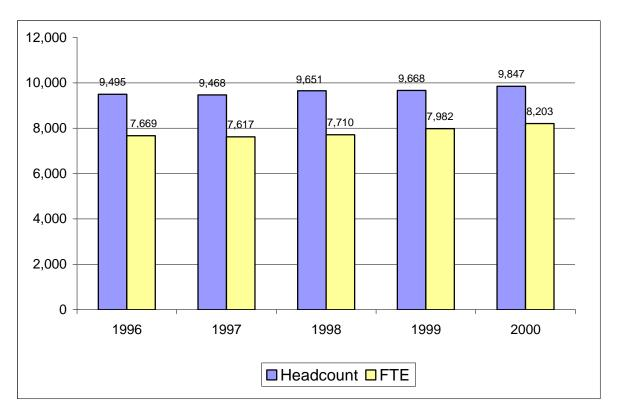
Source: Office of Institutional Research and Testing, President's Council Report, 9/00

Full-Year Equated Student (FYES)

Academic Yr.	FYES	
96/97	8,229	
97/98	8,164	
98/99	8,227	
99/00	8,517	
00/01	8,793	(ESTIMATE)

FYES calculation change beginning 1999-00, President's Council definition

Source: State of Michigan HEIDI Database, Appendix A, Budget Office





Fall <u>Semester</u>	<u>Headcount</u>	<u>FTE</u>
1996	9,495	7,669
1997	9,468	7,617
1998	9,651	7,710
1999	9,668	7,982
2000	9,847	8,203

Note: Undergraduate calculation change. President's Council, State of Michigan definition prior to Fall 1999: Undergrad FTE = Undergrad SCH divided by 15.5, beginning Fall 1999 Undergrad FTE = Undergrad SCH divided by 15.

COMPARATIVE ENROLLMENT BY RACE/ETHNIC ORIGIN

	2000 TOTAL	1999 TOTAL	DIFFERENCE
AMERICAN INDIAN/NATIVE ALASKAN	83	82	1
ASIAN OR PACIFIC ISLANDER	183	191	-8
BLACK	984	978	6
FOREIGN	309	291	18
HISPANIC	121	119	2
WHITE	7682	7630	52
UNREPORTED	485	377	108
TOTAL	9,847	9,668	179

The following definitions are used in determining racial/ethnic designations:

American Indian or Alaskan Native:

A person having origins in any of the original peoples of North America.

Asian or Pacific Islander:

A person having origins in any of the original peoples of the Far East, Southeast Asia, the Indian Subcontinent or the Pacific Islands.

Black (not of Hispanic Origin):

A person having origins in any of the black racial groups of Africa.

Foreign:

A person who is not a citizen of the United States, and who is in this country on a temporary basis and does not have a right to remain indefinitely.

Hispanic:

A person of Mexican, Puerto Rican, Cuban, Central or South American or other Spanish culture or origin.

White (not of Hispanic origin):

A person having origins in any of the original peoples of Europe, North Africa or the Middle East.

Source: Fall Semester Enrollment Report, Office of the Registrar

ETHNIC DISTRIBUTION BY COLLEGE FALL 2000 ENROLLMENT

COLLEGE	American Indian/Native <u>Alaskan</u>	Asian or Pacific <u>Islander</u>	<u>Black</u>	<u>Foreign</u>	<u>Hispanic</u>	<u>White</u>	Not <u>Reported</u>	<u>Total</u>
<u>Allied Health Sciences</u> Female Male Total	9 0 9	12 1 13	71 10 81	8 5 13	6 3 9	732 76 808	43 6 49	881 101 982
<u>Arts & Sciences</u> Female Male Total	13 3 16	11 11 22	113 61 174	29 38 67	9 9 18	577 305 882	39 18 57	791 445 1,236
<u>Business</u> Female Male Total	8 6 14	19 17 36	154 117 271	40 92 132	15 22 37	727 1,160 1,887	56 51 107	1,019 1,465 2,484
<u>Education</u> Female Male Total	11 9 20	3 6 9	154 81 235	6 8 14	15 9 24	654 598 1,252	84 51 135	927 762 1,689
<u>Michigan College of Optometry</u> Female Male Total	0 0 0	6 1 7	0 0 0	2 2 4	1 0 1	65 47 112	3 4 7	77 54 131
<u>Pharmacy</u> Female Male Total	1 0 1	28 33 61	7 2 9	22 26 48	1 0 1	164 114 278	8 6 14	231 181 412
<u>Technology</u> Female Male Total	3 12 15	4 27 31	23 85 108	2 26 28	3 21 24	179 1,879 2,058	18 74 92	232 2,124 2,356
<u>University College</u> Female Male Total	6 2 8	0 4 4	49 57 106	1 2 3	4 3 7	182 223 405	11 13 24	253 304 557
Total Female Total Male Total	51 32 83	83 100 183	571 413 984	110 199 309	54 67 121	3,280 4,402 7,682	262 223 485	4,411 5,436 9,847

ENROLLMENT BY PROGRAM FALL SEMESTER

COLLEGE	1996/97	1997/98	1998/99	1999/00	2000/01
ALLIED HEALTH SCIENCES					
ALLIED DENTAL ^					
Dental Hygiene	107	113	124	107	0
Dental Technology	22	27	6	0	0
DEPARTMENT TOTAL	129	140	130	107	0
ENVIRONMENTAL & CLINICAL SCIENCES	S ^				
Indust & Environmental Health Mgmt ^^	88	62	40	37	0
Medical Technology	63	60	50	47	0
Medical Laboratory Technology	31	24	19	12	0
DEPARTMENT TOTAL	182	146	109	96	0
HOSPITAL RELATED ^					
Nuclear Medicine Technology AAS	34	21	23	28	0
Nuclear Medicine Technology BS	32	35	42	28	0
Opticianry **	0	0	0	25	0
Radiography Respiratory Care	119 39	109 34	110 26	106 35	0 0
DEPARTMENT TOTAL	224	199	20 201	222	
	224	199	201		0
	05	100	04	60	0
Nursing AAS Nursing BSN	95 12	106 1	94 2	63 0	0 0
On-Campus Total	107	107	9 6	63	0
OFF-CAMPUS					-
Nursing BSN	237	209	214	233	0
Off-Campus Total	237	209	214	233	0
DEPARTMENT TOTAL	344	316	310	296	0
HEALTH MANAGEMENT ^					
Health Care Systems Administration	82	90	87	68	0
Health Information Technology	30	35	18	19	0
Health Information Management ^^	49	44	41	35	0
Health Systems Management	7	2	1	0	0
On-Campus Total	168	171	147	122	0
OFF-CAMPUS	0	0	0	0	0
Coding/Reimbursement Specialist Cert. EXD Environmental Health	0 0	0 1	0 0	2 0	0 0
Health Care Systems Administration	24	25	13	11	0
Health Information Technology ^^	12	4	7	5	0
Health Information Management ^^	4	5	7	0	0 0
Off-Campus Total	40	35	27	18	0
DEPARTMENT TOTAL	208	206	174	140	0

** Opticianry moved from Michigan College of Optometry to College of Allied Health Sciences effective Fall 1999.

^ Department reorganization effective Summer 2000

[^] Health Information Technology renamed Medical Record Technology, Summer 2000
 [^] Health Information Management renamed Medical Record Administration, Summer 2000

Industrial & Environmental Health Management renamed Environmental Health & Safety Management, Summer 2000

ENROLLMENT BY PROGRAM FALL SEMESTER

COLLEGE	1996/97	1997/98	1998/99	1999/00	2000/01
ALLIED HEALTH SCIENCES					
HEALTH MANAGEMENT ^					
Health Care Systems Administration	0	0	0	0	53
Environmental Health & Safety Management ^^	0	0	0	0	39
Medical Record Technology ^^	0	0	0	0	23
Medical Record Administration ^^	0	0	0	0	17
On-Campus Total	0	0	0	0	132
OFF-CAMPUS					
Coding/Reimbursement Specialist Cert.	0	0	0	0	35
Health Care Systems Administration	0	0	0	0	4
Medical Record Technology ^^	0	0	0	0	7
Off-Campus Total	0	0	0	0	46
DEPARTMENT TOTAL	0	0	0	0	178
HEALTH RELATED ^					
Medical Laboratory Technology	0	0	0	0	4
Medical Technology	0	0	0	0	35
Nuclear Medicine Technology AAS	0	0	0	0	37
Nuclear Medicine Technology BS	0	0	0	0	18
Opticianry	0	0	0	0	15
Radiography	0	0	0	0	107
Respiratory Care	0	0	0	0	25
DEPARTMENT TOTAL	0	0	0	0	241
NURSING & DENTAL HYGIENE ^					
Dental Hygiene	0	0	0	0	113
Nursing AAS	0	0	0	0	48
On-Campus Total	0	0	0	0	161
OFF-CAMPUS					
Nursing BSN	0	0	0	0	148
Off-Campus Total	0	0	0	0	148
DEPARTMENT TOTAL	0	0	0	0	309

^ Department reorganization effective Summer 2000

A Health Information Technology renamed Medical Record Technology, Summer 2000

M Health Information Management renamed Medical Record Administration, Summer 2000

Industrial & Environmental Health Management renamed Environmental Health & Safety Management, Summer 2000

ENROLLMENT BY PROGRAM FALL SEMESTER

COLLEGE	1996/97	1997/98	1998/99	1999/00	2000/01
ALLIED HEALTH SCIENCES					
PRE-ALLIED HEALTH *					
Pre-Dental Hygiene	103	106	110	91	95
Pre-Environmental Health & Safety Management ^^	0	0	0	0	3
Pre-Health Care Systems Administration	3	0	2	2	1
Pre-Health Information Management ^^	3	1	1	0	0
Pre-Health Information Technology ^^	10	0	3	2	0
Pre-Indust & Environmental Health Management ^^	3	3	1	3	0
Pre-Medical Laboratory Technology	6	4	3	3	3
Pre-Medical Technology	4	2	4	2	4
Pre-Medical Technology Transfer	1	0	0	0	0
Pre-Nuclear Medicine 2-Yr	31	21	13	8	8
Pre-Nuclear Medicine 4-Yr	10	8	8	2	0
Pre-Nursing	165	131	149	115	93
Pre-Opticianry **	0	0	0	2	3
Pre-Radiography	37	65	48	39	28
Pre-Respiratory Care	26	9	8	10	14
TOTAL	402	350	350	279	252
UNDECLARED OFF-CAMPUS	9	4	8	6	2
ON-CAMPUS TOTAL	1212	1113	1033	889	786
OFF-CAMPUS TOTAL	286	248	249	257	196
COLLEGE TOTAL	1498	1361	1282	1146	982

* These curricula are a subset of the base programs and are utilized by students who are academically admissible and are waiting to enter the technical phase of the program or by students who are fulfilling academic requirements for program admission.

** Opticianry moved from Michigan College of Optometry to College of Allied Health Sciences beginning Fall 1999

M Health Information Technology changed to Medical Record Technology, Summer 2000

M Health Information Management changed to Medical Record Administration, Summer 2000

M Industrial & Environmental Health Management changed to Environmental Health & Safety Management, Summer 2000

ENROLLMENT BY PROGRAM FALL SEMESTER

COLLEGE	1996/97	1997/98	1998/99	1999/00	2000/01
ARTS & SCIENCES					
BIOLOGY					
Ornamental Horticulture	27	26	28	35	38
Applied Biology	71	51	45	47	48
Applied Biology/Environmental Biology Track	0	0	0	3	5
Applied Biology/Pre-Dentistry Track	15	11	17	21	16
Applied Biology/Pre-Medicine Track	21	29	35	42	53
Applied Biology/Pre-Physical Therapy Track	2	10	6	16	14
Applied Biology/Pre-Veterinary Medicine Track	9	16	18	17	12
Applied Biology/Sports Medicine Track	3	11	12	6	1
Biotechnology	38	28	26	24	29
DEPARTMENT TOTAL	186	182	187	211	216
HUMANITIES					
Applied Speech Communication AA	0	1	5	8	9
Applied Speech Communication BS	0	17	27	38	45
DEPARTMENT TOTAL	0	18	32	46	54
LANGUAGES & LITERATURE					
Intensive English Program	55	43	27	34	49
Journalism	2	1	0	0	0
Technical & Professional Communication	22	23	18	24	24
Tech & Prof Comm/Computer Information Track	0	0	0	0	1
Tech & Prof Comm/Multi Media Writing Track	0	0	0	0	1
Tech & Prof Comm/Technical Journalism Track	0	0	0	0	8
DEPARTMENT TOTAL	24	24	18	58	83
MATHEMATICS					
Actuarial Science *	7	4	5	0	0
Applied Mathematics	9	3	5	6	5
Applied Mathematics/Actuarial Science Track	0	0	0	4	8
Applied Mathematics/Computer Science Track	0	0	0	0	4
Applied Mathematics/Statistics Track	0	0	0	1	2
DEPARTMENT TOTAL	16	7	10	11	19
PHYSICAL SCIENCES					
Industrial Chemistry Technology	12	10	11	16	12
DEPARTMENT TOTAL	12	10	11	16	12

* Actuarial Science is a track for Applied Mathematics effective Fall 1999

ENROLLMENT BY PROGRAM FALL SEMESTER

COLLEGE	1996/97	1997/98	1998/99	1999/00	2000/01
ARTS & SCIENCES					
SOCIAL SCIENCES Social Work Public Administration Psychology On-Campus Total	174 0 0 174	129 11 0 140	132 21 0 153	123 32 0 155	100 45 35 180
OFF-CAMPUS Social Work Off-Campus Total	41 41	61 61	60 60	59 59	39 39
DEPARTMENT TOTAL	215	201	213	214	219
STUDENT DEVELOPMENT SERVICES Collegiate Skills ** Directed Studies **	174 171	0 0	0 0	0 0	0 0
DEPARTMENT TOTAL	345	0	0	0	0
PRE-PROF NON-SCIENCES Liberal Arts Liberal Arts/TV Production Pre-Law Pre-Public Administration Pre-Social Work Pre-Technical Communications	106 14 42 0 26 1	99 7 26 0 30 4	58 0 33 0 34 0	53 0 33 0 42 0	43 0 36 1 29 3
TOTAL	189	166	125	128	112
PRE-PROF SCIENCE Pre-Engineering Pre-Medicine Pre-Mortuary Science Pre-Optometry Pre-Pharmacy Pre-Psychology 2-Yr Pre-Psychology 4-Yr Pre-Science Pre-Veterinary Medicine	6 1 9 68 161 0 0 121 1	10 0 8 68 181 0 0 140 0	6 0 8 199 0 0 114 0	7 0 4 85 164 0 0 113 0	6 0 5 86 190 17 2 80 0
TOTAL	367	407	415	373	386
Evening College - On Campus Fast Track - On Campus Undeclared - On Campus	114 52 149	105 80 0	158 96 0	128 118 40	0 114 19
Undeclared - Off Campus	63	72	36	3	2
ON-CAMPUS TOTAL OFF-CAMPUS TOTAL	1,683 104	1,182 133	1,232 96	1,284 62	1,195 41
COLLEGE TOTAL	1,787	1,315	1,328	1,346	1,236

** Under University College beginning Winter 1997

ENROLLMENT BY PROGRAM FALL SEMESTER

COLLEGE	1996/97	1997/98	1998/99	1999/00	2000/01
BUSINESS					
ACCOUNTANCY/CIS *					
Accountancy (Public Acct Track) B.E.S.T.	0	0	1	2	0
Accountancy	107	91	88	94	0
Accountancy CIS	31	20	28	28	0
Accountancy Finance	19	23	23	17	0
Accountancy Transfer	10	5	3	1	0
Administrative Assistant	2	0	0	0	0
CIS BS	173	185	209	257	0
CIS AAS	0	0	0	0	0
CIS BS Transfer	25	15	2	2	0
CIS/Management B.E.S.T.	0	0	1	0	0
CIS Management	11	8	15	10	0
CIS Marketing	2	5	5	9	0
Computer Literacy	0	1	0	0	0
Master CIS Management Cond	1	0	0	0	0
Masters Info Sys Mgmt Conditional	3	1	1	44	0
Masters Information Systems Mgmt	2	0	0	22	0
Office Automation Systems	3	2	1	0	0
Office Automation Systems Transfer	2	0	0	0	0
Quality & Productivity Management	0	0	0	1	0
On-Campus Total	391	356	377	487	0
OFF-CAMPUS					
AS/400 Computer Programming	0	0	0	37	0
CIS BS	24	45	47	67	0
Accountancy BS	4	8	1	1	0
Accountancy Transfer	42	44	39	43	0
Masters Information Systems Mgmt	30	108	73	34	0
Masters Info Systems Mgmt Cond	36	0	43	25	0
Off-Campus Total	136	205	203	207	0
DEPARTMENT TOTAL	527	561	580	694	0

* Department reorganization effective Summer 2000

ENROLLMENT BY PROGRAM FALL SEMESTER

COLLEGE	1996/97	1997/98	1998/99	1999/00	2000/01
BUSINESS					
MANAGEMENT					
Accelerated Business	1	1	1	0	0
Business Administration	148	156	192	183	201
Business Admin Transfer	33	18	4	2	2
Finance	20	27	37	38	36
Finance Transfer	4	0	0	0	0
General Business	123	146	144	143	143
General Business Certificate	0	2	2	1	0
Human Resource Mgmt	36	27	60	58	48
Human Resource Mgmt Transfer	6	6	1	0	0
Insurance	11	12	14	10	8
Insurance/Real Estate	14	14	11	11	4
Insurance Transfer	1	0	0	0	0
Integrated Resource Management	0	0	0	0	6
International Business	41	43	34	27	37
International BusinessTransfer	1	1	0	0	0
International Business Studies Cert	1	2	0	0	0
Legal Assistant	26	29	30	37	21
Management	64	64	67	52	59
Management Transfer	10	5	2	1	0
Operations Management	2	4	3	3	0
Operations Management Transfer	1	0	0	0	0
Quantitative Business	2	2	0	0	0
Real Estate	7	5	6	7	8
Real Estate Certificate	1	0	0	0	0
Resort Management	0	0	0	3	13
Small Business Management Cert	1	0	0	0	1
Small Business Management	33	35	40	39	38
Small Business Management Trans	9	5	3	5	4
On-Campus Total	596	604	651	620	629
OFF-CAMPUS					
Business Administration	7	6	2	1	1
Business Administration Transfer	88	76	94	95	101
International Business Studies Cert	2	1	1	0	0
Off-Campus Total	97	83	97	96	102
DEPARTMENT TOTAL	693	687	748	716	731

ENROLLMENT BY PROGRAM FALL SEMESTER

COLLEGE	1996/97	1997/98	1998/99	1999/00	2000/01
BUSINESS					
MARKETING					
Advertising	59	68	79	76	86
Advertising Certificate	0	1	0	0	0
Advertising Transfer	7	3	1	1	1
Food Service Management **	62	56	56	0	0
Hospitality Management **	34	25	27	0	0
Hotel Management **	0	0	0	24	20
Marketing Cert	0	0	1	0	0
Marketing 4-Yr	82	83	106	91	136
Marketing Transfer	7	3	1	0	0
Marketing Retailing	1	0	0	0	0
Marketing Sales	30	33	39	43 0	0 0
Marketing Sales Transfer	6 10	0 15	0 35	49	59
Music Industry Management Pre-Professional Golf Management	78	54	35 41	49 37	39 37
Professional Golf Management	262	287	290	293	297
Professional Tennis Management	65	73	230 74	71	70
Public Relations	35	33	32	39	55
Public Relations Transfer	3	1	1	0	0
Restaurant & Food Industry Mgmt **	0	0	0	51	40
Retailing AAS	4	4	2	6	2
Retailing BS	14	17	16	17	5
Retailing Transfer	1	0	0	0	0
Pre-Visual Communications	0	0	0	1	0
Visual Communications AAS	84	102	106	99	121
Visual Communications BS	36	29	36	43	44
On-Campus Total	880	887	943	941	973
OFF-CAMPUS					
Advanced Studies in Global Logistics	0	0	0	8	14
Marketing Transfer	7	15	16	13	6
Marketing	0	1	1	0	0
Multimedia Production Cert	0	0	0	9	3
Visual Communications	0	5	5	0	0
Off-Campus Total	7	21	22	30	23
DEPARTMENT TOTAL	887	908	965	971	996
Undeclared - OFF CAMPUS	29	52	67	38	40
ON-CAMPUS TOTAL	1,867	1,849	1,971	2,048	2,156
OFF-CAMPUS TOTAL	269	361	389	371	328
COLLEGE TOTAL	2,136	2,210	2,360	2,419	2,484

** Hospitality Management renamed Hotel Management Fall 1999

** Food Service Management renamed Restaurant & Food Industry Management Fall 1999

ENROLLMENT BY PROGRAM FALL SEMESTER

COLLEGE	1996/97	1997/98	1998/99	1999/00	2000/01
BUSINESS					
ACCOUNTANCY/ECON/APPLIED STATS *	<u> </u>		0	0	
Accountancy (Public Acct Track) B.E.S.T.	0	0	0	0	1 88
Accountancy BS Accountancy AAS	0 0	0 0	0 0	0 0	88 4
Accountancy CIS	0	0	0	0	4 17
Accountancy Finance	0	0	0	0	12
On-Campus Total	Ő	Ő	Ő	Ő	122
OFF-CAMPUS					
Accountancy BS	0	0	0	0	5
Accountancy Transfer	0	0	0	0	41
Off-Campus Total	0	0	0	0	46
DEPARTMENT TOTAL	0	0	0	0	168
COMPUTER INFORMATION SYSTEMS *					
Computer Information Systems BS	0	0	0	0	302
Computer Information Systems AAS	0	0	0	0	6
Computer Information Systems BS Transfer	0	0	0	0	1
CIS Management	0	0	0	0	11
CIS Marketing	0	0	0	0	5
Masters Information Systems Mgmt Conditional	0	0	0	0	47
Masters Information Systems Management	0	0	0	0	59
Office Automation Systems	0	0	0	0	1
On-Campus Total	0	0	0	0	432
OFF-CAMPUS					
AS/400 Computer Programming	0	0	0	37	8
Computer Information Systems BS	24	45	47	67	69
Masters Information Systems Mgmt	30	108	73	34	29
Masters Info Systems Mgmt Cond	36	0	43	25	11
Off-Campus Total	90	153	163	163	117
DEPARTMENT TOTAL	90	153	163	163	549

* Department reorganization effective Summer 2000

ENROLLMENT BY PROGRAM FALL SEMESTER

COLLEGE	1996/97	1997/98	1998/99	1999/00	2000/01
EDUCATION					
OCCUPATIONAL EDUCATION					
Allied Health Education	8	5	7	6	3
Biology Education	39	41	48	52	46
Business Education	51	48	36	29	41
Business Edu Gen Business	1	1	0	0	0
Certification	9	17	24	12	13
Certification Graduate	0	0	0	1	0
Chemistry Education	7	6	9	9	11
Curriculum and Instruction	0	0	0	28	37
Elementary Education	0	0	0	0	110
English Education	0	71	102	129	150
Master Career/Technical Edu	14	20	15	21	21
Master Career/Tech Edu Prov	5	1	1	1	2
Mathematics Education	47	57	65	58	59
Pre-Teaching Elementary	61	65	63	87	55
Pre-Teaching Secondary	67	52	48	70	53
Science Education	2	0	0	0	0
Technical Education	13	16	13	22	31
Training in Business & Industry	2	1	2	2	2
Wage Earning Home Econ	5	4	2	3	4
On-Campus Total	331	405	435	530	638
OFF-CAMPUS					
Allied Health Education	9	7	4	4	6
Biology Education	6	4	7	6	4
Business Education	13	13	12	12	13
Certification	20	18	36	42	71
Certification Graduate	0	0	1	1	0
Chemistry Education	2	2	2	3	3
English Education	0	15	22	24	33
Master Career/Technical Edu	25	37	46	52	38
Master Career/Technical Edu Prov	0	0	0	0	1
Master Occupational Education	9	5	4	1	0
Master Occupational Edu Prov	0	0	0	1	0
Mathematics Education	0 7	10	15	11	13
Technical Education	7	8	18	19	19
Wage Earning Home Econ	3	0	4	3	6
Off-Campus Total	101	119	171	179	207
DEPARTMENT TOTAL	432	524	606	709	845

ENROLLMENT BY PROGRAM FALL SEMESTER

COLLEGE	1996/97	1997/98	1998/99	1999/00	2000/01
EDUCATION					
TELEVISION PRODUCTION Television Production	42	38	57	66	77
DEPARTMENT TOTAL	42	38	57	66	77
LEISURE STUDIES & WELLNESS Recreation Leadership & Mgmt	89	77	77	73	65
DEPARTMENT TOTAL	89	77	77	73	65
EARLY CHILDHOOD EDUCATION Child Development	61	60	58	63	54
DEPARTMENT TOTAL	61	60	58	63	54
SCHOOL OF CRIMINAL JUSTICE Criminal Justice Pre-Criminal Justice AA Master Criminal Justice Admin On-Campus Total	208 354 0 562	214 325 31 570	225 303 30 558	221 321 34 576	208 297 27 532
OFF-CAMPUS Criminal Justice Master Criminal Justice Admin Off-Campus Total	0 0 0	0 0 0	0 9 9	8 21 29	35 23 58
DEPARTMENT TOTAL	562	570	567	605	590
Undeclared - On Campus Undeclared UG - Off Campus Undeclared Grad - Off Campus	1 19 28	0 24 45	0 31 36	0 29 30	0 34 24
ON-CAMPUS TOTAL OFF-CAMPUS TOTAL	1,086 148	1,150 188	1,185 247	1,308 267	1,366 323
COLLEGE TOTAL	1,234	1,338	1,432	1,575	1,689

ENROLLMENT BY PROGRAM FALL SEMESTER

COLLEGE	1996/97	1997/98	1998/99	1999/00	2000/01
OPTOMETRY					
PROFESSIONAL O.D. Optometry	130	127	124	123	131
DEPARTMENT TOTAL	130	127	124	123	131
TECHNICAL Opticianry *	22	25	28	0	0
DEPARTMENT TOTAL	22	25	28	0	0
COLLEGE TOTAL	152	152	152	123	131

* Beginning Fall 1999 Opticianry moved to College of Allied Health Sciences

COLLEGE	1996/97	1997/98	1998/99	1999/00	2000/01
PHARMACY					
Pharmacy BS	430	413	400	397	251
Pharm D Add On* Pharm D Track In* Doctor of Pharmacy	13 7 0	14 4 0	11 16 0	8 32 0	0 0 161
COLLEGE TOTAL	450	431	427	437	412

*Beginning Fall 2000 Pharm D Add On and Pharm D Track In options became Doctor of Pharmacy

ENROLLMENT BY PROGRAM FALL SEMESTER

COLLEGE	1996/97	1997/98	1998/99	1999/00	2000/01
TECHNOLOGY					
CONSTRUCTION & FACILITIES					
Architectural Technology	88	95	87	85	78
Building Construction Technology	39	43	50	48	28
Civil Engineering Technology	14	13	11	16	11
Construction Management	124	141	160	181	212
Construction Management Transfer	2	0	0	0	0
Facilities Management	13	18	20	20	25
HVACR Engineering Technology	50	61	62	70	66
HVACR Technology	72	89	86	65	68
Pre-Architectural Technology	20	10	20	11	20
Pre-Building Construction Technology	16	19	9	7	16
Pre-Civil Engineering Technology	5	3	5	4	1
Pre-Construction Management	24	17	26	22	23
Pre-Facilities Management	1	4	2	0	1
Pre-HVACR Engineering Technology	2	1	0	1	2
Pre-HVACR Technology	36	24	18	21	18
Pre-Surveying Engineering	4	3	5	3	3
Pre-Surveying Technology	3	2	2	3	8
Surveying Engineering	80	81	80	83	82
Surveying Technology	28	17	12	12	15
On-Campus Total	621	641	655	652	677
OFF-CAMPUS					
Advanced Construction Management	0	0	0	0	2
Construction Administration Certificate	5	4	3	10	3
Construction Management	16	18	12	15	13
Facilities Management	13	5	1	1	2
Facilities Management Certificate	0	11	10	13	19
HVACR Engineering Technology	23	18	23	23	13
Off-Campus Total	57	56	49	62	52
DEPARTMENT TOTAL	678	697	704	714	729

ENROLLMENT BY PROGRAM FALL SEMESTER

COLLEGE	1996/97	1997/98	1998/99	1999/00	2000/01
TECHNOLOGY					
DESIGN, MFG & GRAPHIC ARTS					
CAD Drafting & Tool Design	0	0	0	0	9
Manufacturing Engineering Technology	51	41	43	46	50
Manufacturing Tooling Technology	62	68	58	65	60
Mechanical Engineering Technology	51	45	46	47	49
New Media Printing & Publishing	0	0	0	0	7
Plastics Engineering Technology	88	75	58	75	80
Plastics Technology	116	132	141	130	138
Pre-Manufacturing Engineer Technology	1	2	3	3	3
Pre-Manufacturing Tooling Technology	4	1	1	2	4
Pre-Mechanical Engineering Technology	10	6	7	5	10
Pre-Plastics Engineering Technology	26	16	9	2	7
Pre-Plastics Technology	34	13	17	19	7
Pre-Printing Management	0	0	0	0	1
Pre-Product Design Engineering	2	3	6	4	2
Pre-Rubber Technology	0	0	0	0	1
Pre-Technical Draft /Tool Design	4	2	5	4	2
Pre-Welding Engineering Technology	0	0	0	0	2
Pre-Welding Technology	2	0	2	1	6
Printing Management	34	34	33	34	25
Printing & Digital Graphic Imaging Technology	84	61	82	84	79
Product Design Engineering Technology	47	52	49	42	53
Rubber Engineering Technology	0	0	0	0	6
Rubber Technology	0 0	0	13	42	53
Technical Drafting & Tool Design	67	71	69	67	59
Technical Illustration	2	0	0	0	0
Welding Engineering Technology	43	43	46	55	52
Welding Technology	58	43	53	55	73
Welding Technology Certificate	0	0	1	0	1
On-Campus Total	786	708	742	782	839
	100	100	174	102	000
OFF-CAMPUS					
Manufacturing Engineering Technology	69	62	60	55	57
Plastics Engineering Technology	4	3	4	2	1
Product Design Engineering Technology	40	31	26	30	33
Quality Engineering Technology	8	7	13	6	13
Quality Technology Certificate	5	2	1	0	1
Off-Campus Total	126	105	104	93	105
DEPARTMENT TOTAL	912	813	846	875	944

ENROLLMENT BY PROGRAM FALL SEMESTER

COLLEGE	1996/97	1997/98	1998/99	1999/00	2000/01
TECHNOLOGY					
TRANSPORTATION & ELECTRONICS					
Automotive Body	42	41	50	39	37
Automotive & Heavy Equipment Management	84	66	66	79	81
Automotive Machine Technology	1	0	0	0	0
Automotive Service Technology	148	166	167	162	183
Computer Networks & Systems	17	43	60	70	64
Electrical/Electronics Engineering Technology	44	39	38	32	42
Heavy Equipment Service Engineering Technology	18	33	29	21	28
Heavy Equipment Technology	107	114	80	72	79
Industrial Electronics Technology	63	76	74	54	55
Pre-Automotive & Heavy Equipment Management	0	2	2	3	0
Pre-Automotive Service Technology	5	13	14	7	3
Pre-Computer Networks & Systems	2	8	5	15	22
Pre-Electrical/Electronics Engineering Technology	2	2	1	2	1
Pre-Heavy Equipment Service Engineering Tech	0	0	0	1	1
Pre-Heavy Equipment Technology	0	0	15	22	26
Pre-Industrial Electronics Technology	25	16	24	15	21
On-Campus Total	558	619	625	594	643
OFF-CAMPUS					
Automotive & Heavy Equipment Management	12	15	17	11	6
Electrical/Electronics Engineering Technology	10	6	1	1	0
Off-Campus Total	22	21	18	12	6
DEPARTMENT TOTAL	580	640	643	606	649
UNDECLARED OFF-CAMPUS	68	54	41	29	34
ON-CAMPUS TOTAL OFF-CAMPUS TOTAL COLLEGE TOTAL	1965 273 2238	1968 236 2204	2022 212 2234	2028 196 2224	2159 197 2356

ENROLLMENT BY PROGRAM FALL SEMESTER

COLLEGE	1996/97	1997/98	1998/99	1999/00	2000/01
UNIVERSITY COLLEGE					
DEVELOPMENTAL PROG & CURRICULUM					
Career Exploration	0	220	161	224	285
Collegiate Skills	0	115	125	81	72
Directed Studies	0	124	150	93	100
UNDECLARED	0	0	0	0	100
DEPARTMENT TOTAL	0	459	436	398	557
COLLEGE TOTAL	0	459	436	398	557

Average HSGPA and ACT Scores Fall 1996 - 2000

	<u>1996</u>	<u>1997</u>	<u>1998</u>	<u>1999</u>	<u>2000</u>
High School GPA	2.70	2.80	2.82	2.85	2.89
ACT Composite: English: Math: Reading: Sci. Reasoning:	18.4 17.1 18.1 18.6 19.5	19.2 17.9 19.0 19.3 20.2	19.0 17.8 19.0 19.9 19.0	19.2 17.9 19.1 19.2 19.9	19.4 18.1 19.4 19.5 20.3

Degrees

DEGREES CONFERRED BY PROGRAM

ACADEMIC YEAR (SUMMER, FALL, WINTER SEMESTERS)

	199			1999-00							
	CERT AS		MS	CERT	1998 AS		мѕ	CERT			MS
ALLIED HEALTH SCIENCES											
ALLIED DENTAL											
Dental Hygiene	55				62				50		
Dental Technician	<u>12</u>				<u>6</u>				<u>2</u>		
TOTAL	67				68				52		
ENVIRONMENTAL/CLINICAL SCIENCE											
Indust & Environmental Health Mgmt		32				22				13	
Medical Laboratory Technology	17				11				10		
Medical Technology		<u>26</u>				<u>19</u>				<u>20</u>	
TOTAL	17	58			11	41			10	33	
HEALTH MANAGEMENT											
Health Care Systems Administration		32				38				24	
Health Information Management		18				14				8	
Health Information Technology	24				25				16		
Medical Record Administration									_	4	
Medical Record Technology									<u>7</u>		
TOTAL	24	50			25	52			23	36	
HOSPITAL RELATED											
Nuclear Medicine Technology	21	10			18	12			17	13	
Radiography	50				49				58		
Respiratory Care	<u>14</u>				<u>17</u>				<u>15</u>		
TOTAL	85	10			84	12			90	13	
NURSING											
Nursing	<u>49</u>	<u>53</u>			<u>59</u>	<u>62</u>			<u>33</u>	<u>52</u>	
TOTAL	49	53			59	62			33	52	
COLLEGE TOTAL	242	171			247	167			208	134	

DEGREES CONFERRED BY PROGRAM

ACADEMIC YEAR (SUMMER, FALL, WINTER SEMESTERS)

	1997	7-98	19	98-99	1999-00				
	CERT AS			S BS MS	CERT AS				
ARTS & SCIENCES									
BIOLOGICAL SCIENCES									
Applied Biology		31		27		23			
Biotechnology Ornamental Horticulture	Q	9	11	7	٥	3			
TOTAL	<u>8</u> 8	40	<u>11</u> 11	34	<u>9</u> 9	26			
PRE-PROF NON-SCIENCE									
Liberal Arts	16		28	3	13				
Pre-Law	<u>3</u>			-		_			
TOTAL	19		28	3	13				
PRE-PROF SCIENCE	<u>_</u>								
Pre-Dentistry Pre-Optometry	2 5		3						
Pre-Pharmacy	9		10						
Pre-Science	<u>7</u>		3		<u>33</u>				
TOTAL	23		16	6	33				
HUMANITIES									
Applied Speech Communication	<u>6</u> 6			<u>8</u> 8	<u>4</u> 4	<u>7</u> 7			
TOTAL	6			8	4	7			
LANGUAGE & LITERATURE									
Journalism Technical & Professional Communication	3	5	1			5			
TOTAL	3	<u>5</u> 5	1	<u>2</u> 2		<u>5</u> 5			
MATHEMATICS									
Actuarial Science		2							
Applied Mathematics						2			
Applied Mathematics/Statistics		_				<u>2</u> 4			
TOTAL		2				4			
PHYSICAL SCIENCES									
Industrial Chemistry Technology	<u>12</u> 12		<u>8</u> 8		<u>12</u> 12				
TOTAL	12		0		12				
SOCIAL SCIENCES									
Public Administration Social Work		12		2		4			
TOTAL		<u>42</u> 42		<u>33</u> 35		<u>42</u> 46			
COLLEGE TOTAL	71	89	64	1 79	71	88			

DEGREES CONFERRED BY PROGRAM

ACADEMIC YEAR (SUMMER, FALL, WINTER SEMESTERS)

	1997-98						1998	-00		1999-00				
	CERT			MS		CERT			мѕ	CERT			MS	
BUSINESS	0LICI	7.0	50	me		U LINI		20	me	0LIT	10	50	me	
ACCOUNTANCY/CIS														
Accountancy			42					30				32		
Accountancy/Finance			3					5				1		
Accountancy/CIS			3					2				2		
AS/400 Computer Programming			-			8		_		12				
Computer Info Systems			36			-		52				40		
Computer Info Systems/Management												1		
Computer Info Systems/Marketing								3				1		
Computer Literacy	1									3				
Executive Secretary							1							
Information Systems Management				74					52				39	
Midrange Computer						1								
Office Automation Systems			3											
Quality Improvement for Managers	<u>2</u>					<u>2</u>				<u>2</u>				
TOTAL	3		87	74		11	1	92	52	17		77	39	
MANAGEMENT														
Accelerated Business								1						
Business Administration			80					73				82		
Diversified Business											1			
Finance			7					6				10		
General Business		29					33				20			
Human Resource Management			14					9				6		
Insurance			4					4		1		3		
Insurance/Real Estate			4					2				1		
International Business	5		7			5		4		8		5		
Legal Assistant		8					6				7			
Management			10					8				6		
Operations Management			3					3						
Quantitative Business			1											
Real Estate	2	2				1	3			1	1			
Small Business Management	4		6			4		5		4		5		
Supervision	<u>3</u>													
TOTAL	14	39	136			10	42	115		14	29	118		

DEGREES CONFERRED BY PROGRAM

ACADEMIC YEAR (SUMMER, FALL, WINTER SEMESTERS)

	1997-98				1998-99						1999	-00	
	CERT	AS	BS M	s	CERT	AS	BS	MS	0	CERT	AS	BS	MS
BUSINESS													
MARKETING													
Advanced Studies in Global Logistics					1					5			
Advertising			18				8					24	
Direct Marketing	1				10					13			
Food Service Management		13				15							
Hospitality Management			19				7					1	
Hotel Management												6	
Marketing			17		4		24			1		17	
Marketing/PGM			56				46					48	
Marketing/PTM			16				9					6	
Marketing Research										1			
Marketing/Sales			9		1		11					10	
Multimedia Production	3				5					9			
Music Industry Management			1				1					4	
Public Relations			5				6					2	
Restaurant & Food Industry Managemer	nt										15		
Retailing	18	2	1		13	1						5	
Visual Communication		<u>12</u>	<u>12</u>			<u>17</u>	<u>8</u>				<u>23</u>	<u>19</u>	
TOTAL	22	27	154		34	33	120			29	38	142	
COLLEGE TOTAL	39	66	377 74	1	55	76	327	52		60	67	337	39

DEGREES CONFERRED BY PROGRAM

ACADEMIC YEAR (SUMMER, FALL, WINTER SEMESTERS)

	1997-98					1998	8-99		1999-00				
	CERT	AS	BS	MS	CERT	AS	BS	MS	CERT	AS	BS	MS	
EDUCATION													
CHILD DEVELOPMENT													
Child Development		<u>17</u>				<u>13</u>				<u>22</u>			
TOTAL		17				13				22			
CRIMINAL JUSTICE													
Criminal Justice Administration								3				13	
Criminal Justice			102				92				102		
Forensics Science					1								
Pre-Criminal Justice		<u>84</u>				<u>83</u>				<u>83</u>			
TOTAL		84	102		1	83	92	3		83	102	13	
LEISURE STUDIES & WELLNESS													
Recreation Leadership & Management			<u>17</u>				<u>20</u>				<u>18</u>		
TOTAL			17				20				18		
OCCUPATIONAL EDUCATION													
Allied Health Education			4				2				1		
Biology Education			3				6				7		
Business Education			16				9				6		
Career & Technical Education				23				28				28	
Chemistry Education											1		
Curriculum & Instruction												1	
English Education			1				13				18		
Mathematics Education			10				8				14		
Pre-Teach Elementary		6				3				2			
Pre-Teach Secondary		5				5				13			
Technical Education			10				7				9		
Training in Business & Industry Education			1								1		
Wage Earning Home Economics Education			<u>1</u>				<u>4</u>						
TOTAL		11	46	23		8	49	28		15	57	29	
TELEVISION PRODUCTION													
Television Production			<u>19</u>				<u>11</u>				<u>7</u>		
TOTAL			19				11				7		
COLLEGE TOTAL		112	404	23	1	104					184	40	

DEGREES CONFERRED BY PROGRAM

ACADEMIC YEAR (SUMMER, FALL, WINTER SEMESTERS)

	1997-98				8-99		1999-00					
	CERT	AS	BS	OD	CERT	AS	BS	OD	CERT	AS	BS	OD
OPTOMETRY												
Opticianry		9				7				11		
Optometry				34				32				27
Visual Science			<u>20</u>	_			<u>9</u>				<u>13</u>	
COLLEGE TOTAL		9	20	34		7	9	32		11	13	27

DEGREES CONFERRED BY PROGRAM

ACADEMIC YEAR (SUMMER, FALL, WINTER SEMESTERS)

	1997-98			1998-99				1999-00				
	Pharm			Pharm							Pharm	
	CERT	AS	BS	D	CER	T AS	BS	D	CERT	AS	BS	D
PHARMACY												
Pharmacy			127	6			116	9			125	17
COLLEGE TOTAL			127	6			116	9			125	17

DEGREES CONFERRED BY PROGRAM

ACADEMIC YEAR (SUMMER, FALL, WINTER SEMESTERS)

	1997-98				1998-99					1999-00				
	CERT	AS	BS	мs		CERT	AS	BS	MS		CERT	AS	BS	MS
TECHNOLOGY														
CONSTRUCTION & FACILITIES														
Advanced Construction Management						2								
Architectural Technology		28					27					14		
Building Construction Technology		9					27					39		
Civil Engineering Technology		4					9					6		
Construction Administration	9										11			
Construction Management			30					26					31	
Facilities Management	9		15			19		12			11		9	
Field Engineering	4					1					1			
Geographic Information						12					7			
HVACR Engineering Technology			31					22					32	
HVACR Technology		32					39					22		
Project Management	1													
Surveying Engineering			21					23					20	
Surveying Technology		<u>3</u>					<u>3</u>					<u>5</u>		
TOTAL	23	76	97			34	105	83			30	86	92	
DESIGN, MFG & GRAPHIC ARTS														
Manufacturing Tooling Technology		20					15					15		
Manufacturing Engineering Technology			16					31					22	
Mechanical Engineering Technology		11					13					18		
Plastics Engineering Technology			55					46					48	
Plastics Technology		49					55					53		
Printing Management			17					14					15	
Printing & Digital Graphic Imaging		13					20					18		
Product Design Engineering Technology			36					23					23	
Quality Engineering Technology													3	
Quality Technology	14					4					11			
Rubber Technology												4		
Technical Drafting & Tool Design		27					25					18		
Technical Illustration		1					2							
Welding Engineering Technology			22					18					28	
Welding Technology		<u>22</u>					<u>10</u>					<u>22</u>		
TOTAL	14	143	146			4	140	132			11	148	139	

DEGREES CONFERRED BY PROGRAM

ACADEMIC YEAR (SUMMER, FALL, WINTER SEMESTERS)

	1997-98				1998-99				1999-00				
	CERT	AS	BS	MS	CER	T A	S I	BS	MS	CERT	AS	BS	MS
TECHNOLOGY													
TRANSPORTATION & ELECTRONICS													
Automotive Body		15				1;	3				15		
Automotive & Heavy Equipment Manageme	ent		33					24				43	
Automotive Machine Technology											1		
Automotive Service Technology		52				3	9				52		
Computer Networks & Systems			3					2				5	
Electrical/Electronics Engineering			24					16				17	
Electrical Power Generation	6				2								
Heavy Equipment Service			10					13				9	
Heavy Equipment Technology		26				3	3				24		
Industrial Electronics Technology		11				1	1				18		
Performance Machining										17			
Performance Motorsports										<u>12</u>			
TOTAL	6	104	70		2	9	6	55		29	110	74	
COLLEGE TOTAL	43	323	313		40	34	1 2	270		70	344	305	

DEGREES CONFERRED AT FERRIS STATE UNIVERSITY

ACADEMIC YEAR (SUMMER, FALL, WINTER SEMESTERS)

	CERT	ASSOCIATE	BACHELOR	MASTERS	DOCTORATE	TOTAL
1987 - 1988	3	1,040	1,521	20	35	2,619
1988 - 1989	2	1,040	1,559	32	30	2,663
1989 - 1990	6	1,177	1,721	27	33	2,964
1990 - 1991	9	1,107	1,662	31	33	2,842
1991 - 1992	13	1,156	1,790	36	36	3,031
1992 - 1993	7	1,295	1,898	38	35	3,273
1993 - 1994	8	975	1,789	27	36	2,835
1994 - 1995	11	948	1,661	34	40	2,694
1995 - 1996	53	860	1,438	40	35	2,426
1996 - 1997	71	786	1,328	43	41	2,269
1997 - 1998	82	823	1,281	97	40	2,323
1998 - 1999	96	839	1,140	83	41	2,199
1999 - 2000	130	821	1,186	81	44	2,262

DEGREES/PROGRAMS

FERRIS STATE UNIVERSITY APPROVED PROGRAMS

AFFROVED FROGRAMIS					
PROGRAM NAMES	COLLEGE	DEPARTMENT	DEGREE		
Bachelor of Integrative Studies	ACAD		BS		
Dental Hygiene	AHS	Nursing & Dental Hygiene	AAS		
Medical Record Administration	AHS	Health Management	BS		
Medical Record Technology	AHS	Health Management	AAS		
Health Care Systems Administration	AHS	Health Management	BS		
Indust & Environmental HIth Mgmt/Gen Environ HIth opt	AHS	Health Management	BS		
Indust & Environmental HIth Mgmt/Haz Waste Mgmt opt	AHS	Health Management	BS		
Indust & Environmental HIth Mgmt/Indust Hygiene opt	AHS	Health Management	BS		
Indust & Environmental HIth Mgmt/Indust Safety opt	AHS	Health Management	BS		
Medical Laboratory Technology	AHS	Health Related	AAS		
Medical Technology (Career Mobility)	AHS	Health Related	BS		
Medical Technology (Integrated)	AHS	Health Related	BS		
Nuclear Medicine Technology	AHS	Health Related	AAS		
Nuclear Medicine Technology	AHS	Health Related	BS		
Nursing	AHS	Nursing & Dental Hygiene	AAS		
Nursing	AHS	Nursing & Dental Hygiene	BSN		
Opticianry	AHS	Health Related	AAS		
Radiography	AHS	Health Related	AAS		
Respiratory Care	AHS	Health Related	AAS		
Applied Biology	A/S	Biological Sciences	BS		
Applied Biology/Environmental Biology track	A/S	Biological Sciences	BS		
Applied Biology/Pre-Dentistry track	A/S	Biological Sciences	BS		
Applied Biology/Pre-Medicine track	A/S	Biological Sciences	BS		
Applied Biology/Pre-Physical Therapy track	A/S	Biological Sciences	BS		
Applied Biology/Pre-Veterinary Medicine track	A/S	Biological Sciences	BS		
Applied Biology/Sports Medicine track	A/S	Biological Sciences	BS		
Applied Speech Communication	A/S	Humanities	AA		
Applied Speech Communication	A/S	Humanities	BS		
Applied Mathematics	A/S	Mathematics	BS		
Applied Mathematics/Actuarial Science track	A/S	Mathematics	BS		
Applied Mathematics/Computer Science track	A/S	Mathematics	BS		
Applied Math/Operations Research track	A/S	Mathematics	BS		
Applied Math/Statistics track	A/S	Mathematics	BS		
Biotechnology	A/S	Biological Sciences	BS		
French Culture	A/S	Language and Literature	CERT		
Industrial Chemistry Technology	A/S	Physical Sciences	AAS		
Liberal Arts	A/S		AA		
Ornamental Horticulture Technology	A/S	Biological Sciences	AAS		

DEGREES/PROGRAMS

FERRIS STATE UNIVERSITY APPROVED PROGRAMS COLLEGE DEPARTMENT PROGRAM NAMES DEGREE Pharmaceutical Chemical Technical A/S Physical Sciences CERT A/S Pre-Engineering AS A/S AA Pre-Law A/S AS Pre-Mortuary Science A/S AS Pre-Optometry A/S AS Pre-Pharmacy A/S AS Pre-Science Mathematics A/S BS Psychology Social Sciences A/S **Public Administration** Social Sciences BS A/S Social Work Social Sciences BSW A/S BS Technical and Professional Communication Language and Literature BUS Accounting Accountancy/Econ/Applied Stats AAS BUS BS Accountancy/Cost/Managerial track Accountancy/Econ/Applied Stats BUS BS Accountancy/Professionally Directed track Accountancy/Econ/Applied Stats BUS BS Accountancy/Public Accounting track Accountancy/Econ/Applied Stats BUS BS Accountancy/Computer Information Systems Computer Information Systems BUS BS Accountancy/Finance Accountancy/Econ/Applied Stats BUS BS Advertising Marketing BUS CERT Advertising Marketing BUS CERT AS/400 Programming Computer Information Systems BUS BS **Business Administration** Management BUS Computer Information Systems AAS **Computer Information Systems Computer Information Systems** BUS Computer Information Systems BS BUS BS Computer Information Systems Computer Information Systems/Management BUS Computer Information Systems/Marketing Computer Information Systems BS BUS CERT Computer Literacy Computer Information Systems BUS CERT **Direct Marketing** Marketing BUS BS Finance Management BUS AAS General Business Management **Global Logistics** BUS Management CERT BUS BS Hotel Management Marketing BUS CERT Hotel Management Marketing BUS BS Human Resource Management Management BUS MS Computer Information Systems Information Systems Mgmt/Info Systems emphasis BUS MS Information Systems Mgmt/Quality Improv emphasis Computer Information Systems BUS Insurance Management BS Insurance BUS Management CERT Insurance/Real Estate BUS Management BS

FERRIS STATE UNIVERSITY APPROVED PROGRAMS

AFFROVED FROGRAMIS					
PROGRAM NAMES	COLLEGE	DEPARTMENT	DEGREE		
International Business	BUS	Management	BS		
International Business	BUS	Management	CERT		
Investment Analysis	BUS	Management	CERT		
Legal Assistant	BUS	Management	AAS		
Mainframe Computer Programming	BUS	Computer Information Systems	CERT		
Management	BUS	Management	BS		
Manufacturing Operations Management	BUS	Management	CERT		
Marketing	BUS	Marketing	BS		
Marketing	BUS	Marketing	CERT		
Marketing/Music Industry Management	BUS	Marketing	BS		
Marketing/Professional Golf Management	BUS	Marketing	BS		
Marketing/Professional Tennis Management	BUS	Marketing	BS		
Marketing Research	BUS	Marketing	CERT		
Marketing/Sales	BUS	Marketing	BS		
Marketing/Sales	BUS	Marketing	CERT		
Midrange Computer	BUS	Computer Information Systems	CERT		
Multimedia Production	BUS	Marketing	CERT		
Operations Management	BUS	Management	BS		
Public Relations	BUS	Marketing	BS		
Public Relations	BUS	Marketing	CERT		
Quality & Productivity Management	BUS	Computer Information Systems	BS		
Quality Improvement for Managers	BUS	Computer Information Systems	CERT		
Real Estate	BUS	Management	AAS		
Real Estate	BUS	Management	CERT		
Resort Management	BUS	Marketing	BS		
Restaurant & Food Industry Management	BUS	Marketing	AAS		
Restaurant & Food Industry Management	BUS	Marketing	CERT		
Retailing	BUS	Marketing	CERT		
Small Business Management	BUS	Management	BS		
Small Business Management	BUS	Management	CERT		
Visual Communication	BUS	Marketing	AAS		
Visual Communication	BUS	Marketing	BS		
Allied Health Education	EDU	Occupational Education	BS		
Athletic Coaching	EDU	Leisure Studies & Wellness	CERT		
Biology Education	EDU	Occupational Education	BS		
Business Education/Mktg/Distributive Education	EDU	Occupational Education	BS		
Business Education/General Business	EDU	Occupational Education	BS		
Career & Technical Education/Administrative Cert option	EDU	Occupational Education	MS		
Career & Technical Education/Instructor option	EDU	Occupational Education	MS		

FERRIS STATE UNIVERSITY APPROVED PROGRAMS

APPROVED PROGRAMS					
PROGRAM NAMES	COLLEGE	DEPARTMENT	DEGREE		
Career & Technical Education/Educational Tech option	EDU	Occupational Education	MS		
Career & Technical Education/Human Resourcs Dev option	EDU	Occupational Education	MS		
Career & Technical Education/Postsecondary Admin option	EDU	Occupational Education	MS		
Chemistry Education	EDU	Occupational Education	BS		
Child Development	EDU	Child Development	AAS		
Criminal Justice/Corrections option	EDU	Criminal Justice	BS		
Criminal Justice/Generalist option	EDU	Criminal Justice	BS		
Criminal Justice/Law Enforcement option	EDU	Criminal Justice	BS		
Criminal Justice Administration	EDU	Criminal Justice	MS		
Elementary Education	EDU	Occupational Education	BS		
English Education	EDU	Occupational Education	BS		
Forensics Sciences/Clinical Crime Investigation	EDU	Criminal Justice	CERT		
Master of Education/Curriculum & Instruction/Secondary Cert opt	EDU	Occupational Education	MS		
Master of Education/Curriculum & Instruction/Subject Area opt	EDU	Occupational Education	MS		
Mathematics Education	EDU	Occupational Education	BS		
Pre-Criminal Justice	EDU	Criminal Justice	AA		
Pre-Teaching Elementary	EDU	Occupational Education	AA		
Pre-Teaching Secondary	EDU	Occupational Education	AA		
Recreation Leadership & Management/Corp Fitness track	EDU	Leisure Studies & Wellness	BS		
Recreation Leadership & Management/Leisure Serv Prog track	EDU	Leisure Studies & Wellness	BS		
Recreation Leadership & Management/Outdoor/Adv Edu track	EDU	Leisure Studies & Wellness	BS		
Recreation Leadership & Managent/Sports Management track	EDU	Leisure Studies & Wellness	BS		
Technical Education	EDU	Occupational Education	BS		
Television Production	EDU	Television Production	BS		
Training in Business and Industry	EDU	Occupational Education	BS		
Wage Earning Home Economics Education	EDU	Occupational Education	BS		
Optometry	OPT	Optometry	OD		
Visual Science	OPT	Optometry	BS		
Pharmacy	PHR	Pharmacy	BS		
Doctor of Pharmacy	PHR	Pharmacy	Pharm.D.		
Architectural Technology	TEC	Construction & Facilities	AAS		
Automotive and Heavy Equipment Management	TEC	Transportation & Electronics	BS		
Automotive Body	TEC	Transportation & Electronics	AAS		
Automotive Engineering Technology	TEC	Transportation & Electronics	BS		
Automotive Service Technology	TEC	Transportation & Electronics	AAS		
Automotive Service Technology (Chrys Apprentice Program)	TEC	Transportation & Electronics	AAS		
Automotive Service Technology (Ford ASSET)	TEC	Transportation & Electronics	AAS		
Automotive Service Technology (General Motors ASEP)	TEC	Transportation & Electronics	AAS		
Building Construction Technology	TEC	Construction & Facilities	AAS		
CAD Drafting & Tool Design Technology	TEC	Design, Mfg & Graphic Arts	AAS		

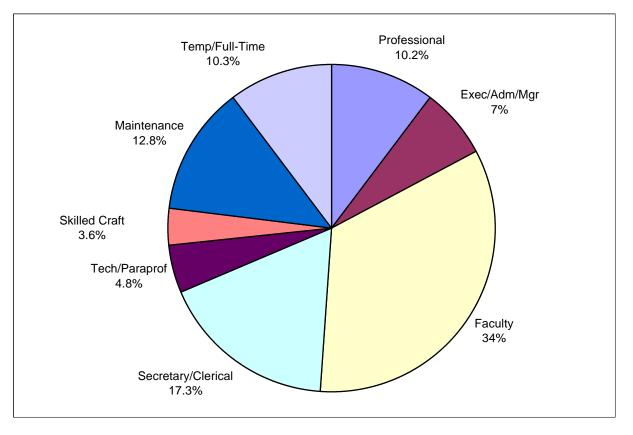
DEGREES/PROGRAMS

FERRIS STATE UNIVERSITY APPROVED PROGRAMS

APPROVED PROGRAMS					
PROGRAM NAMES	COLLEGE	DEPARTMENT	DEGREE		
Civil Engineering Technology	TEC	Construction & Facilities	AAS		
Computer Networks & Systems/Communications	TEC	Transportation & Electronics	BS		
Computer Networks & Systems/Embedded Systems	TEC	Transportation & Electronics	BS		
Computer Networks & Systems/Industrial Automation	TEC	Transportation & Electronics	BS		
Computer Networks & Systems/Information Systems	TEC	Transportation & Electronics	BS		
Construction Administration	TEC	Construction & Facilities	CERT		
Construction Management	TEC	Construction & Facilities	BS		
Construction Management/Highway/Bridge track	TEC	Construction & Facilities	BS		
Construction Management/Comm/Indust Bldg track	TEC	Construction & Facilities	BS		
Customer Energy Specialist	TEC	Transportation & Electronics	CERT		
Electrical/Electronics Eng Tech/Indust Automation track	TEC	Transportation & Electronics	BS		
Electrical/Electronics Eng Tech//Communications track	TEC	Transportation & Electronics	BS		
Electrical/Electronics Eng Tech/Digital track	TEC	Transportation & Electronics	BS		
Facilities Management	TEC	Construction & Facilities	BS		
Field Engineering	TEC	Construction & Facilities	CERT		
Geographic Information System	TEC	Construction & Facilities	CERT		
Heavy Equipment Serv Engr Tech/Maint & Repair opt	TEC	Transportation & Electronics	BS		
Heavy Equipment Service Engr Tech/Mfg option	TEC	Transportation & Electronics	BS		
Heavy Equipment Technology	TEC	Transportation & Electronics	AAS		
HVACR Engineering Technology	TEC	Construction & Facilities	BS		
HVACR Technology	TEC	Construction & Facilities	AAS		
Industrial Electronics Technology	TEC	Transportation & Electronics	AAS		
Komatsu Equipment	TEC	Transportation & Electronics	CERT		
Manufacturing Engineering Technology	TEC	Design, Mfg & Graphic Arts	BS		
Manufacturing Tooling Technology	TEC	Design, Mfg & Graphic Arts	AAS		
Mechanical Engineering Technology	TEC	Design, Mfg & Graphic Arts	AAS		
Mechanical Engineering Technology	TEC	Design, Mfg & Graphic Arts	BS		
New Media Printing & Publishing	TEC	Design, Mfg & Graphic Arts	AAS		
Performance Machining	TEC	Transportation & Electronics	CERT		
Plastics Engineering Technology	TEC	Design, Mfg & Graphic Arts	BS		
Plastics Technology	TEC	Design, Mfg & Graphic Arts	AAS		
Printing Management	TEC	Design, Mfg & Graphic Arts	BS		
Printing & Digital Graphic Imaging Technology	TEC	Design, Mfg & Graphic Arts	AAS		
Product Design Engineering Technology	TEC	Design, Mfg & Graphic Arts	BS		
Project Management	TEC	Construction & Facilities	CERT		
Quality Engineering Technology	TEC	Design, Mfg & Graphic Arts	BS		
Quality Technology	TEC	Design, Mfg & Graphic Arts	CERT		
Rubber Engineering Technology	TEC	Design, Mfg & Graphic Arts	BS		
Rubber Technology	TEC	Design, Mfg & Graphic Arts	AAS		
Surveying Engineering	TEC	Construction & Facilities	BS		
Surveying Technology	TEC	Construction & Facilities	AAS		
Welding Engineering Technology	TEC	Design, Mfg & Graphic Arts	BS		
Welding Technology	TEC	Design, Mfg & Graphic Arts	AAS		

Faculty/Staff

UNIVERSITY STAFF BY JOB CATEGORY AND SEX FALL 2000

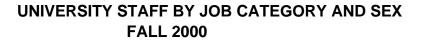


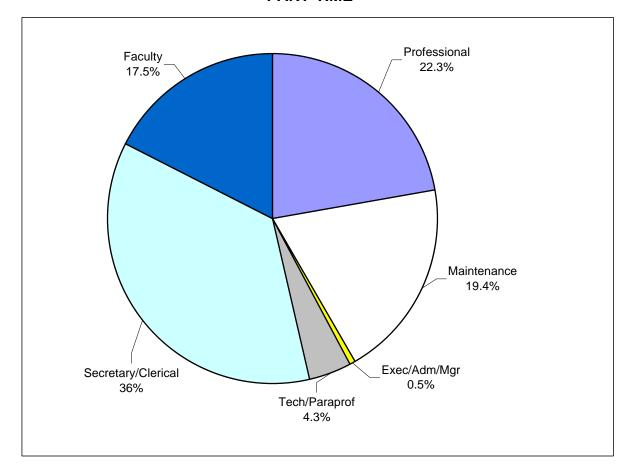
FULL-TIME

JOB <u>CATEGORY</u>	MALE <u>NUMBER</u>	PERCENT	FEMALE <u>NUMBER</u>	PERCENT	TOTAL <u>NUMBER</u>	PERCENT
Professional	77	53.5%	67	46.5%	144	10.2%
Exec/Adm/Mgr	66	66.7%	33	33.3%	99	7.0%
Faculty	342	71.3%	138	28.8%	480	34.0%
Secretary/Clerical	3	1.2%	241	98.8%	244	17.3%
Tech/Paraprof	37	54.4%	31	45.6%	68	4.8%
Skilled Craft	50	98.0%	1	2.0%	51	3.6%
Maintenance	83	46.1%	97	53.9%	180	12.8%
Temporary Full-Time	71	49.0%	74	51.0%	145	10.3%
TOTAL	729	51.7%	682	48.3%	1,411	100%

Source: Office of Human Resource Development

FACULTY/STAFF



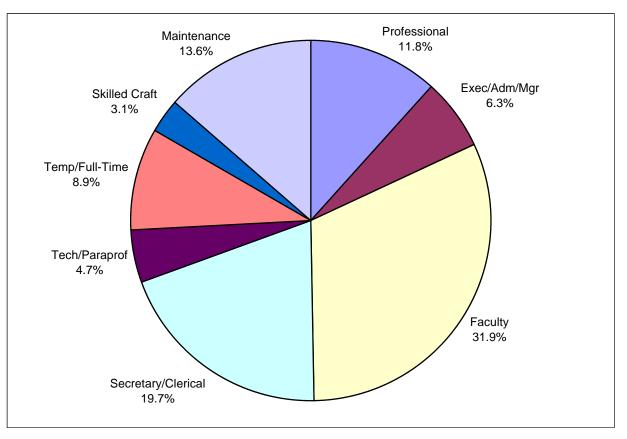


PART-TIME

JOB <u>CATEGORY</u>	MALE <u>NUMBER</u>	PERCENT	FEMALE <u>NUMBER</u>	PERCENT	TOTAL <u>NUMBER</u>	PERCENT
Professional	21	44.7%	26	55.3%	47	22.3%
Exec/Adm/Mgr	1	100.0%	0	0.0%	1	0.5%
Faculty	23	62.2%	14	37.8%	37	17.5%
Secretary/Clerical	7	9.2%	69	90.8%	76	36.0%
Tech/Paraprof	7	77.8%	2	22.2%	9	4.3%
Skilled Craft	0	0.0%	0	0.0%	0	0.0%
Maintenance	20	48.8%	21	51.2%	41	19.4%
TOTAL	79	37.4%	132	62.6%	211	100.0%

Source: Office of Human Resource Development

UNIVERSITY STAFF BY JOB CATEGORY AND SEX FALL 2000



TOTAL

JOB	MALE		FEMALE		TOTAL	
<u>CATEGORY</u>	NUMBER	PERCENT	<u>NUMBER</u>	PERCENT	<u>NUMBER</u>	PERCENT
Professional	98	51.3%	93	48.7%	191	11.8%
Exec/Adm/Mgr	67	67.0%	33	33.0%	100	6.3%
Faculty	365	70.6%	152	29.4%	517	31.9%
Secretary/Clerical	10	3.1%	310	96.9%	320	19.7%
Tech/Paraprof	44	57.1%	33	42.9%	77	4.7%
Skilled Craft	50	98.0%	1	2.0%	51	3.1%
Maintenance	103	46.6%	118	53.4%	221	13.6%
Temporary Full-Time	71	49.0%	74	51.0%	145	8.9%
TOTAL	808	49.8%	814	50.2%	1,622	100%

Source: Office of Human Resource Development

FACULTY/STAFF

WORK FORCE ANALYSIS SUMMARY DECEMBER 2000

	<u>Female</u>	Male	<u>Total</u>
American Indian/Native Alaskan	3	5	8
Asian or Pacific Islander	8	16	24
Black	12	20	32
Hispanic	6	6	12
White	756	730	1486
Total	785	777	1562

Source: Affirmative Action

FACULTY/STAFF

DISTINGUISHED TEACHER AWARDS

The Ferris State University Academic Senate oversees the selection of the Distinguished Teacher Awards. Teachers receiving this award have been nominated by their peers based on the following criteria: Teaching excellence; participation in professional development activities; interest in students outside the classroom/laboratory; and exhibiting distinction as a member of the university community.

YEAR	RECIPIENT	COLLEGE	YEAR	RECIPIENT	COLLEGE
1963	Ralph E. Patullo	Arts & Sciences	1988	Robert C. Ferguson	Arts & Sciences
1964	June B. Carr	Arts & Sciences	1988	Garth S. McHattie	Education
1965	Marguerite Jeserich	Arts & Sciences	1989	Mark A. Curtis	Technology
1966	George Wells	Arts & Sciences	1989	James D. Maas	Business
1967	Garnet Zimmerman	Technology	1990	Dr. Marilyn Keigley	Business
1968	Karlis Kazerovskis	Pharmacy	1990	Christine Towner	Allied Health
1969	Frank Karas	Arts & Sciences	1991	Dr. Roxanne M. Cullen	Arts & Sciences
1970	Robert K. Harry	Arts & Sciences	1991	Gary C. Horn	Arts & Sciences
1971	Kenneth O. McManis	Arts & Sciences	1992	Bruce L. Beetley	Arts & Sciences
1972	George N. Holcomb	Pharmacy	1992	John H. Landis	Allied Health Sciences
1973	Richard Hunter	Allied Health	1993	Doug Fonner	Arts & Sciences
1974	Roger F. Kennedy	Technology	1993	Terry Nerbonne	Education
1975	Everett J. Nienhouse	Arts & Sciences	1994	Fred Lovgren	Business
1976	Barbara Sengelaub	Allied Health	1994	Edward Stuart	Technology
1977	Max T. Yeley	Technology	1995	Maude Bigford	Arts & Sciences
1978	Richard L. Shaw	Technology	1995	Judy Schottle	Allied Health Sciences
1979	Joseph J. Mitala	Pharmacy	1996	Michael Keating	MI College of Opt. at F.S.U.
1980	Sidney P. Sytsma	Business	1996	Caroline Stern	Arts & Sciences
1981	Richard A. Santer	Arts & Sciences	1997	Dr. J. Randall Vance	MI College of Opt. at F.S.U.
1982	Michael D. Ells	Allied Health	1998	Dr. Walt Hoeksema	Arts & Sciences
1982	Neill H. Nutter	Arts & Sciences	1998	Mitchell LeClaire	Technology
1983	Herbert L. Carson	Arts & Sciences	1999	Maryanne Heidemann	Arts & Sciences
1984	Robert E. Friar	Arts & Sciences	1999	James (Ted) Walker	Arts & Sciences
1984	Newell H. Johnson	Technology	2000	Daniel E. Noren	Arts & Sciences
1985	Julia H. Bonkowski	Allied Health	2000	Richard J. Pisacreta	Arts & Sciences
1985	James P. Lehnert	Arts & Sciences			
1986	Ada Lou Carson	Arts & Sciences			
1987	Michael C. Cooper	Business			

Source: Academic Senate

Rose Ann Swartz

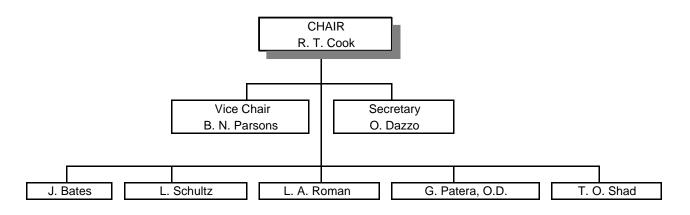
Business

1987

Organizational Charts

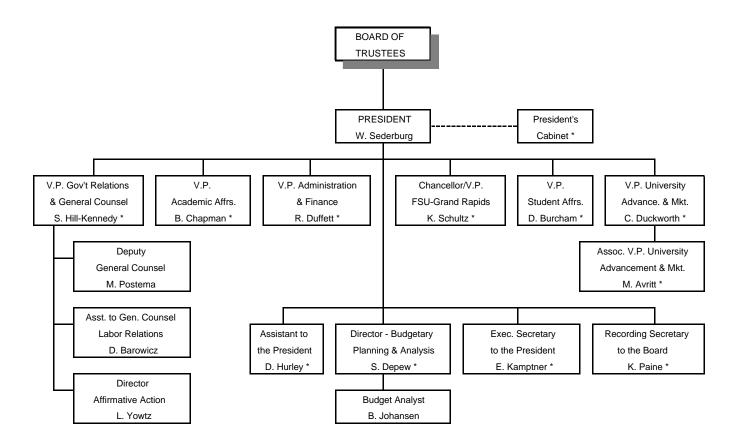
FERRIS STATE UNIVERSITY

BOARD OF TRUSTEES



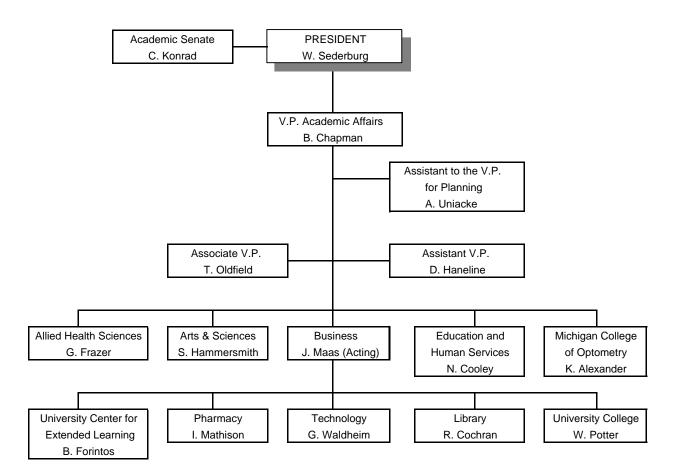
FERRIS STATE UNIVERSITY

BOARD OF TRUSTEES/EXECUTIVE DIVISION



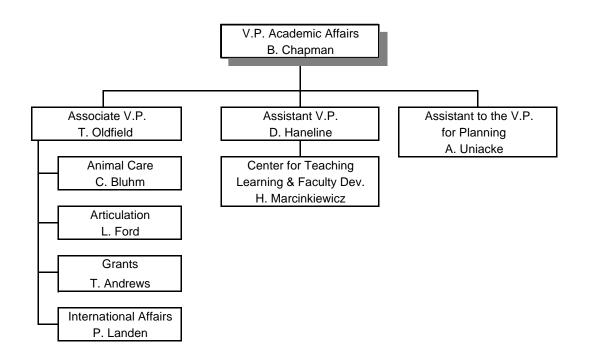
* Cabinet Members

ACADEMIC AFFAIRS DIVISION



FERRIS STATE UNIVERSITY

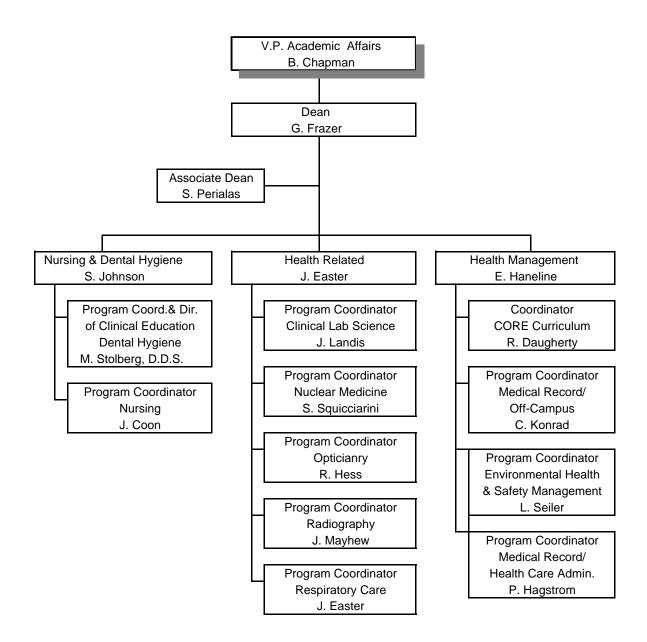
OFFICE OF ACADEMIC AFFAIRS



FERRIS STATE UNIVERSITY

ACADEMIC AFFAIRS DIVISION

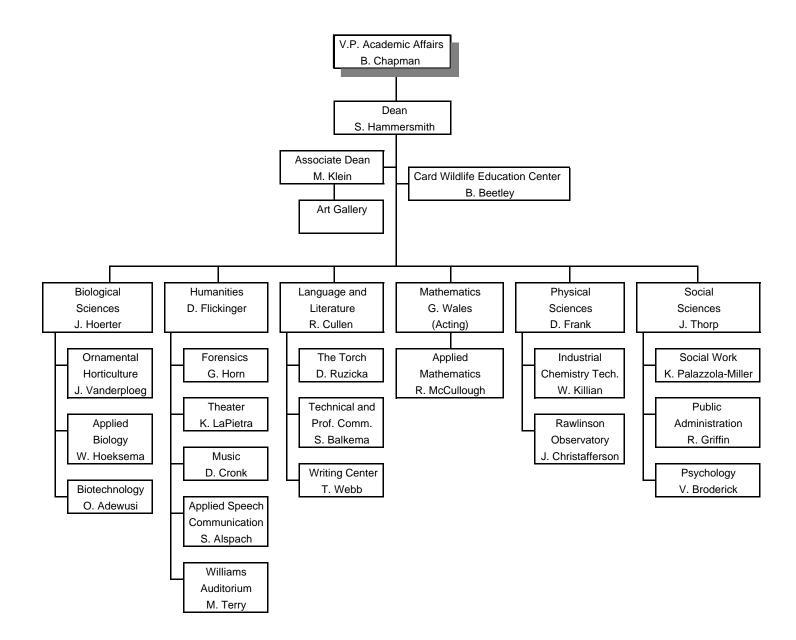
COLLEGE OF ALLIED HEALTH SCIENCES



FERRIS STATE UNIVERSITY

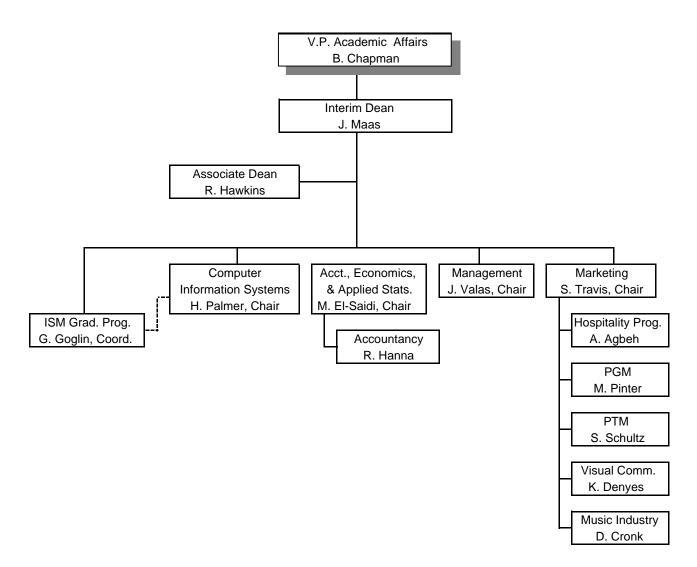
ACADEMIC AFFAIRS DIVISION

COLLEGE OF ARTS & SCIENCES



ACADEMIC AFFAIRS DIVISION

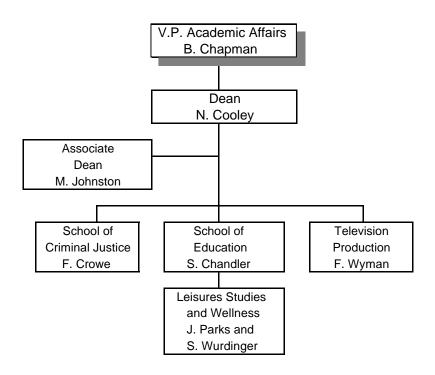
COLLEGE OF BUSINESS



FERRIS STATE UNIVERSITY

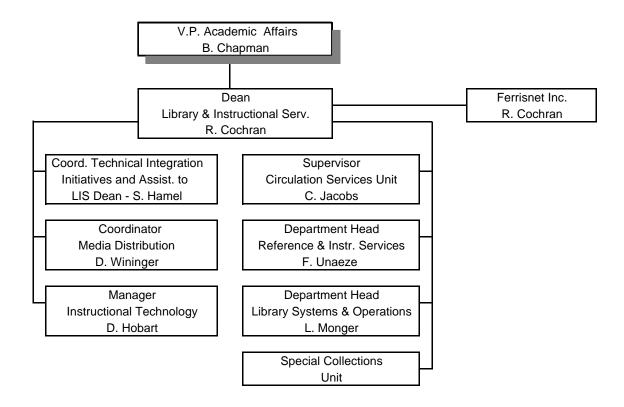
ACADEMIC AFFAIRS DIVISION

COLLEGE OF EDUCATION & HUMAN SERVICES



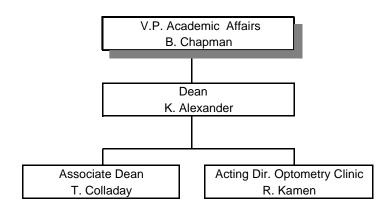
ACADEMIC AFFAIRS DIVISION

LIBRARY & INSTRUCTIONAL SERVICES



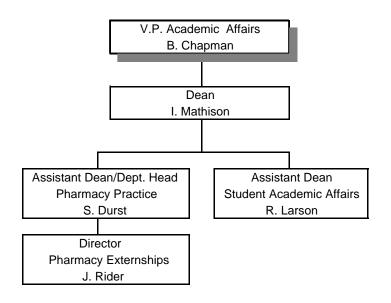
ACADEMIC AFFAIRS DIVISION

MICHIGAN COLLEGE OF OPTOMETRY AT F.S.U.



ACADEMIC AFFAIRS DIVISION

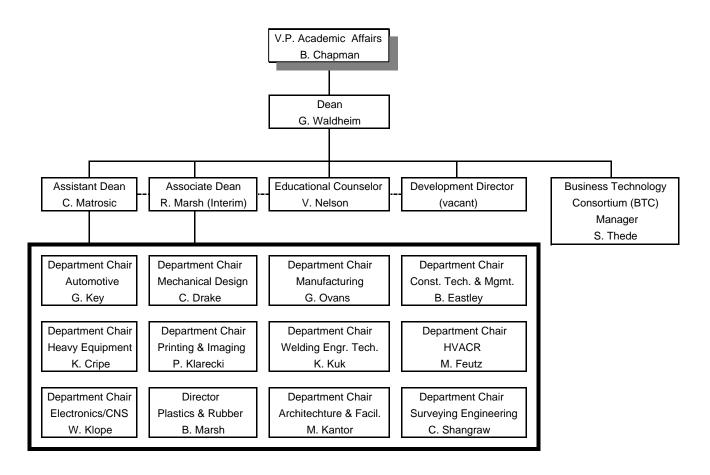
COLLEGE OF PHARMACY



FERRIS STATE UNIVERSITY

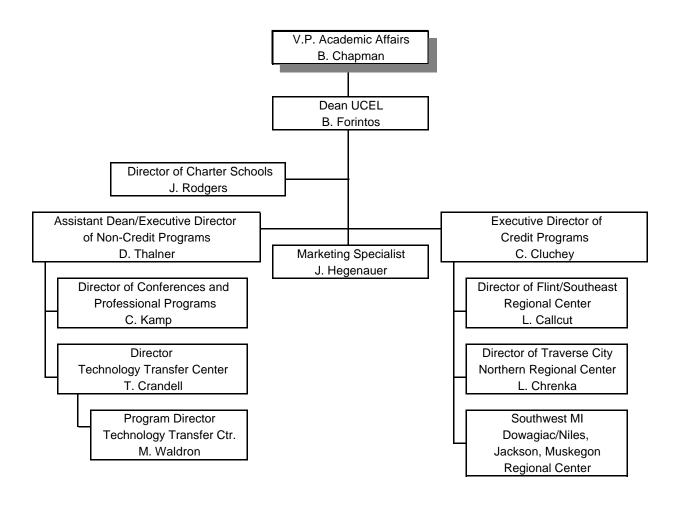
ACADEMIC AFFAIRS DIVISION

COLLEGE OF TECHNOLOGY



ACADEMIC AFFAIRS DIVISION

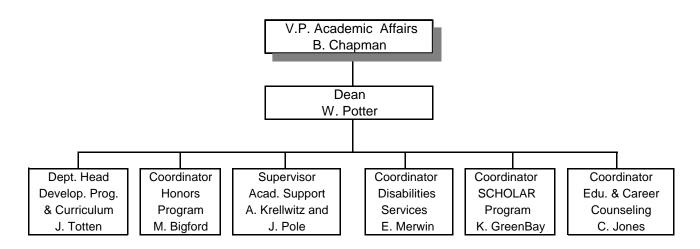
UNIVERSITY CENTER FOR EXTENDED LEARNING



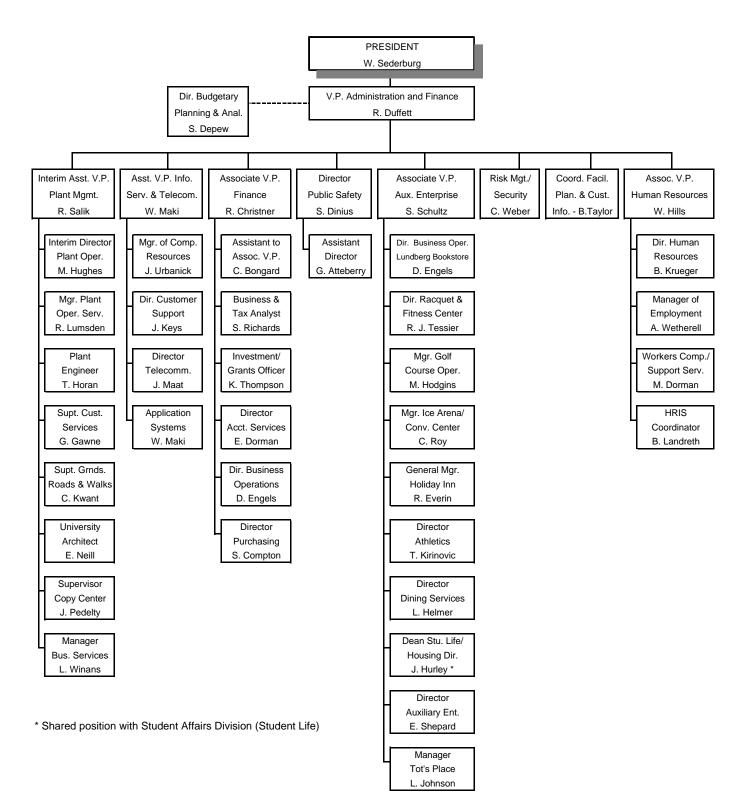
FERRIS STATE UNIVERSITY

ACADEMIC AFFAIRS DIVISION

UNIVERSITY COLLEGE

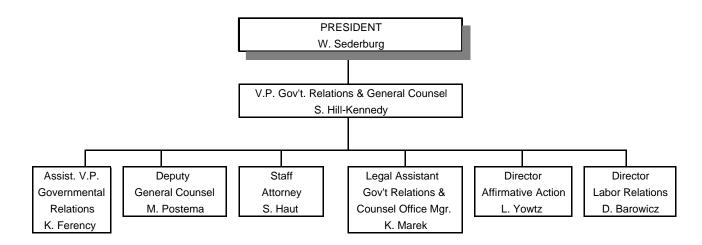


FERRIS STATE UNIVERSITY ADMINISTRATION AND FINANCE DIVISION



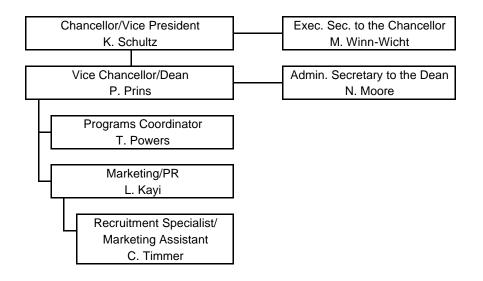
FERRIS STATE UNIVERSITY

EXTERNAL AFFAIRS DIVISION



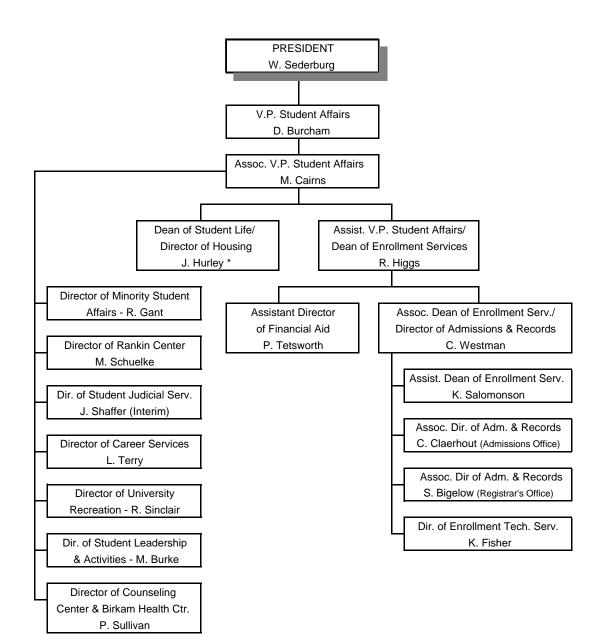
FERRIS STATE UNIVERSITY GRAND RAPIDS

COLLEGE OF PROFESSIONAL AND TECHNICAL STUDIES



FERRIS STATE UNIVERSITY

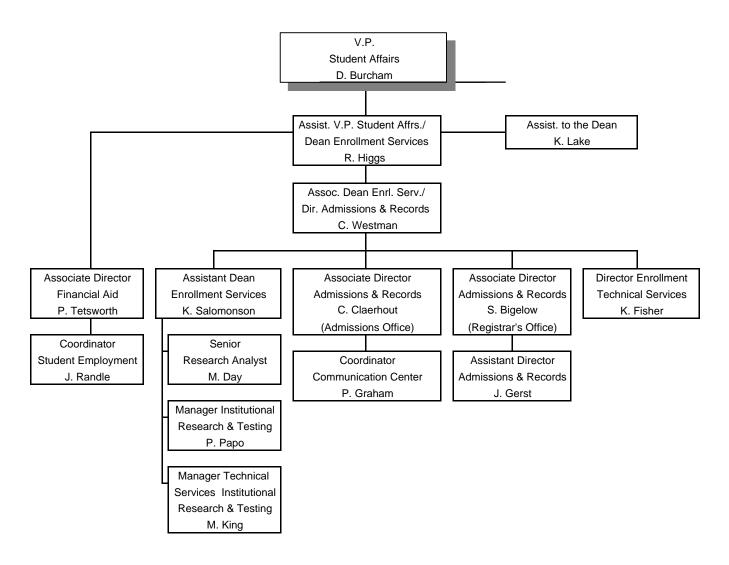
STUDENT AFFAIRS DIVISION



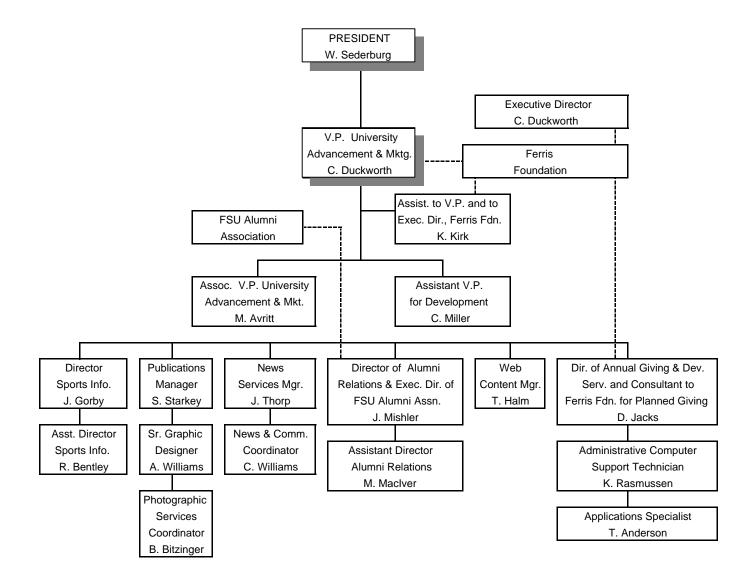
* Shared position with Administration & Finance Division (Housing)

STUDENT AFFAIRS DIVISION

ENROLLMENT SERVICES



FERRIS STATE UNIVERSITY UNIVERSITY ADVANCEMENT AND MARKETING DIVISION



Alumni

<u>ALUMNI</u>

ALUMNI BY COLLEGE

2000

	Active <u>Alumni</u>	Total <u>Alumni</u>
Allied Health Sciences	9,658	12,797
Arts & Sciences	7,662	15,564
Business	25,031	37,867
Education	7,669	9,860
Optometry	1,490	1,813
Pharmacy	4,931	7,634
Technology	19,125	26,022
Total	75,566	111,557

Total Alumni Donations - Fiscal Year 2000	\$13,333,121
---	--------------

Numbers may be duplicated if a degree was earned from more than one college.

Source: University Advancement and Marketing

PLACEMENT RATES

<u>Categories</u>	<u>1998-99</u>	<u>1997-98</u>	<u>1996-97</u>	<u>1995-96</u>
Placement rate includes graduates who are continuing their education or are employed.	98%	98%	97%	97%
Individuals in job market who found jobs.	97%	99%	98%	98%
Graduates in job market employed in their field.	92%	91%	88%	89%
Response rate of grads completing follow-up survey.	62.8%	51.5%	61%	52%
Associate Degree students continuing their education	66%	69%	68%	69%
In 1998-99 61.1% continued at Ferris In 1998-99 4.5% transferred to another institution				

Respondents who are working and continuing their education concurrently are reported in both of these categories. The placement rate includes individuals only once and does not include not seeking.

Source: Career Services

<u>ALUMNI</u>

Beginning Annual Full-Time Salaries for Associate Degree Graduates For The Year 1998-99

COLLEGE/CURRICULUM	NUMBER REPORTING	AVERAGE SALARY	MEDIAN SALARY RANGE	LOW	HIGH
ALLIED HEALTH SCIENCES					
Dental Hygiene	17	\$33,971	\$32,000 - 35,000	16,000	51,000
Health Information Tech	6	27,500	24,000 - 27,000	20,000	43,000
Medical Laboratory Tech	4	24,625	24,000 - 27,000	13,000	35,000
Nuclear Medicine Tech	6	35,583	33,500 - 41,500	13,000	51,000
Nursing, Tech	12	28,667	28,000 - 31,000	10,000	39,000
Opticianry	6	24,167	17,500 - 25,500	16,000	39,000
Radiography	12	22,458	24,000 - 27,000	10,000	35,000
	N/A	N/A	N/A	N/A	N/A
ARTS & SCIENCES	IN/A	IN/A	IN/A	N/A	IN/A
BUSINESS					
General Business	5	26,300	24,000 - 27,000	24,000	31,000
EDUCATION	N/A	N/A	N/A	N/A	N/A
TECHNOLOGY					
Architectural Tech	5	26,300	24,000 - 27,000	20,000	39,000
Automotive Service Tech	8	26,688	21,500 - 29,500	10,000	51,000
Building Construction Tech	4	25,625	25,500 - 29,500	13,000	35,000
Heavy Equipment Tech	7	31,214	32,000 - 35,000	20,000	39,000
HVACR Tech	10	26,250	25,500 - 29,500	10,000	47,000
Manufacturing Tooling Tech	5	35,900	36,000 - 39,000	24,000	43,000
Plastics Tech	5	35,400	40,000 - 43,000	10,000	47,000
Technical Drafting & Tool Design	9	27,000	24,000 - 27,000	10,000	51,000

Salary ranges not calculated for programs with less than four salaries reported.

Source: Career Services

Beginning Annual Full-Time Salaries for Doctorate, Master, and Bachelor Degree Graduates For the Year 1998-99

	NUMBER	AVERAGE	MEDIAN RANG		NGE
COLLEGE/CURRICULUM	REPORTING	SALARY	SALARY RANGE	LOW	HIGH
ALLIED HEALTH SCIENCES					
Bachelors					
Health Care Systems Admin	11	\$28,773	\$28,000 - 31,000	\$24,000	\$35,000
Indust & Environ Health Mgt	11	35,318	32,000 - 35,000	24,000	60,000
Medical Technology	8	27,625	29,500 - 33,500	13,000	35,000
Nuclear Medicine Tech	8	36,000	36,000 - 39,000	28,000	43,000
Nursing, Professional	35	37,886	36,000 - 39,000	13,000	60,000
ARTS & SCIENCES					
Bachelors	4	22 500	21 500 25 500	16.000	21.000
Applied Biology Social Work	4 12	23,500	21,500 - 25,500	16,000	31,000
	12	20,667	20,000 - 23,000	10,000	31,000
<u>BUSINESS</u> <u>Masters</u>					
Information Systems Mgt	17	41,500	40,000 - 43,000	24,000	60,000
Bachelors	17	41,500	40,000 - 43,000	24,000	00,000
Accountancy	15	28,700	28,000 - 31,000	20,000	35,000
Business Administration	24	31,729	28,000 - 31,000	10,000	60,000
Computer Info Systems	17	34,206	32,000 - 35,000	16,000	51,000
Marketing	10	28,700	25,500 - 29,500	16,000	60,000
Marketing/Pro Golf Mgt	12	27,167	25,500 - 29,500	16,000	39,000
Marketing/Sales	7	31,786	28,000 - 31,000	20,000	47,000
EDUCATION					
<u>Masters</u>					
Career & Technical Education	12	39,208	37,500 - 45,500	13,000	60,000
<u>Bachelors</u>					
Criminal Justice	31	30,839	28,000 - 31,000	10,000	60,000
English Education	4	26,500	24,000 - 27,000	20,000	35,000
Mathematics Education	5	33,500	32,000 - 35,000	28,000	43,000
Recreation Leadership & Mgt	6	22,167	20,000 - 23,000	16,000	31,000
<u>OPTOMETRY</u>					
<u>Doctorate</u>					
O.D.	16	52,750	55,000 - 100,000	24,000	100,000
PHARMACY					
Bachelors					
Pharmacy	56	53,214	55,000 - 86,000	16,000	86,000
TECHNOLOGY					
<u>Bachelors</u>					
Auto & Heavy Equip Mgt	17	38,206	36,000 - 39,000	16,000	60,000
Construction Mgt	11	37,136	36,000 - 39,000	32,000	43,000
Elec/Electronics Engr	11	39,318	40,000 - 43,000	16,000	47,000
Facilities Management	5	31,900	28,000 - 31,000	28,000	39,000
Heavy Equipment Service Eng	9	33,500	32,000 - 35,000	28,000	43,000
HVACR Engr Tech	20	39,500	40,000 - 43,000	28,000	43,000
Manufacturing Engineering	13	38,423	36,000 - 39,000	32,000	51,000
Plastics Engr Tech	27	42,093	40,000 - 43,000	28,000	60,000 25,000
Printing Management Broduct Design Engr Tech	12	29,500	28,000 - 31,000	24,000	35,000
Product Design Engr Tech	13 17	34,731 37,735	32,000 - 35,000 36,000 - 39,000	16,000	47,000
Surveying Engineering Welding Engineering Tech	17	37,735 44,500	44,000 - 39,000 44,000 - 47,000	24,000 32,000	55,000 51,000
	10	- ,500	++,000 - 47,000	52,000	51,000

Salary ranges not calculated for programs with less than four salaries reported.

Source: Career Services

<u>ALUMNI</u>

RECIPIENTS OF ALUMNI AWARDS

Since 1956, Commencement week activities have included the presentation by the Ferris S University Alumni Association of Distinguished Alumni Awards recognizing exceptional care success and noteworthy fidelity and devotion to the University. Recipients are:

1956 Frederick L. Caldena Ralph Pino Nate S. Shapero	1964 Bess Rose Fishm Lewie H. Hull J. Arthur Pino		1982 Howard L. Dell Jack M. Newcomb Rena D. Westra	1991 Darroll Z. Howard Jane Reagan Jone Kenneth E. McCou
1957 Walter R. Braund Jean DeBoer Edward M. Sharpe	1965 Leo F. Duggan C. Gordon Phillips George C. Quinne		1983 Douglas W. Call Darnell E. Cole Margaret Ethel Der Elton "Ott" Gingrich	1992 Paul E. Boyer Richard E. Hurst Carolyn C. Kilpatri James Middaugh
 1958 C. V. Burnett John H. Butts Kay M. Hardy Maurice C. LaClaire Charles W. Martin Fred B. Post W. C. Laggart Robert H. Wisner 1959 Howard C. Grimes James I. Jones Willard J. Nash Arthur R. Sherk 1960 Manley M. Ellis Thomas F. Heatley Thaddeus B. Laylor 1961 C. V. Buttleman Merta L. Reed Gideon E. Smith 1962 Walter Armbruster Joseph C. Hirschfield Hattle Smith Lear Bartt 1963 Clare F. Jarecki Charles S. Neithercut John W. Lenny 	Ethel Taylor Pierc John Stahlin 1971 Stanley J. Byingto Gerald McKessy Raymond Sines	1975 Rex O. Gratt Fred Schnarr Chester I. Williams d 1976 S. John Byington Gerald L. DeHaan Clare G. Johnson H. James Kenaud 'son 1977 James R. Hess Horence I. Holden Robert J. Norswort 1978 Ruth Gibson Butler Leonard W. Gopp Robert C. Redman e 1979 Peggy A. Frazier Ihomas P. Scholle Lea A. Westberg 1980 E. Elaine Davies Kuno Hammerberg John F. Mangrum	1984 Richard C. Andress Edmund D. Farhat Kenneth J. Hicks 1985 Jean D. Deupree Arnold L. Johnson Bruce N. Parsons 1986 Richard L. Antonin Bertil G. Carlson Kenneth L. Cook IJack D. Lewis 1987 Maurice Q. Bectel Roger W. Anderso H. Kearney Walter 1988 Marjorie L. Fleming George H. Ryan, S Gordon E. Kamstra Charles E. Lippert 1989 Albert J. Coudron Kenneth W. Kirk George J. Menouted Jerry R. Tubbs 1990 Philip E. Hottman Dennis B. Lerner Roger G. Stoll	1993 Eugene A. DeFou Douglas P. Johnsc Barbara L. Ottinge Louis M. Sesti 1994 Joseph C. Barney, Vernita Burrows K. I homas Cook Kenneth Hoexum Robert N. Tenney 1995 William Adrian Jack Bates John Bradac Lawrence Martech Ronald Snead S 1996 David V. Dellar 1997 John Wheeler 1998 Steve Harvey 1999 Steve Harvey 1999 Jerry Woodcock 2000 Daniel F. Niccolai
			Clinton L. Swineha	rt

The Pacesetter Award recognizes alumni who have been in the job field up to 13 years with exceptional success. Recipients are:

1998	1999	2000
Debra Schults	Brenda Bartz	Frank (Luke) Wyckott
Jacquelyn Keehne-Miro Lisa Dexter		

Source: University Advancement and Marketing

Budget

BUDGET

BUDGETARY PLANNING AND ANALYSIS SUMMARY OF 2000-01 TUITION/FEES AND ROOM/BOARD MICHIGAN PUBLIC UNIVERSITIES

	FY-00 <u>TUITION</u>	TUITION <u>RANK</u>	FY-00 <u>RM/BRD</u>	ROOM/ BOARD <u>RANK</u>	FY-00 TOTAL <u>COST</u>	TOTAL COST <u>RANK</u>
University of Michig	6,926	1	5,780	1	#####	1
Michigan State	5,472	2	4,472	12	9,944	2
Michigan Tech	4,773	3	4,917	9	9,690	3
Ferris State	4,284	8	5,258	2	9,542	4
Grand Valley	4,351	5	5,030	6	9,381	5
Western Michigan	4,305	6	5,073	4	9,378	6
Oakland	4,279	9	4,833	10	9,112	7
Lake Superior	4,014	10	5,078	3	9,092	8
Northern Michigan	4,004	11	4,976	8	8,980	9
Eastern Michigan	3,887	13	5,031	5	8,918	10
Saginaw Valley	3,651	15	5,015	7	8,666	11
Central Michigan	3,775	14	4,828	11	8,603	12
Wayne State	4,291	7				
UM - Flint	3,946	12				
UM - Dearborn	4,492	4				
UNWEIGHTED AVERA	4,430		5,024		9,501	

Source: Presidents Council, State Universities of Michigan November 27, 2000

FERRIS STATE UNIVERSITY FY 1999-00 GENERAL FUND OPERATING BUDGET

(AMOUNTS IN THOUSANDS)

REVENUES	FY 2000-01 OPERATING BUDGET
STATE APPROPRIATIONS TUITION/FEES INVESTMENT INCOME OTHER INCOME	\$54,716 46,736 1,200 <u>1,312</u>
TOTAL REVENUES	\$103,964
EXPENDITURES	
SALARY/WAGE/BENEFIT	\$76,651
SUPPLY/EXPENSE/TRANSFER	18,809
DEFERRED MAINTENANCE UTILITIES	700 2,547
STUDENT ASSISTANCE	4,104
EQUIPMENT	1,025
TOTAL EXPENDITURES	\$103,836
REVENUE/EXPENDITURE NET	128

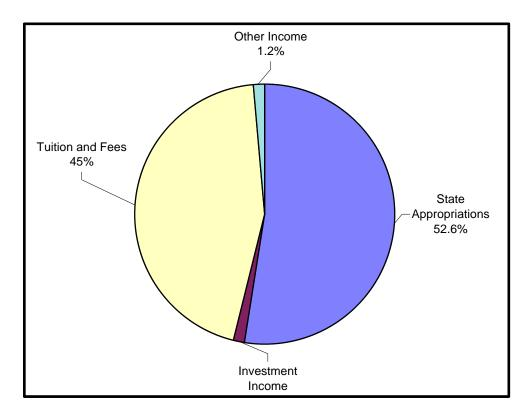
Source: Budget Office, General Fund Operating Budget FY 00/01

FERRIS STATE UNIVERSITY REVENUE SUMMARY (AMOUNTS IN THOUSANDS)

	AMOUNT	PERCENT
STATE APPROPRIATIONS	\$54,716	52.6%
INVESTMENT INCOME	1,200	1.2%
TUITION AND FEES	46,736	45.0%
OTHER INCOME	1,312	1.2%

TOTAL

\$103,964



Source: Budget Office, General Fund Operating Budget FY00/01

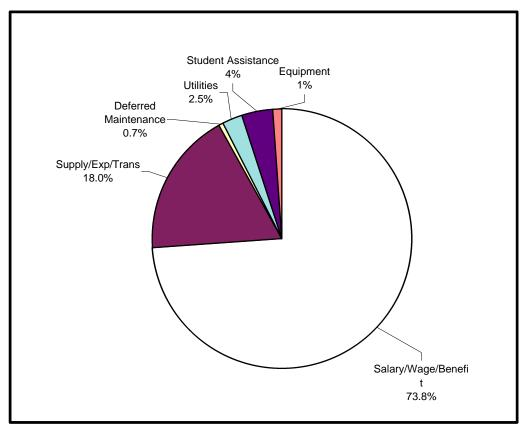
BUDGET

FERRIS STATE UNIVERSITY EXPENDITURE SUMMARY (AMOUNTS IN THOUSANDS)

AMOUNT PERCENT SALARY/WAGE/BENEFIT \$76,651 73.8% 18,809 SUPPLY/EXPENSE/TRANSFER 18.0% 0.7% DEFERRED MAINTENANCE 700 UTILITIES 2,547 2.5% STUDENT ASSISTANCE 4,104 4.0% EQUIPMENT 1,025 1.0%

TOTAL

\$103,836



Source: Budget Office, General Fund Operating Budget FY-00/01

Facilities

FACILITIES

SUMMARY OF ALL CAMPUS FACILITIES OWNED OR RENTED BY FERRIS STATE UNIVERSITY

			CONSTRUCTED
BUILDING	SQUARE FEET	CUBIC FEET	OR IMPROVED
GENERAL FUNDED FACILITIES			
ALUMNI BUILDING	34,600	510,000	1929
ARTS & SCIENCE COMMONS	79,259	1,054,984	1996-99
AUTOMOTIVE CENTER	77,000	1,235,400	1956-88
BISHOP HALL	50,900	480,600	1968-87
BUSINESS BUILDING	90,600	700,000	1970
CARILLON TOWER	100	4,900	1968
CONSTRUCTION TECHNOLOGY	23,400	500,000	1962
CREATIVE ARTS	7,200	93,900	1965
DEPT OF PUBLIC SAFETY	5,568	44,344	1959-83-99
ELASTOMER/PLASTICS CENTER	43,392	510,555	1987-99
EWIGLEBEN SPORTS COMPLEX	76,600	1,280,806	1974-82-99
FLITE LIBRARY	173,484	2,081,800	2001
GENERAL SERVICES BLDG	27,143	490,330	1984-88
GROUNDS FACILITIES	9,032	98,856	1979
HEALTH CENTER (50%)	9,200	91,250	1959-67
HEAVY EQUIPMENT TECH	52,000	1,188,000	1987
INSTR RESOURCE CENTER	54,700	630,000	1969
JOHNSON HALL	33,600	328,600	1959
LIBRARY	57,000	723,900	1967
MCKESSY BARN	2,000	36,000	1989
MCKESSY HOUSE	2,800	23,000	1989-97
MUSIC CENTER	10,000	137,900	1962
PENNOCK HALL	50,900	480,600	1968-77
PHARMACY BUILDING	62,200	1,214,300	1972
POWER PLANT	19,900	421,900	1955-88
PRAKKEN BUILDING	42,100	503,900	1952
SCIENCE BUILDING	107,300	1,680,000	1955-67-97-99
STARR BUILDING	86,400	1,607,200	1962-96
STUDENT RECREATION CENTER *	116,051	2,397,416	1962-99
SWAN BUILDING	131,600	1,685,400	1966-88
TOP TAGGART EAST	400	3,000	1965
TOP TAGGART WEST	800	6,000	1970
VFS ALLIED HEALTH BLDG	67,400	1,493,800	1979
WEST BUILDING	23,700	292,500	1952-85
WEST COMMONS	19,800	269,300	1968
TOTAL GENERAL FUNDED	1,648,129	24,300,441	

Note: *At this update it is yet to be decided where to report the data for this facility Source: University Architect

FACILITIES

SUMMARY OF ALL CAMPUS FACILITIES OWNED OR RENTED BY FERRIS STATE UNIVERSITY

BUILDING	SQUARE FEET	CUBIC FEET	CONSTRUCTED OR IMPROVED
NON-GENERAL FUNDED FACILITIES			
BOND HALL BROPHY HALL CARLISLE HALL CLARK HALL CONFERENCE CENTER COPY CENTER COUNTY STORAGE (RENTED) CRAMER HALL EAST CAMPUS APARTMENTS HALLISY HALL HEALTH CENTER (50%) HELEN FERRIS HALL HENDERSON HALL HOLIDAY INN HOTEL ICE ARENA KATKE GOLF CART STORAGE KATKE GOLF CLUB HOUSE KATKE GOLF CART STORAGE KNOLLCREST COMMONS MASSELINK COMPLEX MCNERNEY HALL MERRILL HALL PICKELL HALL PUTERBAUGH HALL RACQUET BALL FACILITY RANKIN CENTER SOUTH CAMPUS APARTMENTS SOUTH COMMONS SOUTHWEST COMMONS	90,500 47,000 47,200 41,500 25,238 4,064 20,000 91,700 72,600 44,700 9,200 44,300 72,789 69,460 2,800 21,998 3,200 11,094 104,700 47,000 51,700 47,382 50,400 46,400 38,800 109,100 53,200 32,460 19,500 32,000 32,460 19,5000 32,000 32,460 19,5000 32,000 32,460 19,5000 32,000 32,460 19,5000 32,000 32,000 32,460 19,5000 32,000 32,000 32,460 32,000 32,460 32,000 32,000 32,460 32,000 32,460 32,000 3	820,400 482,750 423,000 360,900 380,000 39,872 240,000 824,700 636,200 406,000 91,250 383,000 405,500 582,000 980,570 27,600 63,312 44,800 292,860 942,300 482,750 515,050 444,245 468,600 436,400 994,000 1,385,900 466,400 400,217 253,600	$\begin{array}{c} 1966\\ 1962\\ 1957\\ 1960\\ 1990\\ 1969\\ 1989\\ 1969\\ 1955\\ 1958\\ 1959-67\\ 1956\\ 1965\\ 1990\\ 1974-99\\ 1984\\ 2000\\ 1974-99\\ 1984\\ 2000\\ 1974-99\\ 1984\\ 2000\\ 1974-99\\ 1984\\ 2000\\ 1974-99\\ 1984\\ 2000\\ 1974-99\\ 1985\\ 1965\\ 1980-87\\ 1965\\ 1980-87\\ 1958-87\\ 1958\\ 1963-64-94\\ 1965-86\\ 1980-87\\ 1958-86\\ 1965-86\\ 19$
SOUTHWEST POWER PLANT TAGGART HALL TECHNOLOGY TRANSFER CENTER TRAVIS HALL VANDERCOOK HALL WARD HALL WEST CAMPUS APARTMENTS WEST CAMPUS COMMUNITY BLDG	2,200 47,800 16,836 51,700 41,500 41,320 242,870 5,785	$\begin{array}{r} 33,200\\ 450,600\\ 192,612\\ 515,050\\ 386,350\\ 407,260\\ 5,100,270\\ 52,000\end{array}$	1964 1964 1985-87 1961 1957-98 1963 1995 1996
TOTAL NON-GENERAL FUNDED	1,814,896	21,411,518	
GRAND TOTAL	3,463,025	45,711,959	

Source: University Architect